



FINAL REPORT

# National Beneficiary Survey-General Waves Round 5: Public Use File Codebook

# November 21, 2017

**Charles Bush** 

Ryan Callahan

Jason Markesich

### Submitted to:

Social Security Administration

Office of Research, Demonstrations, and Employment Support

500 E. St., SW, 9th Floor Washington, DC 20254 Project Officer: Mark Trapani Contract Number: 0600-12-60094

### Submitted by:

Mathematica Policy Research 1100 1st Street, NE, 12th Floor Washington, DC 20002-4221 Telephone: (202) 484-9220 Facsimile: (202) 863-1763

Project Director: Jason Markesich Reference Number: 40160.125

### **ERRATA**

# (Updated July 15, 2020)

Due to data errors that were discovered after we released the NBS Round 5 (2015) data, we have made several corrections to these data. The R5\_N\_MTHSRECENT\_PUB variable (number of months since most recent spell of Supplemental Security Income (SSI) or Social Security Disability Insurance (SSDI) eligibility as of the date of interview) provided in the original Round 5 National Beneficiary Survey (NBS) data file was calculated incorrectly. The original values reflected the number of months from an earlier eligibility spell for some beneficiaries, resulting in an incorrect value for approximately 15 percent of the sample. The error was corrected in this version of the file.


The corrected data file also excludes two variables that were provided in the original data files:

- R5\_N\_STW\_ATINT (SSI and SSDI benefits were suspended or terminated because of earnings at interview)
- R5\_N\_STW\_EVER (SSI and SSDI benefits had ever been suspended or terminated because of earnings)

These variables originated from the Social Security Administration (SSA) 2015 Disability Analysis File (DAF). Subsequent to developing the 2015 NBS public use file, SSA found an error in the methodology used to develop these variables. This error resulted in missing measures of earnings and benefits for some SSI beneficiaries due to flawed processing code in the DAF that overwrote valid earnings values with zeros. This occurred in some circumstances when there was overlapping information between sequential records in the Supplemental Security Record source file. More information on this issue is available in Volume 7 of the DAF documentation available at <a href="https://www.ssa.gov/disabilityresearch/daf.html">https://www.ssa.gov/disabilityresearch/daf.html</a>. The errors were corrected in the 2017 DAF, but were not corrected in the 2015 DAF, which was used to create 2015 NBS variables originating from SSA administrative data. To maintain the 2015 DAF as the single source for the NBS 2015 administrative data, we elected to exclude the erroneous variables from this version of the Round 5 NBS rather than recreate them using the 2017 DAF.

# **CONTENTS**

| v       | A DOCUMENTATION REPORTS                     | NBS DATA   |
|---------|---|------------|
| intro.1 | ODEBOOK OVERVIEW                            | I. CO      |
| intro.1 | Overview of the National Beneficiary Survey | A.         |
| intro.1 | Purpose of the Survey                       |            |
| intro.1 | 2. Data Collection overview                 |            |
| intro.2 | NBS–General Waves Sample Design Overview    | B.         |
| intro.3 | . The NBS-General Waves questionnaire       | C.         |
| intro.5 | . NBS-General Waves Round 5 Public Use File | D.         |
| intro.6 | . File Content and Technical Specifications | E.         |
| intro.7 | Codebook Documentation                      | F.         |
| intro.8 | NCES  | REFEREN    |
| 1       | S PUBLIC ACCESS FILE CODEROOK (ROUND 5)     | 2015 NRS I |



### **NBS DATA DOCUMENTATION REPORTS**

The following publicly available reports are available from the Social Security Administration (SSA) website (<a href="https://www.ssa.gov/disabilityresearch/nbs.html">https://www.ssa.gov/disabilityresearch/nbs.html</a>):

- User's Guide for Restricted- and Public-Use Data Files (Wright et al. 2017). This report provides users with information about the restricted- and public-use data files, including construction of the files; weight specification and variance estimation; masking procedures employed in the creation of the Public-Use File; and a detailed overview of the questionnaire design, sampling, and NBS—General Waves data collection. The report provides information covered in the Editing, Coding, Imputation and Weighting report and the Cleaning and Identification of Data Problems Report (discussed below), including procedures for data editing, coding of open-ended responses, and variable construction, and a description of the imputation and weighting procedures and development of standard errors for the survey. In addition, this report contains an appendix addressing total survey error (TSE) and the NBS.
- NBS-General Waves Public-Use File Codebook (current report). This codebook provides extensive documentation for each variable in the file, including variable name, label, position, variable type and format, question universe, question text, number of cases eligible to receive each item, constructed variable specifications, and user notes for variables on the public-use file. The codebook also includes frequency distributions and means as appropriate.
- NBS-General Waves Questionnaire (Barrett et al. 2016). This document contains all items on Round 5 of the NBS-General Waves and includes documentation of skip patterns, question universe specifications, text fills, interviewer directives, and consistency and range checks.
- Editing, Coding, Imputation, and Weighting Report (Grau et al. 2017). This report summarizes the editing, coding, imputation, and weighting procedures as well as the development of standard errors for Round 5 of the NBS—General Waves. It includes an overview of the variable naming, coding, and construction conventions used in the data files and accompanying codebooks; describes how the sampling weights were computed to the final post-stratified analysis weights for the representative beneficiary sample; outlines the procedures used to impute missing responses; and discusses procedures that should be used to estimate sampling variances for the NBS—General Waves.
- Cleaning and Identification of Data Problems Report (Skidmore et al. 2017). This report describes the data processing procedures performed for Round 5 of the NBS—General Waves. It outlines the data coding and cleaning procedures and describes data problems, their origins, and the corrections implemented to create the final data file. The report describes data issues by sections of the interview and concludes with a summary of types of problems encountered and general recommendations.
- **NBS-General Waves Nonresponse Bias Analysis** (Grau et al. 2017). The purpose of this report is to determine if the nonresponse adjustments applied to the sampling weights of

Round 5 of the NBS–General Waves appropriately accounted for differences between respondents and nonrespondents, or if the potential for nonresponse bias still existed.

The following restricted use reports are available from SSA through a formal agreement:

• NBS-General Waves Restricted-Access Codebook (Bush et al. 2017). This codebook provides extensive documentation for each variable in the file, including variable name, label, position, variable type and format, question universe, question text, number of cases eligible to receive each item, constructed variable specifications, and user notes for variables on the restricted-access file. The codebook also includes frequency distributions and means as appropriate.

### I. CODEBOOK OVERVIEW

# A. Overview of the National Beneficiary Survey

### 1. Purpose of the Survey

As part of an evaluation of the National Beneficiary Survey–General Waves (NBS–General Waves) project, Mathematica Policy Research conducted the first of three rounds of data collection in 2015, with two additional rounds to be administered in 2017 and 2019. Sponsored by the Social Security Administration's (SSA) Office of Retirement and Disability Policy, the survey collected data from a national sample of SSA disability beneficiaries. Mathematica collected the data by using computer-assisted telephone interviewing (CATI). We used computer-assisted personal interviewing (CAPI) for follow-ups of CATI nonrespondents and for those who preferred or needed an in-person interview to accommodate their disabilities.

The prior rounds of the NBS—conducted by SSA in 2004, 2005, 2006, and 2010¹—took an important first step toward understanding the work interest and experiences of Supplemental Security Income (SSI) recipients and Social Security Disability Insurance (SSDI) beneficiaries. These surveys helped glean information about beneficiaries' impairments; health; living arrangements; family structure; occupation before disability; and use of non-SSA programs (for example, the Supplemental Nutrition Assistance Program, or SNAP). The prior NBS rounds also evaluated the Ticket to Work and Self-Sufficiency (TTW) program. The NBS—General Waves no longer includes a focus on TTW. Instead, the survey seeks to uncover important information about the factors that promote beneficiary self-sufficiency and, conversely, the factors that impede beneficiary efforts to maintain employment.

### 2. Data Collection overview

We executed the NBS-General Waves as a dual-mode survey. Mathematica made all initial attempts to interview beneficiaries using CATI. If a sample member could not participate in the survey because of an intellectual disability, even with help from a friend or family member, Mathematica sought a proxy respondent. If no proxy was available and an in-person interview was not possible, we classified the final status of the case as a nonresponse.

If Mathematica could not locate and contact a sample member by telephone, we deployed a field locator to make contact in person. Once located, the field locator attempted to facilitate an interview with the sample member via CATI, using a staff cell phone to call into the data collection center (or the sample member's own phone, if preferred). If a sample member could not complete the interview by telephone in this manner due to his or her disability, or requested an in-person interview, trained field staff conducted the interview in person using CAPI. In many cases, CAPI interviewers administered the survey to newly located sample members out of convenience rather than necessity. To reduce measurement error, the survey instrument was

<sup>&</sup>lt;sup>1</sup> In this report, we refer to the NBS rounds conducted in 2004, 2005, 2006, 2010, and 2015 as Round 1, Round 2, Round 3, Round 4, and Round 5, respectively. We refer to the planned 2017 and 2019 rounds as Round 6 and Round 7, respectively.

<sup>&</sup>lt;sup>2</sup> Only 18 sample members requested an in-person interview (about .5 percent of total cases worked in the field) and we sent only five cases to the field due to a hearing/speech impairment, cognitive impairment or physical impairment.

identical in each mode. To promote response among Hispanic populations, we translated the questionnaire into Spanish. For languages other than English or Spanish, interpreters, if available in the sample person's home, conducted the interviews. We made a number of additional accommodations for those with hearing or speech impairments, including using a telecommunications relay service (TRS) and amplifiers.

We began CATI data collection in February 2015.<sup>3</sup> In June 2015, Mathematica began inperson locating and interviewing and CAPI which continued concurrent with CATI interviewing through October 2015. The NBS–General Waves Round 5 sample comprised 7,682 cases. In total, Mathematica completed 4,062 cases (including 40 partially completed interviews).<sup>4</sup> We deemed an additional 297 beneficiaries as ineligible for the survey. <sup>5</sup> Mathematica completed 3,649 interviews by CATI and 413 by CAPI.<sup>6</sup> We completed proxy interviews for 771 sample members (19 percent of all completed interviews). In 136 cases, the sample member was unable to participate, and a proxy could not be identified. Additionally, we completed 104 interviews (2.6 percent of the total completed interviews) in Spanish. The weighted response rate for the representative beneficiary sample was 62.6 percent. More information about sample selection and sampling weights is available in Grau et al. (2017).

### **B. NBS-General Waves Sample Design Overview**

In Round 5 of the NBS—General Waves, we conducted the first cross-sectional survey for the Representative Beneficiary Sample (RBS). The design of the RBS was nearly identical to that used in prior rounds, except for the stratification of the primary sampling units (PSUs). As in the prior NBS, SSI and SSDI beneficiaries between the ages of 18 and full retirement age (FRA) comprised the RBS target population. It included beneficiaries, from all 50 states and the District of Columbia, who were in active pay status as of June 2014. The beneficiary target population included approximately 13.8 million persons; approximately 2.2 million beneficiaries were in the sampled PSUs and secondary sampling units (SSUs).8

<sup>&</sup>lt;sup>3</sup> We began interviewing approximately eight months after the sample was selected.

<sup>&</sup>lt;sup>4</sup> We considered partial interviews completed if responses were provided through Section G of the interview.

<sup>&</sup>lt;sup>5</sup> We marked as ineligible any beneficiaries who died between the sample selection and the start of data collection, based on information obtained from informants, SSA, or LexisNexis\Accurint prior to the start of data collection. Any beneficiaries we found to be incarcerated or no longer living in the continental United States or who reported that they had not received benefits in the past five years at the time of the interview were marked as ineligible during the data collection period. Approximately 4 percent of sample members were ineligible for the survey in Round 1, compared to 6 percent in the prior round of the NBS.

<sup>&</sup>lt;sup>6</sup> Of the 3,649 cases completed by CATI, field locators facilitated 807 cases at sample persons' homes.

<sup>&</sup>lt;sup>7</sup> The round 4 sample design included two samples, one for all beneficiaries (the RBS) and one for the ticket participants (the Ticket Participant sample). To accommodate the rollout of the TTW program, the primary sampling units (PSUs) were sampled within strata defined by the three phases of the rollout. The sample design for this round only includes one sample, that of all beneficiaries. The PSUs were not drawn within strata, except those defined by the two certainty PSUs.

<sup>&</sup>lt;sup>8</sup> The target population excludes beneficiaries living in Puerto Rico or other outlying territories. The count of beneficiaries living in the sampled PSUs and SSUs excludes those in the certainty PSUs that were not in selected SSUs.

As in prior rounds, we stratified the beneficiaries for the RBS by four age-based strata within the PSUs: (1) 18- to 29-year-olds, (2) 30- to 39-year-olds, (3) 40- to 49-year-olds, and (4) 50-year-olds and older. We oversampled the beneficiaries in the first cohorts (18- to 49-year-olds) to ensure there were a sufficient number of persons seeking work. The target number of completed interviews for Round 5 was 1,111 beneficiaries in each of the three younger age groups. For those 50 years and older, the target number of completed interviews was 667 beneficiaries. We summarize the actual sample sizes and number of completed interviews for both samples under the revised design in Table I.1.

For Round 5 of the NBS—General Waves we used a multistage sampling design. Because the geographical distribution of beneficiaries changed little between 2003 and 2011, we used the same 1,330 PSUs—which consist of one or more counties—that were created for the prior NBS. We conducted a new sample selection of PSUs from the set of 1,330, using a composite measure of size calculated from the most recent counts of beneficiaries in the four age strata. We selected a stratified national sample of 79 PSUs, with probability proportional to size.

Table I.1. NBS-General waves Round 5 actual sample sizes, target completes, and completes

| Sampling Strata                   | Sample<br>Size | Target Completed<br>Interviews | Actual Completed<br>Interviews |
|-----------------------------------|----------------|--------------------------------|--------------------------------|
| Representative beneficiary sample | 7,682          | 4,000                          | 4,062                          |
| 18- to 29-year-olds               | 2,268          | 1,111                          | 1,149                          |
| 30- to 39-year-olds               | 2,126          | 1,111                          | 1,097                          |
| 40- to 49-year-olds               | 2,076          | 1,111                          | 1,104                          |
| 50-year-olds or older             | 1,212          | 667                            | 712                            |

Source: NBS-General Waves Round 5.

### C. The NBS-General Waves questionnaire

The NBS collects data on a wide range of topics—including, employment, disability, experience with SSA programs, employment services used in the past year, health and functional status, health insurance, income and other assistance, and sociodemographic information. Under a separate contract, Westat developed and initially pre-tested the survey items. Mathematica subsequently made revisions to the survey items to prepare the instrument for CATI/CAPI programming and made minor wording changes in response to pre-testing results. Minor revisions were made in Round 5 of the NBS—General Waves to accommodate changes in reference periods and changes in federal programs. In addition, questions specific to TTW were deleted (Sections F and H). The survey instrument is available from SSA (https://www.ssa.gov/disabilityresearch/nbs.html).

We divided the questionnaire into 11 sections, labeled A through M.<sup>9</sup>

<sup>9</sup> Sections F and H were deleted from the Round 5 of the NBS–General Waves survey, as they were focused on the TTW program.

- **Section A Screener.** In this section, the interviewer confirms that correct sample person has been contacted and verifies that the sample person is still eligible for the survey. The interviewer also administers a cognitive assessment in this section to ensure that respondents are capable of completing the interview. Because they are used for survey administration purposes only, items from section A are not included on the Public Use File.
- **Section B Disability and Current Work Status.** In this section, we collect information on the beneficiary's limiting physical or mental conditions and current employment status. If a beneficiary is not currently employed, we explore the reasons for not working. We also ask questions to determine the job characteristics that are important to beneficiaries and collect information about work-related goals and expectations.
- **Section C Current Employment.** In this section, we collect detailed information about the beneficiary's current job. Respondents address the type of work performed, type of employer, hours worked, benefits offered, and wages earned. We also ask about work-related accommodations—those received as well as those needed but not received. We solicit information about job satisfaction in other questions.
- **Section D Jobs/Other Jobs During 2014.** In this section, we collect information about employment during the 2014 calendar year, including type of employer; hours worked; wages earned; and the reasons for leaving employment, if applicable. In other questions, we ask whether beneficiaries worked or earned less than they could have (and, if so, why) and collect information about their experiences with adjustments to social security benefits due to work.
- **Section E Awareness of SSA Work Incentive Programs**. In this section, we ask questions to assess whether the beneficiary is aware of or is participating in SSA work incentive programs and services.
- **Section G Employment-Related Services and Supports Used in 2014.** In this section, we ask beneficiaries about their use of employment-related services in calendar year 2014, including types of services received, types of providers used, length of service receipt, payment for the services, and reasons for and satisfaction with services. We also ask about sources of information about services and the nature of any services needed but not received.
- **Section I Health and Functional Status.** In this section, we ask about the beneficiary's health status and daily functioning, including the need for special equipment or assistive devices. We ask for information about general health status (via the SF-8<sup>TM10</sup> scale), difficulties with activities of daily living (ADLs) and instrumental activities of daily living (IADLs), functional limitations, substance abuse or dependence, and treatment for mental health conditions.
- **Section J Health Insurance.** In this section, we collect information about the beneficiary's sources of health insurance, both at the time of interview and during calendar year 2014.

<sup>&</sup>lt;sup>10</sup> SF-8<sup>TM</sup> is a trademark of QualityMetric, Inc.

**Section K - Income and Other Assistance.** In this section, we ask about sources of income, including income received from earnings, social security, workers' compensation, and other government programs and sources.

**Section L - Sociodemographic Information.** In this section, we collects basic demographic information about the beneficiary, such as race, ethnicity, education, parental education, marital status, living arrangements, and household income.

**Section M - Closing Information and Observations.** In this section, we collect address information for the sample person so that the \$20 incentive check may be mailed. The interviewer also records the reasons that a proxy or other assistance was required, if appropriate, and documents special circumstances.

### D. NBS-General Waves Round 5 Public Use File

This codebook describes the content and format of the NBS public use representative beneficiary data file. The Public Use File contains 4,062 records and 536 variables. A Restricted Use File is available to users approved by SSA for use on specific research projects. The Public Use File presents the same survey results, but without confidential information. Because of its more widespread availability, the Public Use File has undergone extensive masking and has fewer available variables than the Restricted Use File. Even with the variables masked, however, the NBS Public Use File offers a wide variety of pertinent variables and topics for the general public to use.

Using SSA's Disclosure Checklist for the Public Release of Data and guidance from SSA's Disclosure Review Board, we developed encryption/masking algorithms that would maximize the analytic value of the data while maintaining acceptable confidentiality for the program participants. This file has been approved for release by SSA's Disclosure Review Board.

### 1. Variable Exclusion

To minimize the likelihood of indirect identification of a sample member, we deleted variables that could identify residents of smaller geographic areas or sample members with rare attributes (outliers). We paid particular attention to variables associated with fewer than 100 sample members distinguished by a given characteristic (small cell sizes). We also simplified the file by dropping variables with little analytic value, including survey administration variables, source variables with corresponding imputed versions, imputation flags, and source variables summarized in a constructed variable. In addition, we dropped data elements with quality problems, such as small sample sizes, that would reduce the elements' analytic value. We also dropped SSA administrative data appended to the Restricted Use File; in their place, we masked certain key administrative variables and added them to the file as new constructs.

### 2. Masking and the Construction of New Variables

We assessed the remaining variables for their confidentiality disclosure risk. When survey questions identified relatively rare populations, we constructed a new variable to combine small groups into larger groups. For many variables that posed a potential risk, constructed variables summarizing the information already existed on the file. When constructed variables did not exist, Mathematica prepared masking algorithms that maximized their analytic value while

maintaining acceptable confidentiality for the program participants. Masking algorithms included top and bottom coding of continuous variables, collapsing continuous variables into categories, and combining responses for categorical variables. We assigned these Public Use File constructs the same variable name as the source variable and ended the constructs with PUB to indicate their creation for the public use data file. Descriptions of the specific re-codes and construct specifications for each variable are also in the codebook.

### E. File Content and Technical Specifications

The NBS-General Waves Round 5 Public Use File contains 4,062 records and 536 variables. Variables are positioned on the file in the following order:

**Survey administration variables.** These variables are related to survey administration, including respondent type identifiers and other variables associated with conduct of the survey.

**Sampling variables and weights.** These variables include administrative variables used for sampling purposes and administrative data that provide additional descriptive information about the sample. See Table I.2 for a list of variables that contain SSA administrative data.

Variables from Sections A through M of the NBS questionnaire. These variables are ordered within each section by related questionnaire item number. Constructed variables created from source variables within a section are ordered at the end of each section. One constructed variables contain information from SSA administrative data. See Table I.2 for these variables.

**SSA administrative data.** These variables include a select set of data from SSA administrative records to enhance analyses. See Table I.2 for a list of variables that contain SSA administrative data.

The Public Use File is available in a SAS "sas7bdat" format database, a comma-delimited "CSV" file, and a Stata ".dta" data format and has the following technical specifications:

• Data set name: R5NBSPUF

• Number of observations: 4,062

• Number of variables: 536

• Date last created: April 13, 2020

Table I.2. NBS-General Waves Round 5 variables containing SSA administrative data

| Variable                | Variable label  |
|-------------------------|---|
| Sampling Variables      |   |
| R5_ORGSAMPINFO_BSTATUS  | Sample Benefit Type (From SSA administrative records)                               |
| R5_ORGSAMPINFO_Hispanic | Sample Hispanic or Non-Hispanic (From SSA administrative records)                   |
| R5_ORGSAMPINFO_SEX      | Sample Sex (From SSA administrative records)  |
| Constructed Variables   |   |
| R5_C_TotGovCashBen_PUB  | Total Government Cash Benefits Recvd (Includes SSA administrative records) (Public) |

Variable label

Variable

| R5_N_BENSTATATINT2  Beneficiary status at Interview, if missing then at samp info used (From SSA administrative records)  R5_N_DAC  R5_N_DEPENLASTMNTH_PUB  SSDI dependent benefit payment amount last month (From SSA administrative records) (Public)  R5_N_IMP_CIRC  R5_N_IMP_ENDO  R5_N_IMP_ID  R5_N_IMP_ID  R5_N_IMP_ID  R5_N_IMP_INJ  R5_N_IMP_INJ  R5_N_IMP_MISSING  R5_N_IMP_MISSING  R5_N_IMP_MUSC  R5_N_IMP_MUSC  R5_N_IMP_NEO  R5_N_IMP_NEO  R5_N_IMP_NEO  R5_N_IMP_NEO  R5_N_IMP_NEO  R5_N_IMP_NEO  R5_N_IMP_NEO  R5_N_IMP_NEO  R5_N_IMP_NEO  R5_N_IMP_OTHER  R5_N_IMP_OTHER  R5_N_IMP_OTHER  R5_N_IMP_DOTHER  R5_N_IMP_DOTHER |                           |  |
|--|---------------------------|--|
| (From SSA administrative records)  R5_N_DAC  R5_N_DEPENLASTMNTH_PUB  SSDI dependent benefit payment amount last month (From SSA administrative records) (Public)  R5_N_IMP_CIRC  R5_N_IMP_ENDO  R5_N_IMP_ID  R5_N_IMP_ID  R5_N_IMP_INJ  R5_N_IMP_INJ  R5_N_IMP_MISSING  R5_N_IMP_MISSING  R5_N_IMP_MUSC  R5_N_IMP_MUSC  R5_N_IMP_NEO  R5_N_IMP_NEO  R5_N_IMP_NEO  R5_N_IMP_NEO  R5_N_IMP_NEO  R5_N_IMP_NEO  R5_N_IMP_NEO  R5_N_IMP_NEO  R5_N_IMP_NEO  R5_N_IMP_NERV  R5_N_IMP_OTHER  (From SSA administrative records)  Other impairment (From SSA administrative records)  Other impairment (From SSA administrative records)  |                           |  |
| R5_N_DAC  R5_N_DEPENLASTMNTH_PUB  SSDI dependent benefit payment amount last month (From SSA administrative records) (Public)  R5_N_IMP_CIRC  R5_N_IMP_ENDO  R5_N_IMP_ID  R5_N_IMP_ID  R5_N_IMP_INJ  R5_N_IMP_MISSING  R5_N_IMP_MISSING  R5_N_IMP_MUSC  R5_N_IMP_MUSC  R5_N_IMP_NEO  R5_N_IMP_NEO  R5_N_IMP_NEO  R5_N_IMP_NEO  R5_N_IMP_NEO  R5_N_IMP_NEO  R5_N_IMP_NEO  R5_N_IMP_NEO  R5_N_IMP_NEO  R5_N_IMP_OTHER  Disabled Adult Child (From SSA administrative records)  SSDI dependent benefit payment amount last month (From SSA administrative records)  From SSA administrative records)  Neoplasm (From SSA administrative records)  Nervous system impairment (From SSA administrative records)  Other impairment (From SSA administrative records)   | R5_N_BENSTATATINT2        |  |
| R5_N_DEPENLASTMNTH_PUB  SSDI dependent benefit payment amount last month (From SSA administrative records) (Public)  R5_N_IMP_CIRC  R5_N_IMP_ENDO  R5_N_IMP_ID  R5_N_IMP_ID  R5_N_IMP_INJ  R5_N_IMP_INJ  R5_N_IMP_MISSING  R5_N_IMP_MUSC  R5_N_IMP_MUSC  R5_N_IMP_NEO  R5_N_IMP_NEO  R5_N_IMP_NEO  R5_N_IMP_NEO  R5_N_IMP_NEO  R5_N_IMP_NEO  R5_N_IMP_NERV  R5_N_IMP_OTHER  SSDI dependent benefit payment amount last month (From SSA administrative records) (Public)  Circulatory impairment (From SSA administrative records)  Intellectual disability (From SSA administrative records)  Missing impairment (From SSA administrative records)  Neoplasm (From SSA administrative records)  Nervous system impairment (From SSA administrative records)  Other impairment (From SSA administrative records)  |                           |  |
| administrative records) (Public)  R5_N_IMP_CIRC Circulatory impairment (From SSA administrative records)  R5_N_IMP_ENDO Endocrine impairment (From SSA administrative records)  R5_N_IMP_ID Intellectual disability (From SSA administrative records)  R5_N_IMP_INJ Injury or poisoning (From SSA administrative records)  R5_N_IMP_MISSING Missing impairment (From SSA administrative records)  R5_N_IMP_MUSC Musculoskeletal impairment (From SSA administrative records)  R5_N_IMP_NEO Neoplasm (From SSA administrative records)  R5_N_IMP_NERV Nervous system impairment (From SSA administrative records)  R5_N_IMP_OTHER Other impairment (From SSA administrative records)  |                           |  |
| R5_N_IMP_CIRC Circulatory impairment (From SSA administrative records) R5_N_IMP_ENDO Endocrine impairment (From SSA administrative records) R5_N_IMP_ID Intellectual disability (From SSA administrative records) R5_N_IMP_INJ Injury or poisoning (From SSA administrative records) R5_N_IMP_MISSING Missing impairment (From SSA administrative records) R5_N_IMP_MUSC Musculoskeletal impairment (From SSA administrative records) R5_N_IMP_NEO Neoplasm (From SSA administrative records) R5_N_IMP_NERV Nervous system impairment (From SSA administrative records) R5_N_IMP_OTHER Other impairment (From SSA administrative records)  | R5_N_DEPENLASTMNTH_PUB    |  |
| R5_N_IMP_ENDO  R5_N_IMP_ID  R5_N_IMP_ID  R5_N_IMP_INJ  R5_N_IMP_INJ  R5_N_IMP_MISSING  R5_N_IMP_MUSC  R5_N_IMP_NEO  R5_N_IMP_NEO  R5_N_IMP_NEO  R5_N_IMP_NERV  R5_N_IMP_OTHER  Endocrine impairment (From SSA administrative records)  Injury or poisoning (From SSA administrative records)  Missing impairment (From SSA administrative records)  Musculoskeletal impairment (From SSA administrative records)  Neoplasm (From SSA administrative records)  Nervous system impairment (From SSA administrative records)  Other impairment (From SSA administrative records)  |                           |  |
| R5_N_IMP_ID Intellectual disability (From SSA administrative records) R5_N_IMP_INJ Injury or poisoning (From SSA administrative records) R5_N_IMP_MISSING Missing impairment (From SSA administrative records) R5_N_IMP_MUSC Musculoskeletal impairment (From SSA administrative records) R5_N_IMP_NEO Neoplasm (From SSA administrative records) R5_N_IMP_NERV Nervous system impairment (From SSA administrative records) R5_N_IMP_OTHER Other impairment (From SSA administrative records)  |                           |  |
| R5_N_IMP_INJ Injury or poisoning (From SSA administrative records) R5_N_IMP_MISSING Missing impairment (From SSA administrative records) R5_N_IMP_MUSC Musculoskeletal impairment (From SSA administrative records) R5_N_IMP_NEO Neoplasm (From SSA administrative records) R5_N_IMP_NERV Nervous system impairment (From SSA administrative records) R5_N_IMP_OTHER Other impairment (From SSA administrative records)  |                           |  |
| R5_N_IMP_MISSING Missing impairment (From SSA administrative records) R5_N_IMP_MUSC Musculoskeletal impairment (From SSA administrative records) R5_N_IMP_NEO R5_N_IMP_NERV Nervous system impairment (From SSA administrative records) R5_N_IMP_OTHER Other impairment (From SSA administrative records)  |                           |  |
| R5_N_IMP_MUSC  R5_N_IMP_NEO  R5_N_IMP_NEO  R5_N_IMP_NERV  R5_N_IMP_OTHER  Musculoskeletal impairment (From SSA administrative records)  Neoplasm (From SSA administrative records)  Nervous system impairment (From SSA administrative records)  Other impairment (From SSA administrative records)  |                           |  |
| R5_N_IMP_NEO R5_N_IMP_NERV Nervous system impairment (From SSA administrative records) R5_N_IMP_OTHER Other impairment (From SSA administrative records)   |                           |  |
| R5_N_IMP_NERV Nervous system impairment (From SSA administrative records) R5_N_IMP_OTHER Other impairment (From SSA administrative records)  |                           |  |
| R5_N_IMP_OTHER Other impairment (From SSA administrative records)  |                           |  |
|  |                           |  |
| DE NUMB POYOU  | R5_N_IMP_OTHER            | Other impairment (From SSA administrative records)                     |
| หร_N_เพP_PSYCH Psychiatric impairment (From SSA administrative records)  | R5_N_IMP_PSYCH            | Psychiatric impairment (From SSA administrative records)               |
| R5 N IMP RESP Respiratory impairment (From SSA administrative records)   | R5 N IMP RESP             | Respiratory impairment (From SSA administrative records)               |
| R5_N_IMP_SENS Sensory impairment (From SSA administrative records)   | R5 N IMP SENS             | Sensory impairment (From SSA administrative records)                   |
| R5_N_MTHSEARLENT_PUB Months Since Earliest SSI or SSDI Entitlement Date (From SSA  | R5_N_MTHSEARLENT_PUB      |  |
| administrative records) (Public)   |                           | administrative records) (Public)                                       |
| R5_N_MTHSRECENT_PUB Months since start of most recent SSI and/or SSDI spell of eligibility   | R5_N_MTHSRECENT_PUB       | Months since start of most recent SSI and/or SSDI spell of eligibility |
| (public) (From administrative records)   |                           |  |
| R5_N_PIAATINT_PUB Primary Insurance Amount (PIA) (From SSA administrative records)   | R5_N_PIAATINT_PUB         | Primary Insurance Amount (PIA) (From SSA administrative records)       |
| (Public)   |                           |  |
| R5_N_RepPayee Representative Payee (From SSA administrative records)   |                           |  |
| R5_N_SSDILastMnth_PUB SSDI payment last month (From SSA administrative records)  | R5_N_SSDILastMnth_PUB     | SSDI payment last month (From SSA administrative records)              |
| (Public)   |                           |  |
| R5_N_SSDINOMCR_ATINT SSDI no Medicare at Interview (From SSA administrative records)   |                           |  |
| R5_N_SSILastMnth_PUB State and federal SSI payment last month (From SSA administrative   | R5_N_SSILastMnth_PUB      | State and federal SSI payment last month (From SSA administrative      |
| records) (Public)  |                           | , \ ,  |
| R5_N_TotSSbenLastMnth_PUB Total SSI and SSDI payment last month (From SSA administrative   | R5_N_TotSSbenLastMnth_PUB |  |
| records) (Public)  |                           |  |
| R5_N_TTWPARTEVER TTW participant ever (From SSA administrative records)  | R5_N_TTWPARTEVER          | TTW participant ever (From SSA administrative records)                 |

Source: NBS-General Waves Round 5.

### F. Codebook Documentation

To aid the user, this codebook provides extensive documentation for each variable on the file including:

- Variable Name. The variable name as it appears in the data file
- Question Number. Hardcopy question corresponding to the variable
- *Label.* Variable label (a brief description of the variable)
- Question Universe. Indicates which respondents were eligible to be asked the question
- N. Total number of observations on the data file
- Question Text. The text of the question as it appears on the survey instrument (English only)
- *User Notes.* Provides additional information to the user regarding the variable
- Construct Specs. Provides specifications used to create the constructed variables

- *Eligible.* The number of cases eligible to receive the item
- Width. Width of data associated with the variable
- *Type*. The type of data (numerical or an character)
- Format. SAS format assigned for value labels

Additionally, we display weighted frequencies for all categorical variables and weighted means for continuous variables. For ease of use, frequencies are suppressed when the frequency display would continue on more than one page (for example PIN and date of birth).

For items where a frequency distribution is displayed, frequency counts, numeric values and their labels, and row percentages and cumulative percentages are displayed. For items where a mean is displayed, minimum and maximum values, standard deviation, median, missing (the number of cases with missing data for the item), and base N (the number of cases with data for the item) are also displayed.

The data user should refer to the General Waves--National Beneficiary Survey Round 5: User's Guide for Restricted and Public Use Files (Wright et al. 2017) for information about study methodology, file and variable construction, and use of sampling weights.

### **REFERENCES**

- Barrett, K., D. Wright, and G. Livermore. "The National Beneficiary Survey-General Waves: Round 5 Questionnaire." Washington, DC: Mathematica Policy Research, May 2016.
- Bush, C., R. Callahan, and J. Markesich. "The National Beneficiary Survey—General Waves Round 5: Restricted-Use File Codebook." Washington, DC: Mathematica Policy Research, 2017.
- Grau, E., Y. Zheng, D. Wright, S. Skidmore, H. Zhou, K. Barrett. "National Beneficiary Survey—General Waves Round 5 (volume 1 of 3): Editing, Coding, Imputation, and Weighting Procedures." Washington, DC: Mathematica Policy Research, August 2017.
- Grau, E. "National Beneficiary Survey—General Waves Round 5: Nonresponse Bias Analysis." Washington, DC: Mathematica Policy Research, August 2017.
- Skidmore, S., D. Wright, Barrett, K and E. Grau. "National Beneficiary Survey—General Waves Round 5 (volume 2 of 3): Data Cleaning and Identification of Data Problems." Washington, DC: Mathematica Policy Research, August 2017.
- Wright, D., E. Grau, S. Skidmore, Y. Zheng, H. Zhou, K. Barrett, C. Bush, J. Markesich. "The National Beneficiary Survey-General Waves: Round 5 (Volume 3 of 3): User's Guide for Restricted and Public Use Data Files." Washington, DC: Mathematica Policy Research, August 2017.

# INDEX OF NBS PUBLIC USE FILE VARIABLES IN POSITION ORDER

| Variable name           | Variable label   | PUF<br>variable<br>number | Page |
|-------------------------|--|---------------------------|------|
| R5 CASEID PUB           | Caseid (Public)  | 1                         | 3    |
| R5 C RTYPE              | SM or Proxy Interview  | 2                         | 4    |
| R5 C RESPTYPE           | Assistance Required by SM or Proxy                                 | 3                         | 5    |
| R5 C INTAGE PUB         | Age at Interview (Public)  | 4                         | 6    |
| R5 ORGSAMPINFO HISPANIC | Sample Hispanic or Non-Hispanic                                    | 5                         | 7    |
| R5 ORGSAMPINFO SEX      | Sample Sex   | 6                         | 8    |
| R5 ORGSAMPINFO BSTATUS  | Sample Benefit Type  | 7                         | 9    |
| R5 A STRATA             | Analytical Strata  | 8                         | 10   |
| R5 A PSU PUB            | Analytical PSU scrambled (Public)                                  | 9                         | 11   |
| R5 WTR5 BEN             | r5 beneficiary weight  | 10                        | 12   |
| R5 B1                   | Limited b/c of Phys/Mental Condition                               | 11                        | 13   |
| R5 B3                   | Limited by Other Phys/Mental Conditions                            | 12                        | 14   |
| R5 B23 2                | Access Internet  | 13                        | 15   |
| R5 B23 3                | Used Computer to Access Information                                | 14                        | 16   |
| R5 B24 I                | Currently Working, Imputed   | 15                        | 17   |
| R5 B25 A                | Not Working b/c Phys/Mental Condition                              | 16                        | 18   |
| R5 B25 B                | Not Working b/c Can't Find Job Qualified For                       | 17                        | 19   |
| R5 B25 C                | Not Working b/c Transportation Problem                             | 18                        | 20   |
| R5 B25 D                | Not Working b/c Caring for Someone                                 | 19                        | 21   |
| R5 B25 F                | Not Working b/c Can't Find Job Want                                | 20                        | 22   |
| R5 B25 G                | Not working b/c Finishing School                                   | 21                        | 23   |
| R5 B25 H                | Not working b/c Workplaces Not Accessible                          | 22                        | 24   |
| R5 B25 I                | Not Working b/c Lose Benefits                                      | 23                        | 25   |
| R5 B25 J                | Not Working b/c Discouraging                                       | 24                        | 26   |
| R5 B25 L                | Not Working b/c Others Don't Think Can Work                        | 25                        | 27   |
| R5 B25 M                | Not working b/c Employers Won't Give Chance                        | 26                        | 28   |
| R5 B25 N                | Not Working b/c Can't find a job/job market is bad                 | 27                        | 29   |
| R5 B25 O                | Not Working b/c Lack skills  | 28                        | 30   |
| R5 B25 P                | Not Working b/c no Special Equipment or Devices                    | 29                        | 31   |
| R5 B25 Q                | Not Working b/c no Personal Assistance                             | 30                        | 32   |
| R5 B26                  | Other Reasons Not Currently Working                                | 31                        | 33   |
| R5 B28                  | Looked for Work in Last 4 Weeks                                    | 32                        | 34   |
| R5 B28A                 | Looking for Part or Full Time Work                                 | 33                        | 35   |
| R5 B29 A                | Contacted Unemploy Office to Look For Work                         | 34                        | 36   |
| R5 B29 B                | Contacted Friends/Rels to Look For Work                            | 35                        | 37   |
| R5 B29 C                | Looked at Ads to Look For Work                                     | 36                        | 38   |
| R5 B29 D                | Contacted State VR to Look For Work                                | 37                        | 39   |
| R5_B29_E                | Contacted Indep Living Center to Look For Work                     | 38                        | 40   |
| R5 B29 F                | Contacted Employ Agency to Look For Work                           | 39                        | 41   |
| R5_B29_F1               | Contact a former employer in person, by mail or email, or by phone | 40                        | 42   |
| R5_B29_G                | Contacted Employers to Look For Work                               | 41                        | 43   |
| R5 B29 H                | Did Something Else to Look For Work                                | 42                        | 44   |
| R5 B29 1A               | Received Any Job Offers within the Past 4 Weeks                    | 43                        | 45   |
| R5_B29_7_A              | Unable to Find Job b/c no Special Equipment or Devices             | 44                        | 46   |
| R5 B29 7 B              | Unable to Find Job b/c no Personal Assistance                      | 45                        | 47   |
| R5_B29_7_C              | Unable to Find Job b/c no Help Caring for Others                   | 46                        | 48   |
| R5_B29_7_D              | Unable to Find Job b/c no Reliable Transportation                  | 47                        | 49   |
| R5_B29_7_E              | Unable to Find Job b/c Jobs Do Not Have Flexible                   | 48                        | 50   |
|                         | Schedule   |                           |      |

| Variable name            | Variable label   | PUF<br>variable<br>number | Paga          |
|--------------------------|--|---------------------------|---------------|
|                          |  |                           | Page          |
| R5_B29_7_F               | Unable to Find Job b/c no Jobs Qualified for                           | 49                        | 51            |
| R5_B29_7_G               | Unable to Find Job b/c Jobs Do Not Pay Enough                          | 50                        | 52            |
| R5_B29_7_H               | Unable to Find Job b/c Employers Won't Give<br>Chance to Show Can Work | 51                        | 53            |
| P5 P20 7 I               | Unable to Find Job b/c no Health Insurance                             | 52                        | 54            |
| R5_B29_7_I               | Benefits   | 52                        | <del>04</del> |
| R5_B29_7_J               | Unable to Find Job b/c Would Lose Benefits                             | 53                        | 55            |
| R5_B29_7_K               | Unable to Find Job for Other Reason                                    | 54                        | 56            |
| R5_B30                   | Worked in 2014   | 55                        | 57            |
| R5_B30_B                 | Worked For Pay Since Receiving Disability Benefits                     | 56                        | 58            |
| R5_B37                   | Goals Include Working  | 57                        | 59            |
| R5_B37A                  | Goals Include Stop Receiving Benefits                                  | 58                        | 60            |
| _R5_B38                  | Ever Discuss Work Goals  | 59                        | 61            |
| R5_B39                   | Who Discuss Work Goals w/ Most   | 60                        | 62            |
| R5_B40                   | Person Discuss Goals w/ Most Thinks Work Should be Goal                | 61                        | 63            |
| R5 B41                   | Discuss Work Goals With Someone Else                                   | 62                        | 64            |
| R5 B42                   | Who Else Discuss Work Goals w/ (Second Person)                         | 63                        | 65            |
| R5_B43                   | Second Person Discuss Goals w/ Thinks Work                             | 64                        | 66            |
|                          | Should Be Goal   | -                         |               |
| R5_B44                   | Discuss Work Goals With Anyone Else                                    | 65                        | 67            |
| R5_B45                   | Who Else Discuss Work Goals w/ (Third Person)                          | 66                        | 68            |
| R5_B46                   | Third Person Discuss Goals w/ Thinks Work Should Be Goal               | 67                        | 69            |
| R5 B47 A                 | See Working for Pay Next Year  | 68                        | 70            |
| R5 B47 B                 | See Working to Stop Benefits   | 69                        | 71            |
| R5 B47 C                 | See Working for Pay Next Five Years                                    | 70                        | 72            |
| R5 B47 D                 | See Working to Stop Benefits Next Five Years                           | 71                        | 73            |
| R5 C MAINCONCOLDIAGGRP I | Main Condition Diagnosis Group Collapsed (Code                         | 72                        | 74            |
| PUB                      | 1), Imputed (Public)   |                           |               |
| R5_C_ADULTCHILD_ONSET_I  | Adult/Child Onset of Disability, Imputed                               | 73                        | 75            |
| R5_C_WRKDWHENLIM         | Worked for Pay When First Limited                                      | 74                        | 76            |
| R5_C_EVRWORKED           | Ever Worked for Pay  | 75                        | 77            |
| R5_C5A_1                 | Notified SSA Working (Job 1)   | 76                        | 78            |
| R5_C7_1                  | Current Job Part of Sheltered Workshop (Job 1)                         | 77                        | 79            |
| R5_C10_1                 | Paid by Hour at Current Job (Job 1)                                    | 78                        | 80            |
| R5_C18_1                 | Satisfaction With Current/Main Job                                     | 79                        | 81            |
| R5_C20A_1                | Employer Offers Health Insurance                                       | 80                        | 82            |
| R5_C20B_1                | Employer Offers Dental   | 81                        | 83            |
| R5_C20C_1                | Employer Offers Sick Days  | 82                        | 84            |
| R5_C20D_1                | Employer Offers Paid Vacation  | 83                        | 85            |
| R5_C20H_1                | Employer Offers Pension  | 84                        | 86            |
| R5_C22                   | Use Special Work Equip to Work   | 85                        | 87            |
| R5_C27                   | Personal Assist Services Used to Work                                  | 86                        | 88            |
| R5_C39_A                 | Pay Good at Current/Main Job   | 87                        | 89            |
| R5_C39_B                 | Benefits Good at Current/Main Job                                      | 88                        | 90            |
| R5_C39_C                 | Job security Good at Current/Main Job                                  | 89                        | 91            |
| R5_C39_D                 | Chance for Promotion at Current/Main Job                               | 90                        | 92            |
| R5_C39_E                 | Chance to Dev Abilities at Current/Main Job                            | 91                        | 93            |
| R5_C39_F                 | Have Recognition at Current/Main Job                                   | 92                        | 94            |
| R5_C39_G                 | Can Work on Own at Current/Main Job                                    | 93                        | 95            |
| R5_C39_H                 | Can Work with Others at Current/Main Job                               | 94                        | 96            |
| R5_C39_I                 | Work Interesting at Current/Main Job                                   | 95                        | 97            |
| R5_C39_J                 | Have Feeling of Accomp at Current/Main Job                             | 96                        | 98            |

| Index in Position Order (continued)  Variable name | Variable label  | PUF<br>variable<br>number | Page |
|--|---|---------------------------|------|
| R5 C39 K   | Supervisor Supportive at Current/Main Job                             | 97                        | 99   |
| R5 C39 L   | Co-workers Friendly at Current/Main Job                               | 98                        | 100  |
| R5 C39 M   | Plan to stay for 5 or more yrs at Current/Main Job                    | 99                        | 101  |
| R5 C39A2   | Work Fewer Hours at Current Job than Could                            | 100                       | 102  |
| R5 C39B A  | Work Fewer Hours at Current Job b/c Caring for                        | 101                       | 103  |
|  | Others  |                           |      |
| R5_C39B_B  | Work Fewer Hours at Current Job b/c in School/Training                | 102                       | 104  |
| R5_C39B_C  | Work Fewer Hours at Current Job b/c Want to Keep Medicare/MediCaid    | 103                       | 105  |
| R5_C39B_D  | Work Fewer Hours at Current Job b/c Want to keep cash benefits        | 104                       | 106  |
| R5_C39B_E  | Work Fewer Hours at Current Job b/c Don t Want to Work More           | 105                       | 107  |
| R5 C39B F  | Work Fewer Hours at Current Job b/c Other                             | 106                       | 108  |
| R5_C39B_G  | Work Fewer Hours at Current Job b/c of Poor<br>Health                 | 107                       | 109  |
| R5_C39_1   | Disability Related Benefits Reduced or Ended b/c<br>Currently Working | 108                       | 110  |
| R5_C39_3_A   | Could Earn or Work More if Had Help Caring for Others                 | 109                       | 111  |
| R5_C39_3_B   | Could Earn or Work More if Had Help with Personal Care                | 110                       | 112  |
| R5_C39_3_C   | Could Earn or Work More if Had Reliable Transportation                | 111                       | 113  |
| R5 C39 3 D   | Could Earn or Work More if Had Job Skills                             | 112                       | 114  |
| R5_C39_3_E   | Could Earn or Work More if Had Flexible Work<br>Schedule              | 113                       | 115  |
| R5_C39_3_F   | Could Earn or Work More if Had Help Finding Better Job                | 114                       | 116  |
| R5_C39_3_G   | Could Earn or Work More if Had Special Equipment or Medical Devices   | 115                       | 117  |
| R5 C39 3 H   | Could Earn or Work More if had Other                                  | 116                       | 118  |
| R5_C39_4   | Changes Made to Benefits b/c of Current Job                           | 117                       | 119  |
| R5 C39 4A  | SSA Paid Wrong Benefit Amount b/c of Current Job                      | 118                       | 120  |
| R5 C39 5   | Asked to Re-Pay Benefits b/c Overpaid                                 | 119                       | 121  |
| R5 C39 6   | Asked to Re-Pay Benefits b/c Working                                  | 120                       | 122  |
| R5 C MAINCURJOBSOC PUB                             | Current Occupation, SOC Code (Public)                                 | 121                       | 123  |
| R5_C_MAINCURJOBNAICS_PUB                           | Current Industry, Main Job, NAICS Code (Public)                       | 122                       | 124  |
| R5_C_TOTCURMNTHPAY_I_PUB                           | Total Monthly Salary all Current Jobs (Public)                        | 123                       | 125  |
| R5_C_MNTHSMAINCURJOB_PUB                           | Months at Current Main Job (Public)                                   | 124                       | 126  |
| R5_C_MAINCURJOBREPSSA_PUB                          | Weeks to Report Current Main Job to SSA (Public)                      | 125                       | 127  |
| R5_C_TOTCURWKHRS_I_PUB                             | Total Weekly Hours all Current Jobs, Imputed (Public)                 | 126                       | 128  |
| R5_C_TOTCURHRMNTH_I_PUB                            | Total Hours per Month all Current Jobs, Imputed (Public)              | 127                       | 129  |
| R5_D1  | Worked in 2014  | 128                       | 130  |
| R5_D6YR_M_PUB                                      | Year Started 2014 Job (Main Job), Public Use                          | 129                       | 131  |
| R5_D8YR_M_PUB                                      | Year Stopped 2014 Job (Main Job), Public Use                          | 130                       | 132  |
| R5_D15_M_PUB                                       | 2014 Job Part of Sheltered Workshop (Main Job),<br>Public Use         | 131                       | 133  |
| R5_D16_M_PUB                                       | Hours Usually Worked per Week at 2014 Job (Main Job), Public Use      | 132                       | 134  |
| R5_D17_M_PUB                                       | Weeks Usually Worked at 2014 Job (Main Job),<br>Public Use            | 133                       | 135  |

| Variable name  | Variable label   | PUF<br>variable<br>number | Page       |
|--|--|---------------------------|------------|
|  |  |                           | Page       |
| R5_D18_M_PUB<br>R5_D25                                 | Paid by the Hour in 2014 (Main Job), Public Use Worked Fewer Hours in 2014         | 134                       | 136        |
| R5_D25<br>R5_D25_A                                     | Worked Fewer Hours in 2014 b/c Caring For  | 135<br>136                | 137<br>138 |
| K3_D23_A   | Someone  | 130                       | 130        |
| R5 D25 B   | Worked Fewer Hours in 2014 b/c in School   | 137                       | 139        |
| R5_D25_C   | Worked Fewer Hours in 2014 b/c Want to Keep<br>Medicare                            | 138                       | 140        |
| R5_D25_D   | Worked Fewer Hours in 2014 b/c Want to Keep<br>Benefits                            | 139                       | 141        |
| R5_D25_E   | Worked Fewer Hours in 2014 b/c Didn't Want to Work More                            | 140                       | 142        |
| R5_D25_F   | Worked Fewer Hours in 2014 for Other Reason  | 141                       | 143        |
| R5_D25_G   | Worked Fewer Hours in 2014 b/c Had Medical Probs/Complications                     | 142                       | 144        |
| R5_D25_1   | Disability Related Benefits Reduced or Ended b/c Working in 2014                   | 143                       | 145        |
| R5_D26_A   | Could Have Worked More in 2014 if Had Help<br>Caring for Others                    | 144                       | 146        |
| R5_D26_B   | Could Have Worked More in 2014 if Had Help w/<br>Personal Care                     | 145                       | 147        |
| R5_D26_C   | Could Have Worked More in 2014 if Had<br>Transportation                            | 146                       | 148        |
| R5 D26 D   | Could Have Worked More in 2014 if Had Job Skills                                   | 147                       | 149        |
| R5_D26_E   | Could Have Worked More in 2014 if Had Flex Schedule                                | 148                       | 150        |
| R5_D26_F   | Could Have Worked More in 2014 if Had Help<br>Getting Job                          | 149                       | 151        |
| R5_D26_G   | Could Have Worked More in 2014 if Had Special Equipment                            | 150                       | 152        |
| R5_D26_H   | Could Have Worked More in 2014 if Had Other  | 151                       | 153        |
| R5_D26_I   | Could Have Worked More in 2014 if Had Better Health/Treatment                      | 152                       | 154        |
| R5_D26_J   | Could Have Worked More in 2014 if Had More<br>Supportive Employer                  | 153                       | 155        |
| R5_D27   | Changes made to Benefits in 2014   | 154                       | 156        |
| R5_D28   | Wrong Amount Paid in 2014  | 155                       | 157        |
| R5_D29   | Asked to Repay Benefits in 2014  | 156                       | 158        |
| R5_D30   | Asked to Repay Benefits Because Working in 2014                                    | 157                       | 159        |
| R5_C_MAINJOB2014SOC_PUB                                | 2014 Occupation, SOC Code (Public)   | 158                       | 160        |
| R5_C_MAINJOB2014NAICS_PUB R5_C_MAINJOBMNTHPAY2014_P UB | 2014 Job Industry, NAICS Code (Public) Monthly Pay 2014 Main Job, pre-tax (Public) | 159<br>160                | 161<br>162 |
| R5_C_MNTHSMAIN2014JOB                                  | Months at 2014 Main Job  | 161                       | 163        |
| R5 C TOT2014PAY PUB                                    | Total Annual Pay in 2014, pre-tax (Public)   | 162                       | 164        |
| R5_C_TOTHRS2014_PUB                                    | Total Hours Worked in 2014 (Public)  | 163                       | 165        |
| R5_C_USWKHR2014_PUB                                    | Usual Weekly Hours in 2014 (Public)  | 164                       | 166        |
| R5_E3  | Ever Heard of PASS   | 165                       | 167        |
| R5_E5  | Ever Heard of Earned Income Exclusion  | 166                       | 168        |
| R5_E7  | Ever Heard of PESS   | 167                       | 169        |
| R5_E9  | Ever Heard of Continued Medicaid Elig  | 168                       | 170        |
| R5_E12   | Ever Heard of Student Income Exclusion   | 169                       | 171        |
| R5_E15   | Ever Heard of Trial Work Period  | 170                       | 172        |
| R5_E17   | Ever Heard of Extended Period of Elig  | 171                       | 173        |
| R5_E19   | Ever Heard of Impair Related Work Expense  | 172                       | 174        |

|                      |  | PUF                |            |
|----------------------|--|--------------------|------------|
| Variable name        | Variable label   | variable<br>number | Paga       |
|                      |  |                    | Page       |
| R5_E20_A             | Ever Heard of Expedited Reinstatement                      | 173                | 175        |
| R5_E20_B<br>R5_E20_C | Ever Used Expedited Reinstatement Ever Heard of BPAOs      | 174<br>175         | 176<br>177 |
| R5_E20_C<br>R5_E20_D | Ever Used BPAOs  | 176                | 178        |
| R5 E20 E             | Ever Heard of PABSS  | 177                | 179        |
| R5 E20 F             | Ever Used PABSS  | 178                | 180        |
| R5 E21               | Ever Heard of TTW program                                  | 179                | 181        |
| R5 G1                | Recvd Employment Services                                  | 180                | 182        |
| R5 G10               | Recvd Job Training   | 181                | 183        |
| R5 G15               | Recvd Medical Services                                     | 182                | 184        |
| R5 G19               | Recvd Mental Health Services                               | 183                | 185        |
| R5 G23               | Enrolled in School   | 184                | 186        |
| R5 G26               | Currently Enrolled in School                               | 185                | 187        |
| R5 G29               | Full or Part-Time Student                                  | 186                | 188        |
| R5 G53 1             | Used Services to Find Job                                  | 187                | 189        |
| R5 G53 2             | Used Services to Increase Income                           | 188                | 190        |
| R5 G53 3             | Used Services to Improve Health                            | 189                | 191        |
| R5 G53 4             | Used Services to Improve Daily Activities                  | 190                | 192        |
| R5 G53 5             | Used Services to Avoid Review                              | 191                | 193        |
| R5 G53 6             | Used Services b/c of Pressure                              | 192                | 194        |
| R5_G53_7             | Used Services to Access Program                            | 193                | 195        |
| R5_G53_8             | Used Services For Other Reason                             | 194                | 196        |
| R5_G53_9             | Used Services to be More Independent                       | 195                | 197        |
| R5_G54               | Someone Pressured to Use Services                          | 196                | 198        |
| R5_G57               | Being Pressured Was in Best Interest                       | 197                | 199        |
| R5_G58               | Contacted Someone to Get Info About Services               | 198                | 200        |
| R5_G59               | Ease of Getting Info About Services                        | 199                | 201        |
| R5_G60               | Services Needed But Not Recvd                              | 200                | 202        |
| R5_G61_1             | Unable to Get services b/c Was Not Eligible or             | 201                | 203        |
|                      | Request Refused  |                    |            |
| R5_G61_2             | Unable to Get Services b/c Lack of Information/Did         | 202                | 204        |
| R5 G61 3             | Not Know About Unable to Get Services b/c Could Not Afford | 202                | 205        |
| R5_G01_3             | Services/Insurance Did Not Cover                           | 203                | 205        |
| R5_G61_4             | Unable to Get Services b/c Did Not Try to Get              | 204                | 206        |
| 1.3_601_4            | Services   | 204                | 200        |
| R5 G61 5             | Unable to Get Services b/c Too Difficult or                | 205                | 207        |
| 1.0_001_0            | Confusing  | 200                | 20.        |
| R5 G61 6             | Unable to Get Services b/c Problems With Services          | 206                | 208        |
|                      | or Agency  |                    |            |
| R5_G61_7             | Unable to Get Services for Other Reasons                   | 207                | 209        |
| R5_C_EVRUSESVR       | Ever Used State VR for Services                            | 208                | 210        |
| R5_C_EVRUSEWEL       | Ever Used State Welfare Services                           | 209                | 211        |
| R5_C_EVRUSESMENH     | Ever Used State Mental Health Services                     | 210                | 212        |
| R5_C_EVRUSEOSTAT     | Ever Used Other State Services                             | 211                | 213        |
| R5_C_EVRUSEPRIV      | Ever Used Private Business Services                        | 212                | 214        |
| R5_C_EVRUSEOTH       | Ever Used Other Provider Type Services                     | 213                | 215        |
| R5_C_EVRUSESCHOOL    | Ever Used School Services                                  | 214                | 216        |
| R5_C_EVRUSEUNEMPLY   | Ever Used Employ/ Unemploy Services                        | 215                | 217        |
| R5_C_EVRUSECLINIC    | Ever Used Clinic/Hospital/MD                               | 216                | 218        |
| R5_C_EVRUSEREHAB     | Ever Used Rehab Center                                     | 217                | 219        |
| R5_C_EVRUSEOTHMED    | Ever used Other Medical/Mental Health Provider             | 218                | 220        |
| R5_C_EMPPROVUNKWN    | Employment/Training Provider Type Unknown                  | 219                | 221        |
| R5_C_MEDPROVUNKWN    | Medical/Mental Health Provider Type Unknown                | 220                | 222        |

|                        |   | PUF<br>variable |      |
|------------------------|---|-----------------|------|
| Variable name          | Variable label  | number          | Page |
| R5_C_EVRUSEDSERV       | Ever Used Any Service   | 221             | 223  |
| R5_C_EVRUSEEMPLOY      | Ever Used Employment Services                                 | 222             | 224  |
| R5_C_NUMPROV2014_PUB   | Number Providers Used in 2014 (Public)                        | 223             | 225  |
| R5_C_NUMPROVEVUSED_PUB | Number Providers Ever Used (Public)                           | 224             | 226  |
| R5_C_USESVR2014        | Used State VR for Services in 2014                            | 225             | 227  |
| R5_C_USEWEL2014        | Used State Welfare Services in 2014                           | 226             | 228  |
| R5_C_USESMENH2014      | Used State Mental Health Services in 2014                     | 227             | 229  |
| R5_C_USEOTHST2014      | Used Other State Provider Services in 2014                    | 228             | 230  |
| R5_C_USEPRIV2014       | Used Private Business Services in 2014                        | 229             | 231  |
| R5_C_USEOTHNONST2014   | Used Other Non-State Services in 2014                         | 230             | 232  |
| R5_C_USESCHOOL2014     | Used School in 2014   | 231             | 233  |
| R5_C_USEUNEMP2014      | Used Unemployment Services in 2014                            | 232             | 234  |
| R5_C_USECLINIC2014     | Used Clinic/Hospital/MD in 2014                               | 233             | 235  |
| R5_C_USEREHAB2014      | Used Rehab Center in 2014                                     | 234             | 236  |
| R5_C_USEOTHMED2014     | Used other Medical/Mental Health Provider in 2014             | 235             | 237  |
| R5_C_EMPUNKWN2014      | Unknown Employment/Training Provider in 2014                  | 236             | 238  |
| R5_C_MEDUNKWN2014      | Unknown Medical/Mental Health Provider in 2014                | 237             | 239  |
| R5_C_SERVUSE2014       | Used Services in 2014   | 238             | 240  |
| R5_C_PHYTH2014         | Received Physical Therapy in 2014                             | 239             | 241  |
| R5_C_OCCTHER2014       | Received Occupational Therapy in 2014                         | 240             | 242  |
| R5_C_SPCHTHER2014      | Received Speech Therapy in 2014                               | 241             | 243  |
| R5_C_MEDPROC2014       | Received Medical Procedure in 2014                            | 242             | 244  |
| R5_C_EQUIP2014         | Received Special Equipment in 2014                            | 243             | 245  |
| R5_C_COUN2014          | Received Counseling in 2014                                   | 244             | 246  |
| R5_C_GRPTH2014         | Received Group Therapy in 2014                                | 245             | 247  |
| R5_C_WRKAS2014         | Received Work Assessment in 2014                              | 246             | 248  |
| R5_C_FINDJOB2014       | Received Help Finding Job in 2014                             | 247             | 249  |
| R5_C_JOBTRN2014        | Received Job Training in 2014                                 | 248             | 250  |
| R5_C_JOBMOD2014        | Received Advice for Modifying Job in 2014                     | 249             | 251  |
| R5_C_JOBCCH2014        | Received Job Coaching in 2014                                 | 250             | 252  |
| R5_C_OTHERSERV2014     | Received Other Service in 2014                                | 251             | 253  |
| R5_C_PROVTYPE2014_01_1 | 2014 Provider Type (Type=SVR, first provider)                 | 252             | 254  |
| R5_C_PROVTYPE2014_03_1 | 2014 Provider Type (Type=Mental Health, first provider)       | 253             | 255  |
| R5_C_PROVTYPE2014_04_1 | 2014 Provider Type (Type=Other, first provider)               | 254             | 256  |
| R5_C_PROVTYPE2014_05_1 | 2014 Provider Type (Type=Private, first provider)             | 255             | 257  |
| R5_C_PROVTYPE2014_07_1 | 2014 Provider Type (Type=School, first provider)              | 256             | 258  |
| R5_C_PROVTYPE2014_10_1 | 2014 Provider Type (Type=Clinic/Hosp/MD, first provider)      | 257             | 259  |
| R5_C_PROVTYPE2014_10_2 | 2014 Provider Type (Type=Clinic/Hosp/MD, second provider)     | 258             | 260  |
| R5_C_PROVTYPE2014_10_3 | 2014 Provider Type (Type=Clinic/Hosp/MD, third provider)      | 259             | 261  |
| R5 C PROVTYPE2014 11 1 | 2014 Provider Type (Type=Rehab, first provider)               | 260             | 262  |
| R5_C_PROVTYPE2014_12_1 | 2014 Provider Type (Type=Other Medical, first provider)       | 261             | 263  |
| R5_C_PHYTH2014_01_1    | Recvd Physical Therapy in 2014 (Type=SVR, first provider)     | 262             | 264  |
| R5_C_OCCTH2014_01_1    | Recvd Occupational Therapy in 2014 (Type=SVR, first provider) | 263             | 265  |
| R5_C_SPCHTH2014_01_1   | Recvd Speech Therapy in 2014 (Type=SVR, first provider)       | 264             | 266  |
| R5_C_MED2014_01_1      | Recvd Medical Procedure in 2014 (Type=SVR, first provider)    | 265             | 267  |

| Variable name        | Variable label  | PUF<br>variable<br>number | Page |
|----------------------|---|---------------------------|------|
| R5_C_EQUIP2014_01_1  | Recvd Special Equipment in 2014 (Type=SVR, first provider)                  | 266                       | 268  |
| R5_C_COUN2014_01_1   | Recvd Counseling in 2014 (Type=SVR, first provider)                         | 267                       | 269  |
| R5_C_GRPTH2014_01_1  | Recvd Group Therapy in 2014 (Type=SVR, first provider)                      | 268                       | 270  |
| R5_C_WRKAS2014_01_1  | Recvd Work Assessment in 2014 (Type=SVR, first provider)                    | 269                       | 271  |
| R5_C_FNDJOB2014_01_1 | Recvd Help Finding Job in 2014 (Type=SVR, first provider)                   | 270                       | 272  |
| R5_C_JOBTRN2014_01_1 | Recvd Job Training in 2014 (Type=SVR, first provider)                       | 271                       | 273  |
| R5_C_JOBMD2014_01_1  | Recvd Advice for Modifying Job in 2014 (Type=SVR, first provider)           | 272                       | 274  |
| R5_C_JOBCCH2014_01_1 | Recvd Job Coaching in 2014 (Type=SVR, first provider)                       | 273                       | 275  |
| R5_C_OTHR2014_01_1   | Recvd Other Service in 2014 (Type=SVR, first provider)                      | 274                       | 276  |
| R5_C_PHYTH2014_03_1  | Recvd Physical Therapy in 2014 (Type=Mental Health, first provider)         | 275                       | 277  |
| R5_C_OCCTH2014_03_1  | Recvd Occupational Therapy in 2014 (Type=Mental Health, first provider)     | 276                       | 278  |
| R5_C_SPCHTH2014_03_1 | Recvd Speech Therapy in 2014 (Type=Mental Health, first provider)           | 277                       | 279  |
| R5_C_MED2014_03_1    | Recvd Medical Procedure in 2014 (Type=Mental Health, first provider)        | 278                       | 280  |
| R5_C_EQUIP2014_03_1  | Recvd Special Equipment in 2014 (Type=Mental Health, first provider)        | 279                       | 281  |
| R5_C_COUN2014_03_1   | Recvd Counseling in 2014 (Type=Mental Health, first provider)               | 280                       | 282  |
| R5_C_GRPTH2014_03_1  | Recvd Group Therapy in 2014 (Type=Mental Health, first provider)            | 281                       | 283  |
| R5_C_WRKAS2014_03_1  | Recvd Work Assessment in 2014 (Type=Mental Health, first provider)          | 282                       | 284  |
| R5_C_FNDJOB2014_03_1 | Recvd Help Finding Job in 2014 (Type=Mental Health, first provider)         | 283                       | 285  |
| R5_C_JOBTRN2014_03_1 | Recvd Job Training in 2014 (Type=Mental Health, first provider)             | 284                       | 286  |
| R5_C_JOBMD2014_03_1  | Recvd Advice for Modifying Job in 2014 (Type=Mental Health, first provider) | 285                       | 287  |
| R5_C_JOBCCH2014_03_1 | Recvd Job Coaching in 2014 (Type=Mental Health, first provider)             | 286                       | 288  |
| R5_C_OTHR2014_03_1   | Recvd Other Service in 2014 (Type=Mental Health, first provider)            | 287                       | 289  |
| R5_C_PHYTH2014_04_1  | Recvd Physical Therapy in 2014 (Type=Other, first provider)                 | 288                       | 290  |
| R5_C_OCCTH2014_04_1  | Recvd Occupational Therapy in 2014 (Type=Other, first provider)             | 289                       | 291  |
| R5_C_SPCHTH2014_04_1 | Recvd Speech Therapy in 2014 (Type=Other, first provider)                   | 290                       | 292  |
| R5_C_MED2014_04_1    | Recvd Medical Procedure in 2014 (Type=Other, first provider)                | 291                       | 293  |
| R5_C_EQUIP2014_04_1  | Recvd Special Equipment in 2014 (Type=Other, first provider)                | 292                       | 294  |

| Variable name        | Variable label  | PUF<br>variable<br>number | Page |
|----------------------|---|---------------------------|------|
| R5_C_COUN2014_04_1   | Recvd Counseling in 2014 (Type=Other, first provider)                 | 293                       | 295  |
| R5_C_GRPTH2014_04_1  | Recvd Group Therapy in 2014 (Type=Other, first provider)              | 294                       | 296  |
| R5_C_WRKAS2014_04_1  | Recvd Work Assessment in 2014 (Type=Other, first provider)            | 295                       | 297  |
| R5_C_FNDJOB2014_04_1 | Recvd Help Finding Job in 2014 (Type=Other, first provider)           | 296                       | 298  |
| R5_C_JOBTRN2014_04_1 | Recvd Job Training in 2014 (Type=Other, first provider)               | 297                       | 299  |
| R5_C_JOBMD2014_04_1  | Recvd Advice for Modifying Job in 2014 (Type=Other, first provider)   | 298                       | 300  |
| R5_C_JOBCCH2014_04_1 | Recvd Job Coaching in 2014 (Type=Other, first provider)               | 299                       | 301  |
| R5_C_OTHR2014_04_1   | Recvd Other Service in 2014 (Type=Other, first provider)              | 300                       | 302  |
| R5_C_PHYTH2014_05_1  | Recvd Physical Therapy in 2014 (Type=Private, first provider)         | 301                       | 303  |
| R5_C_OCCTH2014_05_1  | Recvd Occupational Therapy in 2014 (Type=Private, first provider)     | 302                       | 304  |
| R5_C_SPCHTH2014_05_1 | Recvd Speech Therapy in 2014 (Type=Private, first provider)           | 303                       | 305  |
| R5_C_MED2014_05_1    | Recvd Medical Procedure in 2014 (Type=Private, first provider)        | 304                       | 306  |
| R5_C_EQUIP2014_05_1  | Recvd Special Equipment in 2014 (Type=Private, first provider)        | 305                       | 307  |
| R5_C_COUN2014_05_1   | Recvd Counseling in 2014 (Type=Private, first provider)               | 306                       | 308  |
| R5_C_GRPTH2014_05_1  | Recvd Group Therapy in 2014 (Type=Private, first provider)            | 307                       | 309  |
| R5_C_WRKAS2014_05_1  | Recvd Work Assessment in 2014 (Type=Private, first provider)          | 308                       | 310  |
| R5_C_FNDJOB2014_05_1 | Recvd Help Finding Job in 2014 (Type=Private, first provider)         | 309                       | 311  |
| R5_C_JOBTRN2014_05_1 | Recvd Job Training in 2014 (Type=Private, first provider)             | 310                       | 312  |
| R5_C_JOBMD2014_05_1  | Recvd Advice for Modifying Job in 2014 (Type=Private, first provider) | 311                       | 313  |
| R5_C_JOBCCH2014_05_1 | Recvd Job Coaching in 2014 (Type=Private, first provider)             | 312                       | 314  |
| R5_C_OTHR2014_05_1   | Recvd Other Service in 2014 (Type=Private, first provider)            | 313                       | 315  |
| R5_C_PHYTH2014_07_1  | Recvd Physical Therapy in 2014 (Type=School, first provider)          | 314                       | 316  |
| R5_C_OCCTH2014_07_1  | Recvd Occupational Therapy in 2014 (Type=School, first provider)      | 315                       | 317  |
| R5_C_SPCHTH2014_07_1 | Recvd Speech Therapy in 2014 (Type=School, first provider)            | 316                       | 318  |
| R5_C_MED2014_07_1    | Recvd Medical Procedure in 2014 (Type=School, first provider)         | 317                       | 319  |
| R5_C_EQUIP2014_07_1  | Recvd Special Equipment in 2014 (Type=School, first provider)         | 318                       | 320  |
| R5_C_COUN2014_07_1   | Recvd Counseling in 2014 (Type=School, first provider)                | 319                       | 321  |

| Variable name        | Variable label   | PUF<br>variable<br>number | Page |
|----------------------|--|---------------------------|------|
| R5_C_GRPTH2014_07_1  | Recvd Group Therapy in 2014 (Type=School, first provider)                    | 320                       | 322  |
| R5_C_WRKAS2014_07_1  | Recvd Work Assessment in 2014 (Type=School, first provider)                  | 321                       | 323  |
| R5_C_FNDJOB2014_07_1 | Recvd Help Finding Job in 2014 (Type=School, first provider)                 | 322                       | 324  |
| R5_C_JOBTRN2014_07_1 | Recvd Job Training in 2014 (Type=School, first provider)                     | 323                       | 325  |
| R5_C_JOBMD2014_07_1  | Recvd Advice for Modifying Job in 2014 (Type=School, first provider)         | 324                       | 326  |
| R5_C_JOBCCH2014_07_1 | Recvd Job Coaching in 2014 (Type=School, first provider)                     | 325                       | 327  |
| R5_C_OTHR2014_07_1   | Recvd Other Service in 2014 (Type=School, first provider)                    | 326                       | 328  |
| R5_C_PHYTH2014_10_1  | Recvd Physical Therapy in 2014<br>(Type=Clinic/Hosp/MD, first provider)      | 327                       | 329  |
| R5_C_OCCTH2014_10_1  | Recvd Occupational Therapy in 2014 (Type=Clinic/Hosp/MD, first provider)     | 328                       | 330  |
| R5_C_SPCHTH2014_10_1 | Recvd Speech Therapy in 2014 (Type=Clinic/Hosp/MD, first provider)           | 329                       | 331  |
| R5_C_MED2014_10_1    | Recvd Medical Procedure in 2014 (Type=Clinic/Hosp/MD, first provider)        | 330                       | 332  |
| R5_C_EQUIP2014_10_1  | Recvd Special Equipment in 2014 (Type=Clinic/Hosp/MD, first provider)        | 331                       | 333  |
| R5_C_COUN2014_10_1   | Recvd Counseling in 2014 (Type=Clinic/Hosp/MD, first provider)               | 332                       | 334  |
| R5_C_GRPTH2014_10_1  | Recvd Group Therapy in 2014 (Type=Clinic/Hosp/MD, first provider)            | 333                       | 335  |
| R5_C_WRKAS2014_10_1  | Recvd Work Assessment in 2014 (Type=Clinic/Hosp/MD, first provider)          | 334                       | 336  |
| R5_C_FNDJOB2014_10_1 | Recvd Help Finding Job in 2014 (Type=Clinic/Hosp/MD, first provider)         | 335                       | 337  |
| R5_C_JOBTRN2014_10_1 | Recvd Job Training in 2014 (Type=Clinic/Hosp/MD, first provider)             | 336                       | 338  |
| R5_C_JOBMD2014_10_1  | Recvd Advice for Modifying Job in 2014 (Type=Clinic/Hosp/MD, first provider) | 337                       | 339  |
| R5_C_JOBCCH2014_10_1 | Recvd Job Coaching in 2014 (Type=Clinic/Hosp/MD, first provider)             | 338                       | 340  |
| R5_C_OTHR2014_10_1   | Recvd Other Service in 2014 (Type=Clinic/Hosp/MD, first provider)            | 339                       | 341  |
| R5_C_PHYTH2014_10_2  | Recvd Physical Therapy in 2014<br>(Type=Clinic/Hosp/MD, second provider)     | 340                       | 342  |
| R5_C_OCCTH2014_10_2  | Recvd Occupational Therapy in 2014<br>(Type=Clinic/Hosp/MD, second provider) | 341                       | 343  |
| R5_C_SPCHTH2014_10_2 | Recvd Speech Therapy in 2014<br>(Type=Clinic/Hosp/MD, second provider)       | 342                       | 344  |
| R5_C_MED2014_10_2    | Recvd Medical Procedure in 2014 (Type=Clinic/Hosp/MD, second provider)       | 343                       | 345  |
| R5_C_EQUIP2014_10_2  | Recvd Special Equipment in 2014 (Type=Clinic/Hosp/MD, second provider)       | 344                       | 346  |
| R5_C_COUN2014_10_2   | Recvd Counseling in 2014 (Type=Clinic/Hosp/MD, second provider)              | 345                       | 347  |
| R5_C_GRPTH2014_10_2  | Recvd Group Therapy in 2014<br>(Type=Clinic/Hosp/MD, second provider)        | 346                       | 348  |

| Variable name        | Variable label   | PUF<br>variable | Dono |
|----------------------|--|-----------------|------|
| Variable name        | Variable label   | number          | Page |
| R5_C_WRKAS2014_10_2  | Recvd Work Assessment in 2014 (Type=Clinic/Hosp/MD, second provider)                                     | 347             | 349  |
| R5_C_FNDJOB2014_10_2 | Recvd Help Finding Job in 2014<br>(Type=Clinic/Hosp/MD, second provider)                                 | 348             | 350  |
| R5_C_JOBTRN2014_10_2 | Recvd Job Training in 2014 (Type=Clinic/Hosp/MD, second provider)  | 349             | 351  |
| R5_C_JOBMD2014_10_2  | Recvd Advice for Modifying Job in 2014   | 350             | 352  |
| R5_C_JOBCCH2014_10_2 | (Type=Clinic/Hosp/MD, second provider) Recvd Job Coaching in 2014  | 351             | 353  |
| R5_C_OTHR2014_10_2   | (Type=Clinic/Hosp/MD, second provider) Recvd Other Service in 2014                                       | 352             | 354  |
| R5_C_PHYTH2014_10_3  | (Type=Clinic/Hosp/MD, second provider) Recvd Physical Therapy in 2014                                    | 353             | 355  |
| R5_C_OCCTH2014_10_3  | (Type=Clinic/Hosp/MD, third provider) Recvd Occupational Therapy in 2014                                 | 354             | 356  |
| R5_C_SPCHTH2014_10_3 | (Type=Clinic/Hosp/MD, third provider) Recvd Speech Therapy in 2014                                       | 355             | 357  |
| R5_C_MED2014_10_3    | (Type=Clinic/Hosp/MD, third provider) Recvd Medical Procedure in 2014                                    | 356             | 358  |
|                      | (Type=Clinic/Hosp/MD, third provider)  |                 |      |
| R5_C_EQUIP2014_10_3  | Recvd Special Equipment in 2014 (Type=Clinic/Hosp/MD, third provider)                                    | 357             | 359  |
| R5_C_COUN2014_10_3   | Recvd Counseling in 2014 (Type=Clinic/Hosp/MD, third provider)   | 358             | 360  |
| R5_C_GRPTH2014_10_3  | Recvd Group Therapy in 2014 (Type=Clinic/Hosp/MD, third provider)  | 359             | 361  |
| R5_C_WRKAS2014_10_3  | Recvd Work Assessment in 2014 (Type=Clinic/Hosp/MD, third provider)                                      | 360             | 362  |
| R5_C_FNDJOB2014_10_3 | Recvd Help Finding Job in 2014 (Type=Clinic/Hosp/MD, third provider)                                     | 361             | 363  |
| R5_C_JOBTRN2014_10_3 | Recvd Job Training in 2014 (Type=Clinic/Hosp/MD, third provider)   | 362             | 364  |
| R5_C_JOBMD2014_10_3  | Recvd Advice for Modifying Job in 2014   | 363             | 365  |
| R5_C_JOBCCH2014_10_3 | (Type=Clinic/Hosp/MD, third provider)  Recvd Job Coaching in 2014  (Type=Clinic/Hosp MD, third provider) | 364             | 366  |
| R5_C_OTHR2014_10_3   | (Type=Clinic/Hosp/MD, third provider) Recvd Other Service in 2014  | 365             | 367  |
| R5_C_PHYTH2014_11_1  | (Type=Clinic/Hosp/MD, third provider) Recvd Physical Therapy in 2014 (Type=Rehab, first                  | 366             | 368  |
| R5_C_OCCTH2014_11_1  | provider)  Recvd Occupational Therapy in 2014  | 367             | 369  |
| R5_C_SPCHTH2014_11_1 | (Type=Rehab, first provider)  Recvd Speech Therapy in 2014 (Type=Rehab, first                            | 368             | 370  |
| R5_C_MED2014_11_1    | provider) Recvd Medical Procedure in 2014 (Type=Rehab,   | 369             | 371  |
| R5_C_EQUIP2014_11_1  | first provider) Recvd Special Equipment in 2014 (Type=Rehab,   | 370             | 372  |
| R5_C_COUN2014_11_1   | first provider) Recvd Counseling in 2014 (Type=Rehab, first  | 371             | 373  |
| R5_C_GRPTH2014_11_1  | provider)  Recvd Group Therapy in 2014 (Type=Rehab, first  | 372             | 374  |
| R5_C_WRKAS2014_11_1  | provider)  Recvd Work Assessment in 2014 (Type=Rehab,  | 373             | 375  |
|                      | first provider)  | 0.0             | 070  |

| Variable name                 | Variable label   | PUF<br>variable<br>number | Page |
|-------------------------------|--|---------------------------|------|
| R5_C_FNDJOB2014_11_1          | Recvd Help Finding Job in 2014 (Type=Rehab, first provider)                                  | 374                       | 376  |
| R5_C_JOBTRN2014_11_1          | Recvd Job Training in 2014 (Type=Rehab, first provider)                                      | 375                       | 377  |
| R5_C_JOBMD2014_11_1           | Recvd Advice for Modifying Job in 2014 (Type=Rehab, first provider)                          | 376                       | 378  |
| R5_C_JOBCCH2014_11_1          | Recvd Job Coaching in 2014 (Type=Rehab, first provider)                                      | 377                       | 379  |
| R5_C_OTHR2014_11_1            | Recvd Other Service in 2014 (Type=Rehab, first provider)                                     | 378                       | 380  |
| R5_C_PHYTH2014_12_1           | Recvd Physical Therapy in 2014 (Type=Other Medical, first provider)                          | 379                       | 381  |
| R5_C_OCCTH2014_12_1           | Recvd Occupational Therapy in 2014 (Type=Other Medical, first provider)                      | 380                       | 382  |
| R5_C_SPCHTH2014_12_1          | Recvd Speech Therapy in 2014 (Type=Other Medical, first provider)                            | 381                       | 383  |
| R5_C_MED2014_12_1             | Recvd Medical Procedure in 2014 (Type=Other Medical, first provider)                         | 382                       | 384  |
| R5_C_EQUIP2014_12_1           | Recvd Special Equipment in 2014 (Type=Other Medical, first provider)                         | 383                       | 385  |
| R5_C_COUN2014_12_1            | Recvd Counseling in 2014 (Type=Other Medical, first provider)                                | 384                       | 386  |
| R5_C_GRPTH2014_12_1           | Recvd Group Therapy in 2014 (Type=Other Medical, first provider)                             | 385                       | 387  |
| R5_C_WRKAS2014_12_1           | Recvd Work Assessment in 2014 (Type=Other Medical, first provider)                           | 386                       | 388  |
| R5_C_FNDJOB2014_12_1          | Recvd Help Finding Job in 2014 (Type=Other Medical, first provider)                          | 387                       | 389  |
| R5_C_JOBTRN2014_12_1          | Recvd Job Training in 2014 (Type=Other Medical, first provider)                              | 388                       | 390  |
| R5_C_JOBMD2014_12_1           | Recvd Advice for Modifying Job in 2014 (Type=Other Medical, first provider)                  | 389                       | 391  |
| R5_C_JOBCCH2014_12_1          | Recvd Job Coaching in 2014 (Type=Other Medical, first provider)                              | 390                       | 392  |
| R5_C_OTHR2014_12_1            | Recvd Other Service in 2014 (Type=Other Medical, first provider)                             | 391                       | 393  |
| R5_C_PROVUSE2014_01_1         | Usefulness of Services (Type=SVR, first provider)  | 392                       | 394  |
| R5_C_NUMPROVCONT_03_1_PU<br>B | Number Provider Contacts per Year in 2014 (Type=Mental Health, first provider) (Public)      | 393                       | 395  |
| R5_C_PROVUSE2014_03_1         | Usefulness of Services (Type=Mental Health, first provider)                                  | 394                       | 396  |
| R5_C_DURPROVVISIT_03_1_PUB    | Duration 2014 Provider Visit in Hours (Type=Mental Health, first provider) (Public)          | 395                       | 397  |
| R5_C_PROVUSE2014_04_1         | Usefulness of Services (Type=Other, first provider)  | 396                       | 398  |
| R5_C_PROVUSE2014_05_1         | Usefulness of Services (Type=Private, first provider)  | 397                       | 399  |
| R5_C_PROVUSE2014_07_1         | Usefulness of Services (Type=School, first provider)   | 398                       | 400  |
| R5_C_NUMPROVCONT_10_1_PU<br>B | Number Provider Contacts per Year in 2014<br>(Type=Clinic/Hosp/MD, first provider) (Public)  | 399                       | 401  |
| R5_C_PROVUSE2014_10_1         | Usefulness of Services (Type=Clinic/Hosp/MD, first provider)                                 | 400                       | 402  |
| R5_C_DURPROVVISIT_10_1_PUB    | Duration 2014 Provider Visit in Hours<br>(Type=Clinic/Hosp/MD, first provider) (Public)      | 401                       | 403  |
| R5_C_NUMPROVCONT_10_2_PU<br>B | Number Provider Contacts per Year in 2014<br>(Type=Clinic/Hosp/MD, second provider) (Public) | 402                       | 404  |

| Vaviable name              | Voviahla lahal  | PUF<br>variable | Daga       |
|----------------------------|---|-----------------|------------|
| Variable name              | Variable label  | number          | Page       |
| R5_C_PROVUSE2014_10_2      | Usefulness of Services (Type=Clinic/Hosp/MD, second provider)                         | 403             | 405        |
| R5_C_DURPROVVISIT_10_2_PUB | Duration 2014 Provider Visit in Hours (Type=Clinic/Hosp/MD, second provider) (Public) | 404             | 406        |
| R5_C_PROVUSE2014_10_3      | Usefulness of Services (Type=Clinic/Hosp/MD, third provider)                          | 405             | 407        |
| R5 C PROVUSE2014 11 1      | Usefulness of Services (Type=Rehab, first provider)                                   | 406             | 408        |
| R5 C NUMPROVCONT 12 1 PU   | Number Provider Contacts per Year in 2014   | 407             | 409        |
| B                          | (Type=Other Medical, first provider) (Public)   |                 | .00        |
| R5_C_PROVUSE2014_12_1      | Usefulness of Services (Type=Other Medical, first provider)                           | 408             | 410        |
| R5_C_DURPROVVISIT_12_1_PUB | Duration 2014 Provider Visit in Hours (Type=Other Medical, first provider) (Public)   | 409             | 411        |
| R5 I1 I                    | Health During Past 4 Weeks, Imputed   | 410             | 412        |
| R5 I2                      | How Much Limited by Phy Probs in Past 4 Wks   | 411             | 413        |
| R5_I3                      | Difficulty Doing Daily Work b/c of Health   | 412             | 414        |
| R5_I4                      | How Much Bodily Pain in Past 4 Weeks  | 413             | 415        |
| R5_I5                      | How Much Energy Had During Past 4 Weeks   | 414             | 416        |
| R5_I6                      | How Much Phy/Emot Prob Limit Social Activities  | 415             | 417        |
| R5_I7                      | How Much Bothered by Emot Probs in Past 4 Weeks                                       | 416             | 418        |
| R5 I8                      | How Much Emot Probs Keep From Work  | 417             | 419        |
| R5 I9 I                    | Rate Health in General Now, Imputed   | 418             | 420        |
| R5_I10                     | Take Meds for Physical Conditions   | 419             | 421        |
| R5_I11                     | Take Meds for Mental Conditions   | 420             | 422        |
| R5_I12                     | Recvd Treatment for Health Conds at Dr. Office  | 421             | 423        |
| R5_I17B_I                  | Difficulty Seeing with Glasses / Contact Lenses, Imputed                              | 422             | 424        |
| R5_I19_I                   | Use Special Equip b/c of Diff Seeing, Imputed   | 423             | 425        |
| R5_I21_I                   | Difficulty Hearing, Imputed   | 424             | 426        |
| R5_I22_I                   | Able to Hear Normal Conversation, Imputed   | 425             | 427        |
| R5_I23_I                   | Use Special Devices b/c of Diff Hearing, Imputed                                      | 426             | 428        |
| R5_I25_I                   | Difficulty Having Speech Understood, Imputed  | 427             | 429        |
| R5_I26_I                   | Able to Have Speech Understood At All, Imputed  | 428             | 430        |
| R5_I27_I                   | Use Devices b/c of Difficulty Speaking, Imputed                                       | 429             | 431        |
| R5_I29_I                   | Diff Walking Without Assistance, Imputed  | 430             | 432        |
| R5_I30_I                   | Able to Walk Quarter Mile At All, Imputed   | 431             | 433        |
| R5_I31_I                   | Use Special Equip b/c of Diff Walking, Imputed  | 432             | 434        |
| R5_I32_1                   | Use Braces/Crutches b/c of Diff Walking   | 433             | 435        |
| R5_I32_2                   | Use Wheelchair b/c of Diff Walking  | 434             | 436        |
| R5_I34_I                   | Able to Climb 10 Steps At All, Imputed  | 435             | 437        |
| R5_I35_I                   | Difficulty Lifting and Carrying 10 lbs, Imputed                                       | 436             | 438        |
| R5_I36_I                   | Able to Lift or Carry 10 lbs At All, Imputed  | 437             | 439        |
| R5_I37_I                   | Difficulty Using Hands or Fingers, Imputed  | 438             | 440        |
| R5_I38_I                   | Able to Use Hands or Fingers At All, Imputed  | 439             | 441        |
| R5_I39_I                   | Difficulty Reaching Over Head, Imputed  | 440             | 442        |
| R5_I40_I<br>R5_I41_I       | Able to Reach Over Head At All, Imputed Difficulty Standing, Imputed                  | 441<br>442      | 443<br>444 |
| R5  41   1<br>R5  42       | Able to Stand At All, Imputed   | 442             | 444        |
| R5 I43 I                   | Difficulty Stooping, Imputed  | 444             | 446        |
| R5 I44 I                   | Able to Stoop At All, Imputed   | 445             | 447        |
| R5 I45 I                   | Difficulty Getting Around Inside Home, Imputed  | 446             | 448        |
| R5_I46_I                   | Need Help To Get Around Inside Home, Imputed  | 447             | 449        |
| R5 I47 I                   | Difficulty Getting Around Outside Home, Imputed                                       | 448             | 450        |
|                            |   | 1 10            | 100        |

| Variable name            | Variable label  | PUF<br>variable<br>number | Page       |
|--------------------------|---|---------------------------|------------|
|                          | 1 111 111   |                           |            |
| R5_I48_I<br>R5_I49_I     | Need Help To Get Around Outside Home, Imputed Difficulty Getting Into/Out of Bed, Imputed | 449<br>450                | 451<br>452 |
| R5 I50 I                 | Need Help Getting Into/Out of Bed, Imputed  | 450                       | 452        |
| R5_I51_I                 | Difficulty Bathing or Dressing, Imputed   | 451                       | 454        |
| R5 I52 I                 | Need Help To Bathe or Dress, Imputed  | 453                       | 454        |
| R5 I53 I                 | Difficulty Shopping, Imputed  | 454                       | 456        |
| R5 I54 I                 | Need Help to Shop, Imputed  | 455                       | 457        |
| R5 I55 I                 | Difficulty Preparing Own Meals, Imputed   | 456                       | 458        |
| R5 I56 I                 | Need Help to Prepare Meals, Imputed   | 457                       | 459        |
| R5 I57 I                 | Difficulty Eating, Imputed  | 458                       | 460        |
| R5 I58 I                 | Need Help To Eat, Imputed   | 459                       | 461        |
| R5 I59 I                 | Trouble Concentrating, Imputed  | 460                       | 462        |
| R5 I60 I                 | Trouble Coping with Stress, Imputed   | 461                       | 463        |
| R5 I61 I                 | Trouble getting Along With People, Imputed  | 462                       | 464        |
| R5 C EQUIPFUNCLIM I      | Uses Equip/Device for Functional/Sensory  | 463                       | 465        |
|                          | Limitation, Imputed   |                           |            |
| R5 C PCS8TOT I           | SF8 Physical Summary Score, Imputed   | 464                       | 466        |
| R5 C MCS8TOT I           | SF8 Mental Summary Score, Imputed   | 465                       | 467        |
| R5_CAGESCORE_INDICATOR_I | CAGE Alcohol Score, Imputed   | 466                       | 468        |
| R5_J8                    | No Current Health Insurance   | 467                       | 469        |
| R5_J10                   | Covered by a Health Insurance in 2014   | 468                       | 470        |
| R5_J11_1                 | Had Medicaid in 2014  | 469                       | 471        |
| R5_J11_2                 | Had Medicare in 2014  | 470                       | 472        |
| R5_J11_7                 | Had Private Insur Thru Employer in 2014   | 471                       | 473        |
| R5_J11_8                 | Had Private Insur Thru Spouse/Partner/Parent in 2014                                      | 472                       | 474        |
| R5_J11_9                 | Had Insurance Paid by SP/Family in 2014   | 473                       | 475        |
| R5_J11_10_PUB            | Had other health coverage in 2014 (Public)  | 474                       | 476        |
| R5_C_CURMEDICARE         | Currently Covered by Medicare   | 475                       | 477        |
| R5_C_CURMEDICAID         | Currently Covered by Medicaid   | 476                       | 478        |
| R5_C_CURMILINSUR         | Currently Covered by Military Insurance   | 477                       | 479        |
| R5_C_CURPRIVEMP          | Currently Covered by Priv Insurance Thru Employer   | 478                       | 480        |
| R5_C_CURPRIVSP           | Currently Covered by Priv Insurance thru Spouse   | 479                       | 481        |
| R5_C_CURPRIVSELF         | Currently Covered by Priv Insurance Thru Self   | 480                       | 482        |
| R5_C_CUROTHERINSUR       | Currently Covered by Other Insurance  | 481                       | 483        |
| R5_C_CURNOINSUR          | Currently No Insurance  | 482                       | 484        |
| R5_INCSOURCE1_PUB        | Recvd Inc from Priv Dis, Work Comp, or Unemploy<br>Last Month (Public)                    | 483                       | 485        |
| R5_INCSOURCE2_PUB        | Recvd Inc from Vet Ben or Public Assis Last Month (Public)                                | 484                       | 486        |
| R5_INCSOURCE3_PUB        | Recvd Inc from Priv Pension Last Month (Public)   | 485                       | 487        |
| R5_INCSOURCE4_PUB        | Recvd Inc from Other on Reg or Non-Reg Basis<br>Last Month (Public)                       | 486                       | 488        |
| R5_INCSOURCE5_PUB        | Recvd Inc from Food Stamps Last Month (Public)  | 487                       | 489        |
| R5_INCSOURCE6_PUB        | Recvd Housing, Energy, Food, or Other Gov Assis Last Month (Public)                       | 488                       | 490        |
| R5_INCSOURCE7_PUB        | Recvd Inc From Social Security Last Month (Public)  | 489                       | 491        |
| R5_C_LSTMNTHPAY_PUB      | Last Month Pay, Pre-Tax (Public)  | 490                       | 492        |
| R5_C_TOTGOVCASHBEN_PUB   | Total Government Cash Benefits Recvd (Public)   | 491                       | 493        |
| R5_C_TOTNONCASHBEN_PUB   | Total Non-Cash Benefits Recvd (Public)  | 492                       | 494        |
| R5_L1_I                  | Ethnic Background, Imputed  | 493                       | 495        |
| R5_L3_I_PUB              | Highest Year/Grade Finished in School (Public)  | 494                       | 496        |
| R5_L4_PUB                | Highest Year/Grade Finished in School, Father (Public)                                    | 495                       | 497        |

| Variable name                 | Variable label  | PUF<br>variable<br>number | Page |
|-------------------------------|---|---------------------------|------|
|                               |   |                           |      |
| R5_L5_PUB                     | Highest Year/Grade Finished in School, Mother (Public)  | 496                       | 498  |
| R5 L8 I PUB                   | Marital Status (Public)   | 497                       | 499  |
| R5 L11 I PUB                  | Living Situation (Public)   | 498                       | 500  |
| R5 L12 PUB                    | Type of Place Live (Public)   | 499                       | 501  |
| R5 L15                        | Live in Place for People With Disabilities  | 500                       | 502  |
| R5_C_COHAB_I                  | Cohabitation Status, Imputed  | 501                       | 503  |
| R5_C_RACE_I_PUB               | Race, Imputed (Public)  | 502                       | 504  |
| R5_C_BMI_CAT_I                | Body Mass Index Categories, Imputation Flag   | 503                       | 505  |
| R5_C_HHSIZE_PUB               | Household Size (Public)   | 504                       | 506  |
| R5_C_NUMCHILDHH_PUB           | Number of Children in Household (Public)  | 505                       | 507  |
| R5_C_NUMOWNCHILDHH_PUB        | Number of Own Children in Household (Public)  | 506                       | 508  |
| R5_C_NUMNONOWNCHILDHH_P<br>UB | Number of Non-Own Children in Household (Public)  | 507                       | 509  |
| R5_C_NUMOWNCHILDOHH_PUB       | Number of Own Children Outside of Household (Public)  | 508                       | 510  |
| R5_C_NUMOWNCHILD_PUB          | Number of Own Children (Public)   | 509                       | 511  |
| R5_C_NUMADULTHH_PUB           | Number of Adults in Household (Public)  | 510                       | 512  |
| R5_C_FEDPOVERTYLEVEL_CAT1     | Federal Poverty Level Categories, Imputed   | 511                       | 513  |
| R5_C_HHINC2014_PUB            | 2014 Household Income (Public)  | 512                       | 516  |
| R5_N_TOTSSBENLASTMNTH_PU<br>B | Total SSI and SSDI payment last month (Public)  | 513                       | 517  |
| R5_N_BENSTATATINT2            | Beneficiary status at Interview, if missing then at samp info used  | 514                       | 518  |
| R5_N_DEPENLASTMNTH_PUB        | SSDI dependent benefit payment amount last month (Public)   | 515                       | 519  |
| R5_N_MTHSEARLENT_PUB          | Months Since Earliest SSI or SSDI Entitlement Date (Public)   | 516                       | 520  |
| R5_N_MTHSRECENT_PUB           | Months since start of most recent SSI and/or SSDI spell of eligibility (public) (From administrative records) | 517                       | 521  |
| R5_N_PIAATINT_PUB             | Primary Insurance Amount (PIA) (Public)   | 518                       | 522  |
| R5_N_SSDILASTMNTH_PUB         | SSDI payment last month (Public)  | 519                       | 523  |
| R5_N_SSDINOMCR_ATINT          | SSDI no Medicare at Interview   | 520                       | 524  |
| R5_N_SSILASTMNTH_PUB          | State and federal SSI payment last month (Public)   | 521                       | 525  |
| R5_N_TTWPARTEVER              | TTW participant ever  | 522                       | 526  |
| R5_N_DAC                      | Disabled Adult Child  | 523                       | 527  |
| R5_N_REPPAYEE                 | Representative Payee  | 524                       | 528  |
| R5_N_IMP_PSYCH                | Psychiatric impairment  | 525                       | 529  |
| R5_N_IMP_MUSC                 | Musculoskeletal impairment  | 526                       | 530  |
| R5_N_IMP_CIRC                 | Circulatory impairment  | 527                       | 531  |
| R5_N_IMP_ENDO                 | Endocrine impairment  | 528                       | 532  |
| R5_N_IMP_ID                   | Intellectual disability   | 529                       | 533  |
| R5_N_IMP_NEO                  | Neoplasm  | 530                       | 534  |
| R5_N_IMP_NERV                 | Nervous system impairment   | 531                       | 535  |
| R5_N_IMP_RESP                 | Respiratory impairment  | 532                       | 536  |
| R5_N_IMP_SENS                 | Sensory impairment  | 533                       | 537  |
| R5_N_IMP_INJ                  | Injury or poisoning   | 534                       | 538  |
| R5_N_IMP_OTHER                | Other impairment  | 535                       | 539  |
| R5_N_IMP_MISSING              | Missing impairment  | 536                       | 540  |

# INDEX OF NBS PUBLIC USE FILE VARIABLES IN ALPHABETICAL ORDER

| Variable name        | Variable label  | PUF<br>variable | Page |
|----------------------|---|-----------------|------|
|                      |   | number          | Page |
| R5_A_PSU_PUB         | Analytical PSU scrambled (Public)   | 9               | 11   |
| R5_A_STRATA          | Analytical Strata   | 8               | 10   |
| R5_B1                | Limited b/c of Phys/Mental Condition  | 11              | 13   |
| R5_B23_2             | Access Internet   | 13              | 15   |
| R5_B23_3             | Used Computer to Access Information   | 14              | 16   |
| R5_B24_I             | Currently Working, Imputed  | 15              | 17   |
| R5_B25_A             | Not Working b/c Phys/Mental Condition   | 16              | 18   |
| R5_B25_B             | Not Working b/c Can't Find Job Qualified For  | 17              | 19   |
| R5_B25_C             | Not Working b/c Transportation Problem  | 18              | 20   |
| R5_B25_D             | Not Working b/c Caring for Someone  | 19              | 21   |
| R5_B25_F             | Not Working b/c Can't Find Job Want   | 20              | 22   |
| R5_B25_G             | Not working b/c Finishing School  | 21              | 23   |
| R5_B25_H             | Not working b/c Workplaces Not Accessible   | 22              | 24   |
| R5_B25_I             | Not Working b/c Lose Benefits   | 23              | 25   |
| R5 B25 J             | Not Working b/c Discouraging  | 24              | 26   |
| R5 B25 L             | Not Working b/c Others Don't Think Can Work   | 25              | 27   |
| R5 B25 M             | Not working b/c Employers Won't Give Chance   | 26              | 28   |
| R5 B25 N             | Not Working b/c Can't find a job/job market is bad  | 27              | 29   |
| R5 B25 O             | Not Working b/c Lack skills   | 28              | 30   |
| R5 B25 P             | Not Working b/c no Special Equipment or Devices   | 29              | 31   |
| R5 B25 Q             | Not Working b/c no Personal Assistance  | 30              | 32   |
| R5 B26               | Other Reasons Not Currently Working   | 31              | 33   |
| R5 B28               | Looked for Work in Last 4 Weeks   | 32              | 34   |
| R5 B28A              | Looking for Part or Full Time Work  | 33              | 35   |
| R5 B29 1A            | Received Any Job Offers within the Past 4 Weeks   | 43              | 45   |
| R5_B29_7_A           | Unable to Find Job b/c no Special Equipment or  | 44              | 46   |
|                      | Devices   |                 |      |
| R5 B29 7 B           | Unable to Find Job b/c no Personal Assistance   | 45              | 47   |
| R5_B29_7_C           | Unable to Find Job b/c no Help Caring for Others  | 46              | 48   |
| R5 B29 7 D           | Unable to Find Job b/c no Reliable Transportation   | 47              | 49   |
| R5_B29_7_E           | Unable to Find Job b/c Jobs Do Not Have Flexible Schedule                                 | 48              | 50   |
| R5 B29 7 F           | Unable to Find Job b/c no Jobs Qualified for  | 49              | 51   |
| R5 B29 7 G           | Unable to Find Job b/c Jobs Do Not Pay Enough   | 50              | 52   |
| R5_B29_7_H           | Unable to Find Job b/c Employers Won't Give<br>Chance to Show Can Work                    | 51              | 53   |
| R5_B29_7_I           | Unable to Find Job b/c no Health Insurance<br>Benefits                                    | 52              | 54   |
| R5 B29 7 J           | Unable to Find Job b/c Would Lose Benefits  | 53              | 55   |
| R5_B29_7_K           | Unable to Find Job for Other Reason   | 54              | 56   |
| R5 B29 A             | Contacted Unemploy Office to Look For Work  | 34              | 36   |
| R5 B29 B             | Contacted Friends/Rels to Look For Work   | 35              | 37   |
| R5 B29 C             | Looked at Ads to Look For Work  | 36              | 38   |
| R5 B29 D             | Contacted State VR to Look For Work   | 37              | 39   |
| R5 B29 E             | Contacted Indep Living Center to Look For Work  | 38              | 40   |
| R5_B29_E<br>R5_B29_F | Contacted Indep Living Center to Look For Work  Contacted Employ Agency to Look For Work  | 39              | 41   |
|                      | Contacted Employ Agency to Look For Work  Contact a former employer in person, by mail or | 40              | 41   |
| R5_B29_F1            |   | 40              | 42   |
| P5 R20 C             | email, or by phone  | //1             | 42   |
| R5_B29_G             | Contacted Employers to Look For Work  | 41<br>42        | 43   |
| R5_B29_H             | Did Something Else to Look For Work   |                 | 44   |
| R5_B3                | Limited by Other Phys/Mental Conditions   | 12              | 14   |

|                            |   | PUF<br>variable |      |
|----------------------------|---|-----------------|------|
| Variable name              | Variable label  | number          | Page |
| R5 B30                     | Worked in 2014  | 55              | 57   |
| R5 B30 B                   | Worked For Pay Since Receiving Disability Benefits                                  | 56              | 58   |
| R5 B37                     | Goals Include Working   | 57              | 59   |
| R5 B37A                    | Goals Include Stop Receiving Benefits   | 58              | 60   |
| R5 B38                     | Ever Discuss Work Goals   | 59              | 61   |
| R5 B39                     | Who Discuss Work Goals w/ Most  | 60              | 62   |
| R5_B40                     | Person Discuss Goals w/ Most Thinks Work Should be Goal                             | 61              | 63   |
| R5 B41                     | Discuss Work Goals With Someone Else  | 62              | 64   |
| R5 B42                     | Who Else Discuss Work Goals w/ (Second Person)                                      | 63              | 65   |
| R5_B43                     | Second Person Discuss Goals w/ Thinks Work Should Be Goal                           | 64              | 66   |
| R5 B44                     | Discuss Work Goals With Anyone Else   | 65              | 67   |
| R5 B45                     | Who Else Discuss Work Goals w/ (Third Person)                                       | 66              | 68   |
| R5_B46                     | Third Person Discuss Goals w/ Thinks Work Should                                    | 67              | 69   |
| DE D47 A                   | Be Goal   |                 | 70   |
| R5_B47_A                   | See Working for Pay Next Year   | 68              | 70   |
| R5_B47_B                   | See Working to Stop Benefits  | 69              | 71   |
| R5_B47_C                   | See Working for Pay Next Five Years   | 70              | 72   |
| R5_B47_D                   | See Working to Stop Benefits Next Five Years  | 71              | 73   |
| R5_C_ADULTCHILD_ONSET_I    | Adult/Child Onset of Disability, Imputed  | 73              | 75   |
| R5_C_BMI_CAT_I             | Body Mass Index Categories, Imputation Flag   | 503             | 505  |
| R5_C_COHAB_I               | Cohabitation Status, Imputed  | 501             | 503  |
| R5_C_COUN2014              | Received Counseling in 2014   | 244             | 246  |
| R5_C_COUN2014_01_1         | Recvd Counseling in 2014 (Type=SVR, first   | 267             | 269  |
| R5_C_COUN2014_03_1         | provider)  Recvd Counseling in 2014 (Type=Mental Health,                            | 280             | 282  |
| R5_C_COUN2014_04_1         | first provider)  Recvd Counseling in 2014 (Type=Other, first provider)              | 293             | 295  |
| R5_C_COUN2014_05_1         | Recvd Counseling in 2014 (Type=Private, first provider)                             | 306             | 308  |
| R5_C_COUN2014_07_1         | Recvd Counseling in 2014 (Type=School, first provider)                              | 319             | 321  |
| R5_C_COUN2014_10_1         | Recvd Counseling in 2014 (Type=Clinic/Hosp/MD, first provider)                      | 332             | 334  |
| R5_C_COUN2014_10_2         | Recvd Counseling in 2014 (Type=Clinic/Hosp/MD, second provider)                     | 345             | 347  |
| R5_C_COUN2014_10_3         | Recvd Counseling in 2014 (Type=Clinic/Hosp/MD, third provider)                      | 358             | 360  |
| R5_C_COUN2014_11_1         | Recvd Counseling in 2014 (Type=Rehab, first provider)                               | 371             | 373  |
| R5_C_COUN2014_12_1         | Recvd Counseling in 2014 (Type=Other Medical, first provider)                       | 384             | 386  |
| R5_C_CURMEDICAID           | Currently Covered by Medicaid   | 476             | 478  |
| R5_C_CURMEDICARE           | Currently Covered by Medicare   | 475             | 477  |
| R5_C_CURMILINSUR           | Currently Covered by Military Insurance   | 477             | 479  |
| R5_C_CURNOINSUR            | Currently No Insurance  | 482             | 484  |
| R5_C_CUROTHERINSUR         | Currently Covered by Other Insurance  | 481             | 483  |
| R5_C_CURPRIVEMP            | Currently Covered by Priv Insurance Thru Employer                                   | 478             | 480  |
| R5_C_CURPRIVSELF           | Currently Covered by Priv Insurance Thru Self                                       | 480             | 482  |
| R5_C_CURPRIVSP             | Currently Covered by Priv Insurance thru Spouse                                     | 479             | 481  |
| R5_C_DURPROVVISIT_03_1_PUB | Duration 2014 Provider Visit in Hours (Type=Mental Health, first provider) (Public) | 395             | 397  |

|                            |  | PUF                |      |
|----------------------------|--|--------------------|------|
| Variable name              | Variable label   | variable<br>number | Page |
|                            |  |                    |      |
| R5_C_DURPROVVISIT_10_1_PUB | Duration 2014 Provider Visit in Hours (Type=Clinic/Hosp/MD, first provider) (Public) | 401                | 403  |
| R5 C DURPROVVISIT 10 2 PUB | Duration 2014 Provider Visit in Hours  | 404                | 406  |
|                            | (Type=Clinic/Hosp/MD, second provider) (Public)                                      |                    |      |
| R5_C_DURPROVVISIT_12_1_PUB | Duration 2014 Provider Visit in Hours (Type=Other                                    | 409                | 411  |
|                            | Medical, first provider) (Public)  |                    |      |
| R5_C_EMPPROVUNKWN          | Employment/Training Provider Type Unknown  | 219                | 221  |
| R5_C_EMPUNKWN2014          | Unknown Employment/Training Provider in 2014   | 236                | 238  |
| R5_C_EQUIP2014             | Received Special Equipment in 2014   | 243                | 245  |
| R5_C_EQUIP2014_01_1        | Recvd Special Equipment in 2014 (Type=SVR, first provider)                           | 266                | 268  |
| R5_C_EQUIP2014_03_1        | Recvd Special Equipment in 2014 (Type=Mental Health, first provider)                 | 279                | 281  |
| R5_C_EQUIP2014_04_1        | Recvd Special Equipment in 2014 (Type=Other, first provider)                         | 292                | 294  |
| R5_C_EQUIP2014_05_1        | Recvd Special Equipment in 2014 (Type=Private, first provider)                       | 305                | 307  |
| R5_C_EQUIP2014_07_1        | Recvd Special Equipment in 2014 (Type=School, first provider)                        | 318                | 320  |
| R5_C_EQUIP2014_10_1        | Recvd Special Equipment in 2014  | 331                | 333  |
|                            | (Type=Clinic/Hosp/MD, first provider)  |                    |      |
| R5_C_EQUIP2014_10_2        | Recvd Special Equipment in 2014 (Type=Clinic/Hosp/MD, second provider)               | 344                | 346  |
| R5_C_EQUIP2014_10_3        | Recvd Special Equipment in 2014 (Type=Clinic/Hosp/MD, third provider)                | 357                | 359  |
| R5_C_EQUIP2014_11_1        | Recvd Special Equipment in 2014 (Type=Rehab,   | 370                | 372  |
| NO_O_L&OII 2014_11_1       | first provider)  | 070                | 012  |
| R5_C_EQUIP2014_12_1        | Recvd Special Equipment in 2014 (Type=Other Medical, first provider)                 | 383                | 385  |
| R5_C_EQUIPFUNCLIM_I        | Uses Equip/Device for Functional/Sensory<br>Limitation, Imputed                      | 463                | 465  |
| R5 C EVRUSECLINIC          | Ever Used Clinic/Hospital/MD   | 216                | 218  |
| R5_C_EVRUSEDSERV           | Ever Used Any Service  | 221                | 223  |
| R5_C_EVRUSEEMPLOY          | Ever Used Employment Services  | 222                | 224  |
| R5_C_EVRUSEOSTAT           | Ever Used Other State Services   | 211                | 213  |
| R5_C_EVRUSEOTH             | Ever Used Other Provider Type Services   | 213                | 215  |
| R5_C_EVRUSEOTHMED          | Ever used Other Medical/Mental Health Provider                                       | 218                | 220  |
| R5_C_EVRUSEPRIV            | Ever Used Private Business Services  | 212                | 214  |
| R5_C_EVRUSEREHAB           | Ever Used Rehab Center   | 217                | 219  |
| R5_C_EVRUSESCHOOL          | Ever Used School Services  | 214                | 216  |
| R5_C_EVRUSESMENH           | Ever Used State Mental Health Services   | 210                | 212  |
| R5_C_EVRUSESVR             | Ever Used State VR for Services  | 208                | 210  |
| R5_C_EVRUSEUNEMPLY         | Ever Used Employ/ Unemploy Services  | 215                | 217  |
| R5_C_EVRUSEWEL             | Ever Used State Welfare Services   | 209                | 211  |
| R5_C_EVRWORKED             | Ever Worked for Pay  | 75                 | 77   |
| R5_C_FEDPOVERTYLEVEL_CAT1  | Federal Poverty Level Categories, Imputed  | 511                | 513  |
| R5_C_FINDJOB2014           | Received Help Finding Job in 2014  | 247                | 249  |
| R5_C_FNDJOB2014_01_1       | Recvd Help Finding Job in 2014 (Type=SVR, first provider)                            | 270                | 272  |
| R5_C_FNDJOB2014_03_1       | Recvd Help Finding Job in 2014 (Type=Mental Health, first provider)                  | 283                | 285  |
| R5_C_FNDJOB2014_04_1       | Recvd Help Finding Job in 2014 (Type=Other, first provider)                          | 296                | 298  |
| R5_C_FNDJOB2014_05_1       | Recvd Help Finding Job in 2014 (Type=Private, first provider)                        | 309                | 311  |

|                      |   | PUF<br>variable |      |
|----------------------|---|-----------------|------|
| Variable name        | Variable label  | number          | Page |
| R5_C_FNDJOB2014_07_1 | Recvd Help Finding Job in 2014 (Type=School, first provider)            | 322             | 324  |
| R5_C_FNDJOB2014_10_1 | Recvd Help Finding Job in 2014<br>(Type=Clinic/Hosp/MD, first provider) | 335             | 337  |
| R5_C_FNDJOB2014_10_2 | Recvd Help Finding Job in 2014 (Type=Clinic/Hosp/MD, second provider)   | 348             | 350  |
| R5_C_FNDJOB2014_10_3 | Recvd Help Finding Job in 2014<br>(Type=Clinic/Hosp/MD, third provider) | 361             | 363  |
| R5_C_FNDJOB2014_11_1 | Recvd Help Finding Job in 2014 (Type=Rehab, first provider)             | 374             | 376  |
| R5_C_FNDJOB2014_12_1 | Recvd Help Finding Job in 2014 (Type=Other Medical, first provider)     | 387             | 389  |
| R5 C GRPTH2014       | Received Group Therapy in 2014  | 245             | 247  |
| R5_C_GRPTH2014_01_1  | Recvd Group Therapy in 2014 (Type=SVR, first provider)                  | 268             | 270  |
| R5_C_GRPTH2014_03_1  | Recvd Group Therapy in 2014 (Type=Mental Health, first provider)        | 281             | 283  |
| R5_C_GRPTH2014_04_1  | Recvd Group Therapy in 2014 (Type=Other, first provider)                | 294             | 296  |
| R5_C_GRPTH2014_05_1  | Recvd Group Therapy in 2014 (Type=Private, first provider)              | 307             | 309  |
| R5_C_GRPTH2014_07_1  | Recvd Group Therapy in 2014 (Type=School, first provider)               | 320             | 322  |
| R5_C_GRPTH2014_10_1  | Recvd Group Therapy in 2014<br>(Type=Clinic/Hosp/MD, first provider)    | 333             | 335  |
| R5_C_GRPTH2014_10_2  | Recvd Group Therapy in 2014 (Type=Clinic/Hosp/MD, second provider)      | 346             | 348  |
| R5_C_GRPTH2014_10_3  | Recvd Group Therapy in 2014 (Type=Clinic/Hosp/MD, third provider)       | 359             | 361  |
| R5_C_GRPTH2014_11_1  | Recvd Group Therapy in 2014 (Type=Rehab, first provider)                | 372             | 374  |
| R5_C_GRPTH2014_12_1  | Recvd Group Therapy in 2014 (Type=Other Medical, first provider)        | 385             | 387  |
| R5 C HHINC2014 PUB   | 2014 Household Income (Public)  | 512             | 516  |
| R5 C HHSIZE PUB      | Household Size (Public)   | 504             | 506  |
| R5_C_INTAGE_PUB      | Age at Interview (Public)   | 4               | 6    |
| R5_C_JOBCCH2014      | Received Job Coaching in 2014   | 250             | 252  |
| R5_C_JOBCCH2014_01_1 | Recvd Job Coaching in 2014 (Type=SVR, first provider)                   | 273             | 275  |
| R5_C_JOBCCH2014_03_1 | Recvd Job Coaching in 2014 (Type=Mental Health, first provider)         | 286             | 288  |
| R5_C_JOBCCH2014_04_1 | Recvd Job Coaching in 2014 (Type=Other, first provider)                 | 299             | 301  |
| R5_C_JOBCCH2014_05_1 | Recvd Job Coaching in 2014 (Type=Private, first provider)               | 312             | 314  |
| R5_C_JOBCCH2014_07_1 | Recvd Job Coaching in 2014 (Type=School, first provider)                | 325             | 327  |
| R5_C_JOBCCH2014_10_1 | Recvd Job Coaching in 2014<br>(Type=Clinic/Hosp/MD, first provider)     | 338             | 340  |
| R5_C_JOBCCH2014_10_2 | Recvd Job Coaching in 2014<br>(Type=Clinic/Hosp/MD, second provider)    | 351             | 353  |
| R5_C_JOBCCH2014_10_3 | Recvd Job Coaching in 2014 (Type=Clinic/Hosp/MD, third provider)        | 364             | 366  |
| R5_C_JOBCCH2014_11_1 | Recvd Job Coaching in 2014 (Type=Rehab, first provider)                 | 377             | 379  |

|                                  |   | PUF<br>variable |      |
|----------------------------------|---|-----------------|------|
| Variable name                    | Variable label  | number          | Page |
| R5_C_JOBCCH2014_12_1             | Recvd Job Coaching in 2014 (Type=Other Medical, first provider)               | 390             | 392  |
| R5_C_JOBMD2014_01_1              | Recvd Advice for Modifying Job in 2014 (Type=SVR, first provider)             | 272             | 274  |
| R5_C_JOBMD2014_03_1              | Recvd Advice for Modifying Job in 2014 (Type=Mental Health, first provider)   | 285             | 287  |
| R5_C_JOBMD2014_04_1              | Recvd Advice for Modifying Job in 2014 (Type=Other, first provider)           | 298             | 300  |
| R5_C_JOBMD2014_05_1              | Recvd Advice for Modifying Job in 2014 (Type=Private, first provider)         | 311             | 313  |
| R5_C_JOBMD2014_07_1              | Recvd Advice for Modifying Job in 2014 (Type=School, first provider)          | 324             | 326  |
| R5_C_JOBMD2014_10_1              | Recvd Advice for Modifying Job in 2014 (Type=Clinic/Hosp/MD, first provider)  | 337             | 339  |
| R5_C_JOBMD2014_10_2              | Recvd Advice for Modifying Job in 2014 (Type=Clinic/Hosp/MD, second provider) | 350             | 352  |
| R5_C_JOBMD2014_10_3              | Recvd Advice for Modifying Job in 2014 (Type=Clinic/Hosp/MD, third provider)  | 363             | 365  |
| R5_C_JOBMD2014_11_1              | Recvd Advice for Modifying Job in 2014 (Type=Rehab, first provider)           | 376             | 378  |
| R5_C_JOBMD2014_12_1              | Recvd Advice for Modifying Job in 2014 (Type=Other Medical, first provider)   | 389             | 391  |
| R5 C JOBMOD2014                  | Received Advice for Modifying Job in 2014                                     | 249             | 251  |
| R5 C JOBTRN2014                  | Received Job Training in 2014   | 248             | 250  |
| R5_C_JOBTRN2014_01_1             | Recvd Job Training in 2014 (Type=SVR, first provider)                         | 271             | 273  |
| R5_C_JOBTRN2014_03_1             | Recvd Job Training in 2014 (Type=Mental Health, first provider)               | 284             | 286  |
| R5_C_JOBTRN2014_04_1             | Recvd Job Training in 2014 (Type=Other, first provider)                       | 297             | 299  |
| R5_C_JOBTRN2014_05_1             | Recvd Job Training in 2014 (Type=Private, first provider)                     | 310             | 312  |
| R5_C_JOBTRN2014_07_1             | Recvd Job Training in 2014 (Type=School, first provider)                      | 323             | 325  |
| R5_C_JOBTRN2014_10_1             | Recvd Job Training in 2014 (Type=Clinic/Hosp/MD, first provider)              | 336             | 338  |
| R5_C_JOBTRN2014_10_2             | Recvd Job Training in 2014 (Type=Clinic/Hosp/MD, second provider)             | 349             | 351  |
| R5_C_JOBTRN2014_10_3             | Recvd Job Training in 2014 (Type=Clinic/Hosp/MD, third provider)              | 362             | 364  |
| R5_C_JOBTRN2014_11_1             | Recvd Job Training in 2014 (Type=Rehab, first provider)                       | 375             | 377  |
| R5_C_JOBTRN2014_12_1             | Recvd Job Training in 2014 (Type=Other Medical, first provider)               | 388             | 390  |
| R5_C_LSTMNTHPAY_PUB              | Last Month Pay, Pre-Tax (Public)  | 490             | 492  |
| R5_C_MAINCONCOLDIAGGRP_I_<br>PUB | Main Condition Diagnosis Group Collapsed (Code 1), Imputed (Public)           | 72              | 74   |
| R5_C_MAINCURJOBNAICS_PUB         | Current Industry, Main Job, NAICS Code (Public)                               | 122             | 124  |
| R5_C_MAINCURJOBREPSSA_PUB        | Weeks to Report Current Main Job to SSA (Public)                              | 125             | 127  |
| R5_C_MAINCURJOBSOC_PUB           | Current Occupation, SOC Code (Public)   | 121             | 123  |
| R5 C MAINJOB2014NAICS PUB        | 2014 Job Industry, NAICS Code (Public)  | 159             | 161  |
| R5_C_MAINJOB2014SOC_PUB          | 2014 Occupation, SOC Code (Public)  | 158             | 160  |
| R5_C_MAINJOBMNTHPAY2014_P<br>UB  | Monthly Pay 2014 Main Job, pre-tax (Public)                                   | 160             | 162  |
| R5_C_MCS8TOT_I                   | SF8 Mental Summary Score, Imputed   | 465             | 467  |

| Variable name                                   | Variable label  | PUF<br>variable<br>number | Page       |
|---|---|---------------------------|------------|
|   |   | 265                       | 267        |
| R5_C_MED2014_01_1                               | Recvd Medical Procedure in 2014 (Type=SVR, first provider)                                  | 203                       | 207        |
| R5_C_MED2014_03_1                               | Recvd Medical Procedure in 2014 (Type=Mental  | 278                       | 280        |
|   | Health, first provider)   |                           |            |
| R5_C_MED2014_04_1                               | Recvd Medical Procedure in 2014 (Type=Other,  | 291                       | 293        |
|   | first provider)   |                           |            |
| R5_C_MED2014_05_1                               | Recvd Medical Procedure in 2014 (Type=Private, first provider)                              | 304                       | 306        |
| R5_C_MED2014_07_1                               | Recvd Medical Procedure in 2014 (Type=School,   | 317                       | 319        |
| 110_0_MEB2011_07_1                              | first provider)   | 011                       | 010        |
| R5_C_MED2014_10_1                               | Recvd Medical Procedure in 2014   | 330                       | 332        |
|   | (Type=Clinic/Hosp/MD, first provider)   |                           |            |
| R5_C_MED2014_10_2                               | Recvd Medical Procedure in 2014   | 343                       | 345        |
| DE 0 MED0044 40 0                               | (Type=Clinic/Hosp/MD, second provider)  | 250                       | 050        |
| R5_C_MED2014_10_3                               | Recvd Medical Procedure in 2014 (Type=Clinic/Hosp/MD, third provider)                       | 356                       | 358        |
| R5 C MED2014 11 1                               | Recvd Medical Procedure in 2014 (Type=Rehab,  | 369                       | 371        |
| NO_O_MEB2011_11_1                               | first provider)   | 000                       | 071        |
| R5_C_MED2014_12_1                               | Recvd Medical Procedure in 2014 (Type=Other   | 382                       | 384        |
|   | Medical, first provider)  |                           |            |
| R5_C_MEDPROC2014                                | Received Medical Procedure in 2014  | 242                       | 244        |
| R5_C_MEDPROVUNKWN                               | Medical/Mental Health Provider Type Unknown   | 220                       | 222        |
| R5_C_MEDUNKWN2014                               | Unknown Medical/Mental Health Provider in 2014  | 237                       | 239        |
| R5_C_MNTHSMAIN2014JOB                           | Months at 2014 Main Job   | 161                       | 163        |
| R5_C_MNTHSMAINCURJOB_PUB<br>R5_C_NUMADULTHH_PUB | Months at Current Main Job (Public)  Number of Adults in Household (Public)                 | 124<br>510                | 126<br>512 |
| R5 C NUMCHILDHH PUB                             | Number of Children in Household (Public)  | 505                       | 507        |
| R5 C NUMNONOWNCHILDHH P                         | Number of Non-Own Children in Household (Public)  | 507                       | 509        |
| UB  | rambol of their own ofmaton in Floudonicia (Fubilo)   | 001                       | 000        |
| R5_C_NUMOWNCHILD_PUB                            | Number of Own Children (Public)   | 509                       | 511        |
| R5_C_NUMOWNCHILDHH_PUB                          | Number of Own Children in Household (Public)  | 506                       | 508        |
| R5_C_NUMOWNCHILDOHH_PUB                         | Number of Own Children Outside of Household (Public)  | 508                       | 510        |
| R5_C_NUMPROV2014_PUB                            | Number Providers Used in 2014 (Public)  | 223                       | 225        |
| R5_C_NUMPROVCONT_03_1_PU                        | Number Provider Contacts per Year in 2014   | 393                       | 395        |
| B BS O NUMBEROVIOLIT 40 4 BU                    | (Type=Mental Health, first provider) (Public)   | 200                       | 404        |
| R5_C_NUMPROVCONT_10_1_PU<br>B                   | Number Provider Contacts per Year in 2014<br>(Type=Clinic/Hosp/MD, first provider) (Public) | 399                       | 401        |
| R5 C NUMPROVCONT 10 2 PU                        | Number Provider Contacts per Year in 2014   | 402                       | 404        |
| B   | (Type=Clinic/Hosp/MD, second provider) (Public)   | 102                       | 101        |
| R5 C NUMPROVCONT 12 1 PU                        | Number Provider Contacts per Year in 2014   | 407                       | 409        |
| В   | (Type=Other Medical, first provider) (Public)   |                           |            |
| R5_C_NUMPROVEVUSED_PUB                          | Number Providers Ever Used (Public)   | 224                       | 226        |
| R5_C_OCCTH2014_01_1                             | Recvd Occupational Therapy in 2014 (Type=SVR,   | 263                       | 265        |
| DE C OCCTU2014 02 1                             | first provider)   | 276                       | 270        |
| R5_C_OCCTH2014_03_1                             | Recvd Occupational Therapy in 2014 (Type=Mental Health, first provider)                     | 276                       | 278        |
| R5_C_OCCTH2014_04_1                             | Recvd Occupational Therapy in 2014 (Type=Other,   | 289                       | 291        |
|   | first provider)   |                           |            |
| R5_C_OCCTH2014_05_1                             | Recvd Occupational Therapy in 2014  | 302                       | 304        |
|   | (Type=Private, first provider)  |                           |            |
| R5_C_OCCTH2014_07_1                             | Recvd Occupational Therapy in 2014  | 315                       | 317        |
| R5_C_OCCTH2014_10_1                             | (Type=School, first provider) Recvd Occupational Therapy in 2014                            | 328                       | 330        |
|   | (Type=Clinic/Hosp/MD, first provider)   | 020                       |            |

| Variable name          | Variable label  | PUF<br>variable | Dane |
|------------------------|---|-----------------|------|
| Variable name          | Variable label  | number          | Page |
| R5_C_OCCTH2014_10_2    | Recvd Occupational Therapy in 2014 (Type=Clinic/Hosp/MD, second provider)                                   | 341             | 343  |
| R5_C_OCCTH2014_10_3    | Recvd Occupational Therapy in 2014 (Type=Clinic/Hosp/MD, third provider)                                    | 354             | 356  |
| R5_C_OCCTH2014_11_1    | Recvd Occupational Therapy in 2014<br>(Type=Rehab, first provider)  | 367             | 369  |
| R5_C_OCCTH2014_12_1    | Recvd Occupational Therapy in 2014 (Type=Other Medical, first provider)                                     | 380             | 382  |
| R5_C_OCCTHER2014       | Received Occupational Therapy in 2014   | 240             | 242  |
| R5_C_OTHERSERV2014     | Received Other Service in 2014  | 251             | 253  |
| R5_C_OTHR2014_01_1     | Recvd Other Service in 2014 (Type=SVR, first provider)  | 274             | 276  |
| R5_C_OTHR2014_03_1     | Recvd Other Service in 2014 (Type=Mental Health, first provider)  | 287             | 289  |
| R5_C_OTHR2014_04_1     | Recvd Other Service in 2014 (Type=Other, first provider)  | 300             | 302  |
| R5_C_OTHR2014_05_1     | Recvd Other Service in 2014 (Type=Private, first provider)  | 313             | 315  |
| R5_C_OTHR2014_07_1     | Recvd Other Service in 2014 (Type=School, first provider)   | 326             | 328  |
| R5_C_OTHR2014_10_1     | Recvd Other Service in 2014 (Type=Clinic/Hosp/MD, first provider)   | 339             | 341  |
| R5_C_OTHR2014_10_2     | Recvd Other Service in 2014 (Type=Clinic/Hosp/MD, second provider)  | 352             | 354  |
| R5_C_OTHR2014_10_3     | Recvd Other Service in 2014 (Type=Clinic/Hosp/MD, third provider)   | 365             | 367  |
| R5_C_OTHR2014_11_1     | Recvd Other Service in 2014 (Type=Rehab, first provider)  | 378             | 380  |
| R5_C_OTHR2014_12_1     | Recvd Other Service in 2014 (Type=Other Medical, first provider)  | 391             | 393  |
| R5 C PCS8TOT I         | SF8 Physical Summary Score, Imputed   | 464             | 466  |
| R5 C PHYTH2014         | Received Physical Therapy in 2014   | 239             | 241  |
| R5_C_PHYTH2014_01_1    | Recvd Physical Therapy in 2014 (Type=SVR, first provider)   | 262             | 264  |
| R5_C_PHYTH2014_03_1    | Recvd Physical Therapy in 2014 (Type=Mental Health, first provider)   | 275             | 277  |
| R5_C_PHYTH2014_04_1    | Recvd Physical Therapy in 2014 (Type=Other, first provider)   | 288             | 290  |
| R5_C_PHYTH2014_05_1    | Recvd Physical Therapy in 2014 (Type=Private, first provider)   | 301             | 303  |
| R5_C_PHYTH2014_07_1    | Recvd Physical Therapy in 2014 (Type=School, first provider)  | 314             | 316  |
| R5_C_PHYTH2014_10_1    | Recvd Physical Therapy in 2014<br>(Type=Clinic/Hosp/MD, first provider)                                     | 327             | 329  |
| R5_C_PHYTH2014_10_2    | Recvd Physical Therapy in 2014  | 340             | 342  |
| R5_C_PHYTH2014_10_3    | (Type=Clinic/Hosp/MD, second provider) Recvd Physical Therapy in 2014 (Type=Clinic/Hosp/MD, third provider) | 353             | 355  |
| R5_C_PHYTH2014_11_1    | Recvd Physical Therapy in 2014 (Type=Rehab, first   | 366             | 368  |
| R5_C_PHYTH2014_12_1    | provider)  Recvd Physical Therapy in 2014 (Type=Other Medical, first provider)                              | 379             | 381  |
| R5_C_PROVTYPE2014_01_1 | 2014 Provider Type (Type=SVR, first provider)   | 252             | 254  |
| R5_C_PROVTYPE2014_03_1 | 2014 Provider Type (Type=Bental Health, first   | 253             | 255  |
|                        | provider)   | 200             | 200  |

| maex in Alphabetical Order (contin |   |                    |      |
|------------------------------------|---|--------------------|------|
|                                    |   | PUF                |      |
| Variable name                      | Variable label  | variable<br>number | Page |
|                                    |   |                    |      |
| R5_C_PROVTYPE2014_04_1             | 2014 Provider Type (Type=Other, first provider)                             | 254                | 256  |
| R5_C_PROVTYPE2014_05_1             | 2014 Provider Type (Type=Private, first provider)                           | 255                | 257  |
| R5_C_PROVTYPE2014_07_1             | 2014 Provider Type (Type=School, first provider)                            | 256                | 258  |
| R5_C_PROVTYPE2014_10_1             | 2014 Provider Type (Type=Clinic/Hosp/MD, first provider)                    | 257                | 259  |
| R5_C_PROVTYPE2014_10_2             | 2014 Provider Type (Type=Clinic/Hosp/MD, second provider)                   | 258                | 260  |
| R5_C_PROVTYPE2014_10_3             | 2014 Provider Type (Type=Clinic/Hosp/MD, third provider)                    | 259                | 261  |
| R5_C_PROVTYPE2014_11_1             | 2014 Provider Type (Type=Rehab, first provider)                             | 260                | 262  |
| R5_C_PROVTYPE2014_12_1             | 2014 Provider Type (Type=Other Medical, first provider)                     | 261                | 263  |
| R5 C PROVUSE2014 01 1              | Usefulness of Services (Type=SVR, first provider)                           | 392                | 394  |
| R5_C_PROVUSE2014_03_1              | Usefulness of Services (Type=Mental Health, first provider)                 | 394                | 396  |
| R5 C PROVUSE2014 04 1              | Usefulness of Services (Type=Other, first provider)                         | 396                | 398  |
| R5_C_PROVUSE2014_05_1              | Usefulness of Services (Type=Private, first provider)                       | 397                | 399  |
| R5 C PROVUSE2014 07 1              | Usefulness of Services (Type=School, first provider)                        | 398                | 400  |
| R5_C_PROVUSE2014_10_1              | Usefulness of Services (Type=Clinic/Hosp/MD, first provider)                | 400                | 402  |
| R5_C_PROVUSE2014_10_2              | Usefulness of Services (Type=Clinic/Hosp/MD, second provider)               | 403                | 405  |
| R5_C_PROVUSE2014_10_3              | Usefulness of Services (Type=Clinic/Hosp/MD, third provider)                | 405                | 407  |
| R5 C PROVUSE2014 11 1              | Usefulness of Services (Type=Rehab, first provider)                         | 406                | 408  |
| R5 C PROVUSE2014 12 1              | Usefulness of Services (Type=Other Medical, first                           | 408                | 410  |
|                                    | provider)   |                    |      |
| R5_C_RACE_I_PUB                    | Race, Imputed (Public)  | 502                | 504  |
| R5_C_RESPTYPE                      | Assistance Required by SM or Proxy  | 3                  | 5    |
| R5_C_RTYPE                         | SM or Proxy Interview   | 2                  | 4    |
| R5_C_SERVUSE2014                   | Used Services in 2014   | 238                | 240  |
| R5_C_SPCHTH2014_01_1               | Recvd Speech Therapy in 2014 (Type=SVR, first provider)                     | 264                | 266  |
| R5_C_SPCHTH2014_03_1               | Recvd Speech Therapy in 2014 (Type=Mental Health, first provider)           | 277                | 279  |
| R5_C_SPCHTH2014_04_1               | Recvd Speech Therapy in 2014 (Type=Other, first provider)                   | 290                | 292  |
| R5_C_SPCHTH2014_05_1               | Recvd Speech Therapy in 2014 (Type=Private, first provider)                 | 303                | 305  |
| R5_C_SPCHTH2014_07_1               | Recvd Speech Therapy in 2014 (Type=School, first provider)                  | 316                | 318  |
| R5_C_SPCHTH2014_10_1               | Recvd Speech Therapy in 2014<br>(Type=Clinic/Hosp/MD, first provider)       | 329                | 331  |
| R5_C_SPCHTH2014_10_2               | Recvd Speech Therapy in 2014 (Type=Clinic/Hosp/MD, second provider)         | 342                | 344  |
| R5_C_SPCHTH2014_10_3               | Recvd Speech Therapy in 2014 (Type=Clinic/Hosp/MD, third provider)          | 355                | 357  |
| R5_C_SPCHTH2014_11_1               | Recvd Speech Therapy in 2014 (Type=Rehab, first                             | 368                | 370  |
| R5_C_SPCHTH2014_12_1               | provider) Recvd Speech Therapy in 2014 (Type=Other Medical, first provider) | 381                | 383  |
| R5 C SPCHTHER2014                  | Received Speech Therapy in 2014   | 241                | 243  |
| R5 C TOT2014PAY PUB                | Total Annual Pay in 2014, pre-tax (Public)                                  | 162                | 164  |
| -10_0_101201711711_1 0D            | Total Annique Lay III ZOTT, PIC-LAX (Labillo)                               | 102                | 10-7 |

| Variable name            | Variable label   | PUF<br>variable<br>number | Page |
|--------------------------|--|---------------------------|------|
| R5_C_TOTCURHRMNTH_I_PUB  | Total Hours per Month all Current Jobs, Imputed (Public)               | 127                       | 129  |
| R5 C TOTCURMNTHPAY I PUB | Total Monthly Salary all Current Jobs (Public)                         | 123                       | 125  |
| R5_C_TOTCURWKHRS_I_PUB   | Total Weekly Hours all Current Jobs, Imputed (Public)                  | 126                       | 128  |
| R5 C TOTGOVCASHBEN PUB   | Total Government Cash Benefits Recvd (Public)                          | 491                       | 493  |
| R5 C TOTHRS2014 PUB      | Total Hours Worked in 2014 (Public)                                    | 163                       | 165  |
| R5_C_TOTNONCASHBEN_PUB   | Total Non-Cash Benefits Recvd (Public)                                 | 492                       | 494  |
| R5 C USECLINIC2014       | Used Clinic/Hospital/MD in 2014  | 233                       | 235  |
| R5 C USEOTHMED2014       | Used other Medical/Mental Health Provider in 2014                      | 235                       | 237  |
| R5 C USEOTHNONST2014     | Used Other Non-State Services in 2014                                  | 230                       | 232  |
| R5 C USEOTHST2014        | Used Other State Provider Services in 2014                             | 228                       | 230  |
| R5 C USEPRIV2014         | Used Private Business Services in 2014                                 | 229                       | 231  |
| R5 C USEREHAB2014        | Used Rehab Center in 2014  | 234                       | 236  |
| R5 C USESCHOOL2014       | Used School in 2014  | 231                       | 233  |
| R5_C_USESMENH2014        | Used State Mental Health Services in 2014                              | 227                       | 229  |
| R5 C USESVR2014          | Used State VR for Services in 2014                                     | 225                       | 227  |
| R5 C USEUNEMP2014        | Used Unemployment Services in 2014                                     | 232                       | 234  |
| R5 C USEWEL2014          | Used State Welfare Services in 2014                                    | 226                       | 228  |
| R5 C USWKHR2014 PUB      | Usual Weekly Hours in 2014 (Public)                                    | 164                       | 166  |
| R5 C WRKAS2014           | Received Work Assessment in 2014                                       | 246                       | 248  |
| R5_C_WRKAS2014_01_1      | Recvd Work Assessment in 2014 (Type=SVR, first provider)               | 269                       | 271  |
| R5_C_WRKAS2014_03_1      | Recvd Work Assessment in 2014 (Type=Mental Health, first provider)     | 282                       | 284  |
| R5_C_WRKAS2014_04_1      | Recvd Work Assessment in 2014 (Type=Other, first provider)             | 295                       | 297  |
| R5_C_WRKAS2014_05_1      | Recvd Work Assessment in 2014 (Type=Private, first provider)           | 308                       | 310  |
| R5_C_WRKAS2014_07_1      | Recvd Work Assessment in 2014 (Type=School, first provider)            | 321                       | 323  |
| R5_C_WRKAS2014_10_1      | Recvd Work Assessment in 2014<br>(Type=Clinic/Hosp/MD, first provider) | 334                       | 336  |
| R5_C_WRKAS2014_10_2      | Recvd Work Assessment in 2014 (Type=Clinic/Hosp/MD, second provider)   | 347                       | 349  |
| R5_C_WRKAS2014_10_3      | Recvd Work Assessment in 2014 (Type=Clinic/Hosp/MD, third provider)    | 360                       | 362  |
| R5_C_WRKAS2014_11_1      | Recvd Work Assessment in 2014 (Type=Rehab, first provider)             | 373                       | 375  |
| R5_C_WRKAS2014_12_1      | Recvd Work Assessment in 2014 (Type=Other Medical, first provider)     | 386                       | 388  |
| R5_C_WRKDWHENLIM         | Worked for Pay When First Limited                                      | 74                        | 76   |
| R5 C10 1                 | Paid by Hour at Current Job (Job 1)                                    | 78                        | 80   |
| R5_C18_1                 | Satisfaction With Current/Main Job                                     | 79                        | 81   |
| R5_C20A_1                | Employer Offers Health Insurance                                       | 80                        | 82   |
| R5_C20B_1                | Employer Offers Dental   | 81                        | 83   |
| R5_C20C_1                | Employer Offers Sick Days  | 82                        | 84   |
| R5_C20D_1                | Employer Offers Paid Vacation  | 83                        | 85   |
| R5_C20H_1                | Employer Offers Pension  | 84                        | 86   |
| R5_C22                   | Use Special Work Equip to Work   | 85                        | 87   |
| R5_C27                   | Personal Assist Services Used to Work                                  | 86                        | 88   |
| R5_C39_1                 | Disability Related Benefits Reduced or Ended b/c<br>Currently Working  | 108                       | 110  |

| Variable name           | Variable label  | PUF<br>variable<br>number | Page |
|-------------------------|---|---------------------------|------|
|                         |   |                           |      |
| R5_C39_3_A              | Could Earn or Work More if Had Help Caring for<br>Others            | 109                       | 111  |
| R5_C39_3_B              | Could Earn or Work More if Had Help with Personal<br>Care           | 110                       | 112  |
| R5_C39_3_C              | Could Earn or Work More if Had Reliable<br>Transportation           | 111                       | 113  |
| R5 C39 3 D              | Could Earn or Work More if Had Job Skills                           | 112                       | 114  |
| R5_C39_3_E              | Could Earn or Work More if Had Flexible Work<br>Schedule            | 113                       | 115  |
| R5_C39_3_F              | Could Earn or Work More if Had Help Finding Better Job              | 114                       | 116  |
| R5_C39_3_G              | Could Earn or Work More if Had Special Equipment or Medical Devices | 115                       | 117  |
| R5 C39 3 H              | Could Earn or Work More if had Other                                | 116                       | 118  |
| R5 C39 4                | Changes Made to Benefits b/c of Current Job                         | 117                       | 119  |
| R5 C39 4A               | SSA Paid Wrong Benefit Amount b/c of Current Job                    | 118                       | 120  |
| R5_C39_5                | Asked to Re-Pay Benefits b/c Overpaid                               | 119                       | 121  |
| R5 C39 6                | Asked to Re-Pay Benefits b/c Working                                | 120                       | 122  |
| R5_C39_A                | Pay Good at Current/Main Job  | 87                        | 89   |
| R5 C39 B                | Benefits Good at Current/Main Job                                   | 88                        | 90   |
| R5 C39 C                | Job security Good at Current/Main Job                               | 89                        | 91   |
| R5 C39 D                | Chance for Promotion at Current/Main Job                            | 90                        | 92   |
| R5 C39 E                | Chance to Dev Abilities at Current/Main Job                         | 91                        | 93   |
| R5 C39 F                | Have Recognition at Current/Main Job                                | 92                        | 94   |
| R5 C39 G                | Can Work on Own at Current/Main Job                                 | 93                        | 95   |
| R5 C39 H                | Can Work with Others at Current/Main Job                            | 94                        | 96   |
| R5 C39 I                | Work Interesting at Current/Main Job                                | 95                        | 97   |
| R5 C39 J                | Have Feeling of Accomp at Current/Main Job                          | 96                        | 98   |
| R5 C39 K                | Supervisor Supportive at Current/Main Job                           | 97                        | 99   |
| R5 C39 L                | Co-workers Friendly at Current/Main Job                             | 98                        | 100  |
| R5 C39 M                | Plan to stay for 5 or more yrs at Current/Main Job                  | 99                        | 101  |
| R5 C39A2                | Work Fewer Hours at Current Job than Could                          | 100                       | 102  |
| R5_C39B_A               | Work Fewer Hours at Current Job b/c Caring for Others               | 101                       | 103  |
| R5_C39B_B               | Work Fewer Hours at Current Job b/c in School/Training              | 102                       | 104  |
| R5_C39B_C               | Work Fewer Hours at Current Job b/c Want to Keep Medicare/MediCaid  | 103                       | 105  |
| R5_C39B_D               | Work Fewer Hours at Current Job b/c Want to keep cash benefits      | 104                       | 106  |
| R5_C39B_E               | Work Fewer Hours at Current Job b/c Don t Want to Work More         | 105                       | 107  |
| R5_C39B_F               | Work Fewer Hours at Current Job b/c Other                           | 106                       | 108  |
| R5_C39B_G               | Work Fewer Hours at Current Job b/c of Poor<br>Health               | 107                       | 109  |
| R5_C5A_1                | Notified SSA Working (Job 1)  | 76                        | 78   |
| R5_C7_1                 | Current Job Part of Sheltered Workshop (Job 1)                      | 77                        | 79   |
| R5_CAGESCORE_INDICATOR_ |   | 466                       | 468  |
| R5_CASEID_PUB           | Caseid (Public)   | 1                         | 3    |
| R5_D1                   | Worked in 2014  | 128                       | 130  |
| R5_D15_M_PUB            | 2014 Job Part of Sheltered Workshop (Main Job),<br>Public Use       | 131                       | 133  |
| R5_D16_M_PUB            | Hours Usually Worked per Week at 2014 Job (Main Job), Public Use    | 132                       | 134  |

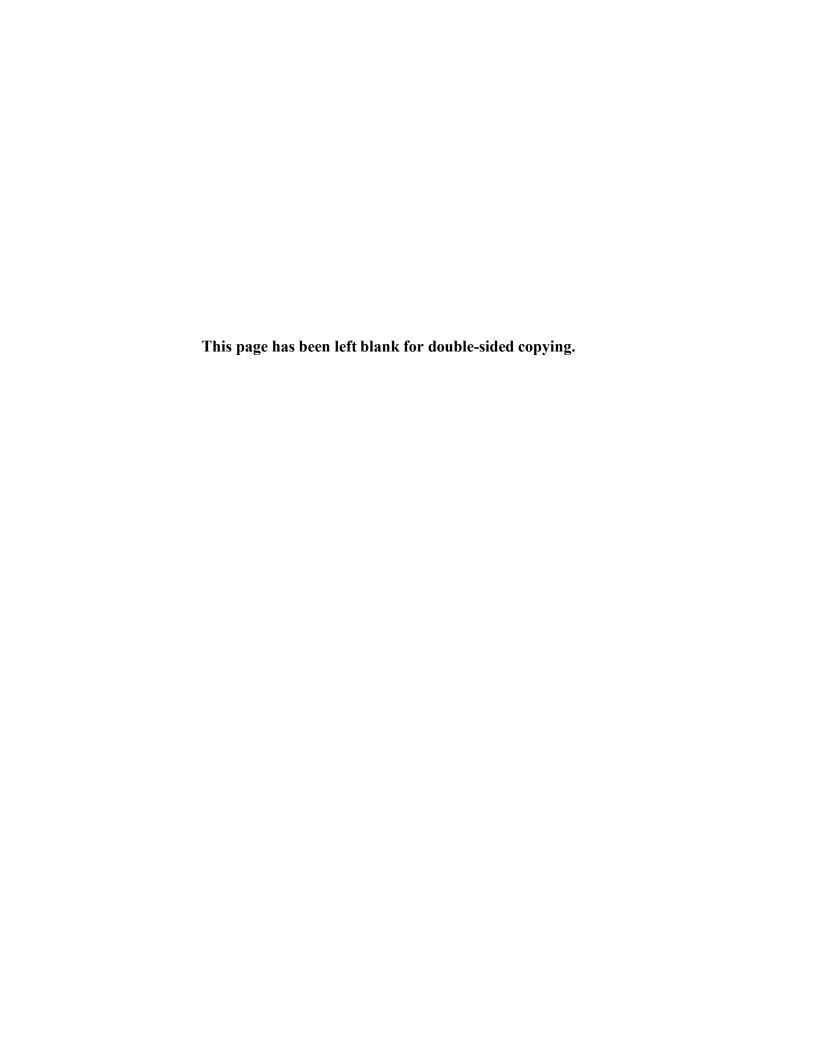
|                      |   | PUF<br>variable |            |
|----------------------|---|-----------------|------------|
| Variable name        | Variable label  | number          | Page       |
| R5_D17_M_PUB         | Weeks Usually Worked at 2014 Job (Main Job),<br>Public Use        | 133             | 135        |
| R5_D18_M_PUB         | Paid by the Hour in 2014 (Main Job), Public Use                   | 134             | 136        |
| R5_D25               | Worked Fewer Hours in 2014  | 135             | 137        |
| R5_D25_1             | Disability Related Benefits Reduced or Ended b/c Working in 2014  | 143             | 145        |
| R5_D25_A             | Worked Fewer Hours in 2014 b/c Caring For Someone                 | 136             | 138        |
| R5_D25_B             | Worked Fewer Hours in 2014 b/c in School                          | 137             | 139        |
| R5_D25_C             | Worked Fewer Hours in 2014 b/c Want to Keep<br>Medicare           | 138             | 140        |
| R5_D25_D             | Worked Fewer Hours in 2014 b/c Want to Keep<br>Benefits           | 139             | 141        |
| R5_D25_E             | Worked Fewer Hours in 2014 b/c Didn't Want to Work More           | 140             | 142        |
| R5_D25_F             | Worked Fewer Hours in 2014 for Other Reason                       | 141             | 143        |
| R5_D25_G             | Worked Fewer Hours in 2014 b/c Had Medical<br>Probs/Complications | 142             | 144        |
| R5_D26_A             | Could Have Worked More in 2014 if Had Help<br>Caring for Others   | 144             | 146        |
| R5_D26_B             | Could Have Worked More in 2014 if Had Help w/<br>Personal Care    | 145             | 147        |
| R5_D26_C             | Could Have Worked More in 2014 if Had<br>Transportation           | 146             | 148        |
| R5_D26_D             | Could Have Worked More in 2014 if Had Job Skills                  | 147             | 149        |
| R5_D26_E             | Could Have Worked More in 2014 if Had Flex<br>Schedule            | 148             | 150        |
| R5_D26_F             | Could Have Worked More in 2014 if Had Help<br>Getting Job         | 149             | 151        |
| R5_D26_G             | Could Have Worked More in 2014 if Had Special<br>Equipment        | 150             | 152        |
| R5_D26_H             | Could Have Worked More in 2014 if Had Other                       | 151             | 153        |
| R5_D26_I             | Could Have Worked More in 2014 if Had Better Health/Treatment     | 152             | 154        |
| R5_D26_J             | Could Have Worked More in 2014 if Had More<br>Supportive Employer | 153             | 155        |
| R5_D27               | Changes made to Benefits in 2014                                  | 154             | 156        |
| R5_D28               | Wrong Amount Paid in 2014   | 155             | 157        |
| R5_D29               | Asked to Repay Benefits in 2014                                   | 156             | 158        |
| R5_D30               | Asked to Repay Benefits Because Working in 2014                   | 157             | 159        |
| R5_D6YR_M_PUB        | Year Started 2014 Job (Main Job), Public Use                      | 129             | 131        |
| R5_D8YR_M_PUB        | Year Stopped 2014 Job (Main Job), Public Use                      | 130             | 132        |
| R5_E12               | Ever Heard of Student Income Exclusion                            | 169             | 171        |
| R5_E15               | Ever Heard of Trial Work Period                                   | 170             | 172        |
| R5_E17               | Ever Heard of Extended Period of Elig                             | 171             | 173        |
| R5_E19               | Ever Heard of Impair Related Work Expense                         | 172             | 174        |
| R5_E20_A             | Ever Heard of Expedited Reinstatement                             | 173<br>174      | 175        |
| R5_E20_B<br>R5_E20_C | Ever Used Expedited Reinstatement Ever Heard of BPAOs             | 174             | 176<br>177 |
| R5_E20_C<br>R5 E20 D | Ever Used BPAOs   | 176             | 177        |
| R5 E20 E             | Ever Heard of PABSS   | 177             | 179        |
| R5_E20_F             | Ever Used PABSS   | 178             | 180        |
| R5_E21               | Ever Heard of TTW program   | 179             | 181        |
| R5_E3                | Ever Heard of PASS  | 165             | 167        |
|                      |   |                 |            |

| Variable name  | index in Alphabetical Order |  | PUF    |      |
|--|-----------------------------|--|--------|------|
| R5         ES         Ever Heard of Earned Income Exclusion         166         168           R5         E7         Ever Heard of PESS         167         168           R5         E9         Ever Heard of PESS         167         168           R5         E9         Ever Heard of Pess         180         182           R5         G1         Recvd Employment Services         180         182           R5         G10         Revod Medical Services         181         183           R5         G15         Revod Medical Services         182         184           R5         G19         Recvd Medical Services         183         185           R5         G23         Enrolled in School         185         187           R5         G26         Currently Enrolled in School         185         187         188           R5         G26         Currently Enrolled in School         187         189         187         189           R5         G23         Jused Services to Find Job         187         189         180         187         189         180         187         189         190         182         183         185         653         180         180   |                             |  |        |      |
| R5 E7  | Variable name               | Variable label                                   | number | Page |
| R5 G1  | R5_E5                       | Ever Heard of Earned Income Exclusion            | 166    | 168  |
| R5 G1  | R5_E7                       | Ever Heard of PESS                               | 167    | 169  |
| R5 G10   | R5_E9                       | Ever Heard of Continued Medicaid Elig            | 168    | 170  |
| R5   G15   | R5_G1                       | Recvd Employment Services                        | 180    | 182  |
| Recvd Mental Health Services   | R5_G10                      | Recvd Job Training                               | 181    | 183  |
| R5 G23   | R5_G15                      | Recvd Medical Services                           | 182    | 184  |
| R5   G26   | R5_G19                      | Recvd Mental Health Services                     | 183    | 185  |
| R5   G29   |                             |  | 184    | 186  |
| R5 G53   Used Services to Ind Job  | _                           | Currently Enrolled in School                     | 185    |      |
| R5 G53 2   |                             | Full or Part-Time Student                        |        |      |
| R5   G53   3   |                             |  |        |      |
| R5   G53   4   |                             |  |        |      |
| R5   G53   5   |                             |  |        |      |
| R5 G53 6   |                             |  |        |      |
| R5 G53 7         Used Services For Other Reason         193         195           R5 G53 8         Used Services For Other Reason         194         196           R5 G53 9         Used Services to be More Independent         195         197           R5 G53 9         Used Services to be More Independent         195         197           R5 G54         Someone Pressured to Use Services         196         198           R5 G57         Being Pressured Was in Best Interest         197         199           R5 G58         Contacted Someone to Get Info About Services         198         200           R5 G60         Services Needed But Not Recwd         200         202           R5 G61_1         Unable to Get services b/c Was Not Eligible or         201         203           R5_G61_2         Unable to Get Services b/c Lack of Information/Did         202         204           Not Know About         Abot Mot Mot Mot         202         204           R5_G61_3         Unable to Get Services b/c Could Not Afford         203         205           R5_G61_4         Unable to Get Services b/c Did Not Try to Get         204         206           R5_G61_5         Unable to Get Services b/c Too Difficult or         205         207           Confusing         205   |                             |  |        |      |
| R5         G53         8         Used Services For Other Reason         194         196           R5         G53         9         Used Services to be More Independent         195         197           R5         G54         Someone Pressured to Use Services         196         198           R5         G57         Being Pressured Was in Best Interest         197         199           R5         G58         Contacted Someone to Get Info About Services         198         200           R5         G59         Ease of Getting Info About Services         199         201           R5         G60         Services Needed But Not Recvd         200         202           R5         G60         Services Needed But Not Recvd         200         202           R5         G61         Unable to Get services b/c Was Not Eligible or         201         203           R5         G61         Unable to Get Services b/c Lock of Information/Did         202         204           R5         G61         Unable to Get Services b/c Could Not Afford         203         205           R5         G61         Unable to Get Services b/c Did Not Try to Get         204         206           R5         G61         Unable to Get Services b/c Difficult or   |                             |  |        |      |
| R5_G53_9   Used Services to be More Independent  |                             | <u> </u>   |        |      |
| R5_G54         Someone Pressured to Use Services         196         198           R5_G57         Being Pressured Was in Best Interest         197         199           R5_G58         Contacted Someone to Get Info About Services         198         200           R5_G59         Ease of Getting Info About Services         199         201           R5_G60         Services Needed But Not Recvd         200         202           R5_G61_1         Unable to Get services b/c Was Not Eligible or Request Refused         201         203           R5_G61_2         Unable to Get Services b/c Lack of Information/Did Not Know About         202         204           R5_G61_3         Unable to Get Services b/c Could Not Afford         203         205           R5_G61_3         Unable to Get Services b/c Did Not Try to Get         204         206           R5_G61_4         Unable to Get Services b/c Did Not Try to Get         207         207           R5_G61_5         Unable to Get Services b/c Problems With Services         206         208           R5_G61_6         Unable to Get Services for Other Reasons         207         209           R5_G61_7         Unable to Get Services for Other Reasons         207         209           R5_I11         Health During Past 4 Weeks, Imputed         410         412<  |                             |  |        |      |
| R5_G57         Being Pressured Was in Best Interest         197         199           R5_G58         Contacted Someone to Get Info About Services         198         200           R5_G59         Ease of Getting Info About Services         199         201           R5_G60         Services Needed But Not Recvd         200         202           R5_G61_1         Unable to Get services b/c Was Not Eligible or Request Refused         201         203           R5_G61_2         Unable to Get Services b/c Lack of Information/Did Not Know About         202         204           R5_G61_3         Unable to Get Services b/c Could Not Afford         203         205           Services/Insurance Did Not Cover         204         206           R5_G61_4         Unable to Get Services b/c Did Not Try to Get         204         206           R5_G61_5         Unable to Get Services b/c Too Difficult or 205         207         207           R5_G61_6         Unable to Get Services b/c Problems With Services 206         208         207           R5_G61_7         Unable to Get Services for Other Reasons         207         209           R5_I1_1         Health During Past 4 Weeks, Imputed         410         412           R5_I1_1         Take Meds for Physical Conditions         410         412  |                             | ·  |        |      |
| R5_G58   |                             |  |        |      |
| R5_G59   |                             |  |        |      |
| R5_G60         Services Needed But Not Recvd         200         202           R5_G61_1         Unable to Get services b/c Was Not Eligible or Request Refused         201         203           R5_G61_2         Unable to Get Services b/c Lack of Information/Did Not Know About         202         204           R5_G61_3         Unable to Get Services b/c Could Not Afford Services/Insurance Did Not Cover         203         205           R5_G61_4         Unable to Get Services b/c Did Not Try to Get Services         204         206           R5_G61_5         Unable to Get Services b/c Too Difficult or Confusing         205         207           R5_G61_6         Unable to Get Services b/c Problems With Services or Agency         206         208           R5_G61_7         Unable to Get Services for Other Reasons         207         209           R5_I1 I         Health During Past 4 Weeks, Imputed         410         412           R5_I10         Take Meds for Physical Conditions         419         421           R5_I11         Take Meds for Mental Conditions         420         422           R5_I17B_I         Difficulty Seeing with Glasses / Contact Lenses, How Much Limited by Phy Probs in Past 4 Wks         424         424           R5_I2         How Much Limited by Phy Probs in Past 4 Wks         411         413         425               |                             |  |        |      |
| R5_G61_1         Unable to Get services b/c Was Not Eligible or Request Refused         201         203           R5_G61_2         Unable to Get Services b/c Lack of Information/Did Not Know About         202         204           R5_G61_3         Unable to Get Services b/c Could Not Afford         203         205           R5_G61_4         Unable to Get Services b/c Did Not Try to Get         204         206           R5_G61_5         Unable to Get Services b/c Too Difficult or Confusing         205         207           R5_G61_6         Unable to Get Services b/c Problems With Services or Agency         206         208           R5_G61_7         Unable to Get Services for Other Reasons         207         209           R5_I1_1         Health During Past 4 Weeks, Imputed         410         412           R5_I11         Take Meds for Physical Conditions         419         421           R5_I11         Take Meds for Mental Conditions         420         422           R5_I11         Take Meds for Physical Conditions         420         422           R5_I11         Take Meds for Mental Conditions         420         422           R5_I11         Take Meds for Mental Conditions         420         422           R5_I12         Recvd Treatment for Health Conds at Dr. Office         421 <td< td=""><td></td><td>2</td><td></td><td></td></td<> |                             | 2  |        |      |
| Request Refused  |                             |  |        |      |
| Not Know About   | R5_G61_1                    |  | 201    | 203  |
| R5_G61_3         Unable to Get Services b/c Could Not Afford Services/Insurance Did Not Cover         203         205           R5_G61_4         Unable to Get Services b/c Did Not Try to Get Services         204         206           R5_G61_5         Unable to Get Services b/c Too Difficult or Confusing         205         207           R5_G61_6         Unable to Get Services b/c Problems With Services or Agency         206         208           R5_G61_7         Unable to Get Services for Other Reasons         207         209           R5_I1_I         Health During Past 4 Weeks, Imputed         410         412           R5_I10         Take Meds for Physical Conditions         419         421           R5_I11         Take Meds for Mental Conditions         420         422           R5_I12         Recvd Treatment for Health Conds at Dr. Office         421         423           R5_I17B_I         Difficulty Seeing with Glasses / Contact Lenses, Imputed         422         424           R5_I2         How Much Limited by Phy Probs in Past 4 Wks         411         413           R5_I2_I         Difficulty Hearing, Imputed         424         426           R5_I2_I         Able to Hear Normal Conversation, Imputed         425         427           R5_I2_I         Difficulty Having Speech Understood, Imputed                                    | R5_G61_2                    |  | 202    | 204  |
| R5_G61_4         Unable to Get Services b/c Did Not Try to Get Services         204         206           R5_G61_5         Unable to Get Services b/c Too Difficult or Confusing         205         207           R5_G61_6         Unable to Get Services b/c Problems With Services or Agency         206         208           R5_G61_7         Unable to Get Services for Other Reasons         207         209           R5_I1_I         Health During Past 4 Weeks, Imputed         410         412           R5_I10         Take Meds for Physical Conditions         419         421           R5_I11         Take Meds for Mental Conditions         420         422           R5_I12         Recvd Treatment for Health Conds at Dr. Office         421         423           R5_I17B_I         Difficulty Seeing with Glasses / Contact Lenses, Imputed         422         424           R5_I19_I         Use Special Equip b/c of Diff Seeing, Imputed         423         425           R5_I2         How Much Limited by Phy Probs in Past 4 Wks         411         413           R5_I21_I         Difficulty Hearing, Imputed         424         426           R5_I22_I         Able to Hear Normal Conversation, Imputed         425         427           R5_I23_I         Use Special Devices b/c of Diff Hearing, Imputed         426  | R5_G61_3                    | Unable to Get Services b/c Could Not Afford      | 203    | 205  |
| Services   |                             |  |        |      |
| R5_G61_6   |                             | Services   | 204    |      |
| R5_G61_7   | R5_G61_5                    |  | 205    | 207  |
| R5 G61 7         Unable to Get Services for Other Reasons         207         209           R5 I1 I         Health During Past 4 Weeks, Imputed         410         412           R5 I10         Take Meds for Physical Conditions         419         421           R5 I11         Take Meds for Mental Conditions         420         422           R5 I12         Recvd Treatment for Health Conds at Dr. Office         421         423           R5 I17B I         Difficulty Seeing with Glasses / Contact Lenses, Imputed         422         424           R5 I19 I         Use Special Equip b/c of Diff Seeing, Imputed         423         425           R5 I2         How Much Limited by Phy Probs in Past 4 Wks         411         413           R5 I21 I         Difficulty Hearing, Imputed         424         426           R5 I22 I         Able to Hear Normal Conversation, Imputed         425         427           R5 I23 I         Use Special Devices b/c of Diff Hearing, Imputed         426         428           R5 I25 I         Difficulty Having Speech Understood, Imputed         427         429           R5 I26 I         Able to Have Speech Understood At All, Imputed         428         430           R5 I27 I         Use Devices b/c of Difficulty Speaking, Imputed         429         431   | R5_G61_6                    |  | 206    | 208  |
| R5   1   I         Health During Past 4 Weeks, Imputed         410         412           R5   110         Take Meds for Physical Conditions         419         421           R5   111         Take Meds for Mental Conditions         420         422           R5   112         Recvd Treatment for Health Conds at Dr. Office         421         423           R5   117B   I         Difficulty Seeing with Glasses / Contact Lenses, Imputed         422         424           R5   119   I         Use Special Equip b/c of Diff Seeing, Imputed         423         425           R5   12   I         How Much Limited by Phy Probs in Past 4 Wks         411         413           R5   121   I         Difficulty Hearing, Imputed         424         426           R5   122   I         Able to Hear Normal Conversation, Imputed         425         427           R5   123   I         Use Special Devices b/c of Diff Hearing, Imputed         426         428           R5   125   I         Difficulty Having Speech Understood, Imputed         427         429           R5   126   I         Able to Have Speech Understood At All, Imputed         428         430           R5   127   I         Use Devices b/c of Difficulty Speaking, Imputed         429         431           R5   129   I         Diff Walking Without Assistance, Imputed                                      | R5 G61 7                    | <u> </u>   | 207    | 209  |
| R5_I10         Take Meds for Physical Conditions         419         421           R5_I11         Take Meds for Mental Conditions         420         422           R5_I12         Recvd Treatment for Health Conds at Dr. Office         421         423           R5_I17B_I         Difficulty Seeing with Glasses / Contact Lenses, Imputed         422         424           R5_I19_I         Use Special Equip b/c of Diff Seeing, Imputed         423         425           R5_I2         How Much Limited by Phy Probs in Past 4 Wks         411         413           R5_I21_I         Difficulty Hearing, Imputed         424         426           R5_I22_I         Able to Hear Normal Conversation, Imputed         425         427           R5_I23_I         Use Special Devices b/c of Diff Hearing, Imputed         426         428           R5_I25_I         Difficulty Having Speech Understood, Imputed         427         429           R5_I26_I         Able to Have Speech Understood At All, Imputed         428         430           R5_I27_I         Use Devices b/c of Difficulty Speaking, Imputed         429         431           R5_I29_I         Diff Walking Without Assistance, Imputed         430         432           R5_I3         Difficulty Doing Daily Work b/c of Health         412         414 <td></td> <td></td> <td></td> <td></td>                     |                             |  |        |      |
| R5 I11 Take Meds for Mental Conditions 420 422 R5 I12 Recvd Treatment for Health Conds at Dr. Office 421 423 R5 I17B Difficulty Seeing with Glasses / Contact Lenses, 422 424 Imputed 423 425 R5 I19 I Use Special Equip b/c of Diff Seeing, Imputed 423 425 R5 I2 How Much Limited by Phy Probs in Past 4 Wks 411 413 R5 I21 Difficulty Hearing, Imputed 424 426 R5 I22 Able to Hear Normal Conversation, Imputed 425 427 R5 I23 Use Special Devices b/c of Diff Hearing, Imputed 426 428 R5 I25 Difficulty Having Speech Understood, Imputed 427 429 R5 I26 Difficulty Having Speech Understood At All, Imputed 428 430 R5 I27 Use Devices b/c of Difficulty Speaking, Imputed 429 431 R5 I29 Difficulty Doing Daily Work b/c of Health 412 414  |                             |  |        |      |
| R5_I12Recvd Treatment for Health Conds at Dr. Office421423R5_I17B_IDifficulty Seeing with Glasses / Contact Lenses,<br>Imputed422424R5_I19_IUse Special Equip b/c of Diff Seeing, Imputed423425R5_I2How Much Limited by Phy Probs in Past 4 Wks411413R5_I21_IDifficulty Hearing, Imputed424426R5_I22_IAble to Hear Normal Conversation, Imputed425427R5_I23_IUse Special Devices b/c of Diff Hearing, Imputed426428R5_I25_IDifficulty Having Speech Understood, Imputed427429R5_I26_IAble to Have Speech Understood At All, Imputed428430R5_I27_IUse Devices b/c of Difficulty Speaking, Imputed429431R5_I29_IDiff Walking Without Assistance, Imputed430432R5_I3Difficulty Doing Daily Work b/c of Health412414   |                             |  |        |      |
| R5_I17B_I Difficulty Seeing with Glasses / Contact Lenses, Imputed  R5_I19_I Use Special Equip b/c of Diff Seeing, Imputed 423 425  R5_I2 How Much Limited by Phy Probs in Past 4 Wks 411 413  R5_I21_I Difficulty Hearing, Imputed 424 426  R5_I22_I Able to Hear Normal Conversation, Imputed 425 427  R5_I23_I Use Special Devices b/c of Diff Hearing, Imputed 426 428  R5_I25_I Difficulty Having Speech Understood, Imputed 427 429  R5_I26_I Able to Have Speech Understood At All, Imputed 428 430  R5_I27_I Use Devices b/c of Difficulty Speaking, Imputed 429 431  R5_I29_I Diff Walking Without Assistance, Imputed 430 432  R5_I3 Difficulty Doing Daily Work b/c of Health 412 414   |                             |  |        |      |
| R5_I19_IUse Special Equip b/c of Diff Seeing, Imputed423425R5_I2How Much Limited by Phy Probs in Past 4 Wks411413R5_I21_IDifficulty Hearing, Imputed424426R5_I22_IAble to Hear Normal Conversation, Imputed425427R5_I23_IUse Special Devices b/c of Diff Hearing, Imputed426428R5_I25_IDifficulty Having Speech Understood, Imputed427429R5_I26_IAble to Have Speech Understood At All, Imputed428430R5_I27_IUse Devices b/c of Difficulty Speaking, Imputed429431R5_I29_IDiff Walking Without Assistance, Imputed430432R5_I3Difficulty Doing Daily Work b/c of Health412414   |                             | Difficulty Seeing with Glasses / Contact Lenses, |        |      |
| R5 I2How Much Limited by Phy Probs in Past 4 Wks411413R5 I21 IDifficulty Hearing, Imputed424426R5 I22 IAble to Hear Normal Conversation, Imputed425427R5 I23 IUse Special Devices b/c of Diff Hearing, Imputed426428R5 I25 IDifficulty Having Speech Understood, Imputed427429R5 I26 IAble to Have Speech Understood At All, Imputed428430R5 I27 IUse Devices b/c of Difficulty Speaking, Imputed429431R5 I29 IDiff Walking Without Assistance, Imputed430432R5 I3Difficulty Doing Daily Work b/c of Health412414  | R5 I19 I                    |  | 423    | 425  |
| R5   121  Difficulty Hearing, Imputed424426R5   122  Able to Hear Normal Conversation, Imputed425427R5   123  Use Special Devices b/c of Diff Hearing, Imputed426428R5   125  Difficulty Having Speech Understood, Imputed427429R5   126  Able to Have Speech Understood At All, Imputed428430R5   127  Use Devices b/c of Difficulty Speaking, Imputed429431R5   129  Diff Walking Without Assistance, Imputed430432R5   13Difficulty Doing Daily Work b/c of Health412414  |                             |  |        |      |
| R5_I22_IAble to Hear Normal Conversation, Imputed425427R5_I23_IUse Special Devices b/c of Diff Hearing, Imputed426428R5_I25_IDifficulty Having Speech Understood, Imputed427429R5_I26_IAble to Have Speech Understood At All, Imputed428430R5_I27_IUse Devices b/c of Difficulty Speaking, Imputed429431R5_I29_IDiff Walking Without Assistance, Imputed430432R5_I3Difficulty Doing Daily Work b/c of Health412414   |                             | , ,  |        |      |
| R5   123  Use Special Devices b/c of Diff Hearing, Imputed426428R5   125  Difficulty Having Speech Understood, Imputed427429R5   126  Able to Have Speech Understood At All, Imputed428430R5   127  Use Devices b/c of Difficulty Speaking, Imputed429431R5   129  Diff Walking Without Assistance, Imputed430432R5   13Difficulty Doing Daily Work b/c of Health412414  |                             |  |        |      |
| R5   125  Difficulty Having Speech Understood, Imputed427429R5   126  Able to Have Speech Understood At All, Imputed428430R5   127  Use Devices b/c of Difficulty Speaking, Imputed429431R5   129  Diff Walking Without Assistance, Imputed430432R5   13Difficulty Doing Daily Work b/c of Health412414  |                             | · · · · · · · · · · · · · · · · · · ·            |        |      |
| R5 I26 IAble to Have Speech Understood At All, Imputed428430R5 I27 IUse Devices b/c of Difficulty Speaking, Imputed429431R5 I29 IDiff Walking Without Assistance, Imputed430432R5 I3Difficulty Doing Daily Work b/c of Health412414  |                             |  |        |      |
| R5 I27 IUse Devices b/c of Difficulty Speaking, Imputed429431R5 I29 IDiff Walking Without Assistance, Imputed430432R5 I3Difficulty Doing Daily Work b/c of Health412414  |                             |  |        |      |
| R5_I29_IDiff Walking Without Assistance, Imputed430432R5_I3Difficulty Doing Daily Work b/c of Health412414   |                             | ·  |        |      |
| R5_I3 Difficulty Doing Daily Work b/c of Health 412 414  |                             |  | 430    | 432  |
|  | R5_I3                       |  | 412    | 414  |
|  | R5_I30_I                    |  | 431    | 433  |

|                   | ,  | PUF      |      |
|-------------------|--|----------|------|
|                   |  | variable |      |
| Variable name     | Variable label   | number   | Page |
| R5_I31_I          | Use Special Equip b/c of Diff Walking, Imputed                         | 432      | 434  |
| R5_I32_1          | Use Braces/Crutches b/c of Diff Walking                                | 433      | 435  |
| R5_I32_2          | Use Wheelchair b/c of Diff Walking                                     | 434      | 436  |
| R5_I34_I          | Able to Climb 10 Steps At All, Imputed                                 | 435      | 437  |
| R5_I35_I          | Difficulty Lifting and Carrying 10 lbs, Imputed                        | 436      | 438  |
| R5_I36_I          | Able to Lift or Carry 10 lbs At All, Imputed                           | 437      | 439  |
| R5_I37_I          | Difficulty Using Hands or Fingers, Imputed                             | 438      | 440  |
| R5_I38_I          | Able to Use Hands or Fingers At All, Imputed                           | 439      | 441  |
| R5_I39_I          | Difficulty Reaching Over Head, Imputed                                 | 440      | 442  |
| R5_I4             | How Much Bodily Pain in Past 4 Weeks                                   | 413      | 415  |
| R5_I40_I          | Able to Reach Over Head At All, Imputed                                | 441      | 443  |
| R5_I41_I          | Difficulty Standing, Imputed   | 442      | 444  |
| R5_I42_I          | Able to Stand At All, Imputed  | 443      | 445  |
| R5_I43_I          | Difficulty Stooping, Imputed   | 444      | 446  |
| R5_I44_I          | Able to Stoop At All, Imputed  | 445      | 447  |
| R5_I45_I          | Difficulty Getting Around Inside Home, Imputed                         | 446      | 448  |
| R5_I46_I          | Need Help To Get Around Inside Home, Imputed                           | 447      | 449  |
| R5_I47_I          | Difficulty Getting Around Outside Home, Imputed                        | 448      | 450  |
| R5_I48_I          | Need Help To Get Around Outside Home, Imputed                          | 449      | 451  |
| R5_I49_I          | Difficulty Getting Into/Out of Bed, Imputed                            | 450      | 452  |
| R5_I5             | How Much Energy Had During Past 4 Weeks                                | 414      | 416  |
| R5_I50_I          | Need Help Getting Into/Out of Bed, Imputed                             | 451      | 453  |
| R5_I51_I          | Difficulty Bathing or Dressing, Imputed                                | 452      | 454  |
| R5_I52_I          | Need Help To Bathe or Dress, Imputed                                   | 453      | 455  |
| R5_I53_I          | Difficulty Shopping, Imputed   | 454      | 456  |
| R5_I54_I          | Need Help to Shop, Imputed   | 455      | 457  |
| R5_I55_I          | Difficulty Preparing Own Meals, Imputed                                | 456      | 458  |
| R5_I56_I          | Need Help to Prepare Meals, Imputed                                    | 457      | 459  |
| R5_I57_I          | Difficulty Eating, Imputed   | 458      | 460  |
| R5_I58_I          | Need Help To Eat, Imputed  | 459      | 461  |
| R5_I59_I          | Trouble Concentrating, Imputed   | 460      | 462  |
| R5_I6             | How Much Phy/Emot Prob Limit Social Activities                         | 415      | 417  |
| R5_I60_I          | Trouble Coping with Stress, Imputed                                    | 461      | 463  |
| R5_I61_I          | Trouble getting Along With People, Imputed                             | 462      | 464  |
| R5_I7             | How Much Bothered by Emot Probs in Past 4 Weeks                        | 416      | 418  |
| R5_I8             | How Much Emot Probs Keep From Work                                     | 417      | 419  |
| R5_I9_I           | Rate Health in General Now, Imputed                                    | 418      | 420  |
| R5_INCSOURCE1_PUB | Recvd Inc from Priv Dis, Work Comp, or Unemploy<br>Last Month (Public) | 483      | 485  |
| R5_INCSOURCE2_PUB | Recvd Inc from Vet Ben or Public Assis Last Month (Public)             | 484      | 486  |
| R5 INCSOURCE3 PUB | Recvd Inc from Priv Pension Last Month (Public)                        | 485      | 487  |
| R5 INCSOURCE4 PUB | Recvd Inc from Other on Reg or Non-Reg Basis                           | 486      | 488  |
|                   | Last Month (Public)  | 100      | .00  |
| R5_INCSOURCE5_PUB | Recvd Inc from Food Stamps Last Month (Public)                         | 487      | 489  |
| R5_INCSOURCE6_PUB | Recvd Housing, Energy, Food, or Other Gov Assis Last Month (Public)    | 488      | 490  |
| R5 INCSOURCE7 PUB | Recvd Inc From Social Security Last Month (Public)                     | 489      | 491  |
| R5_J10            | Covered by a Health Insurance in 2014                                  | 468      | 470  |
| R5 J11 1          | Had Medicaid in 2014   | 469      | 471  |
| R5_J11_10_PUB     | Had other health coverage in 2014 (Public)                             | 474      | 476  |
| R5_J11_2          | Had Medicare in 2014   | 470      | 472  |
|                   |  |          |      |

|                          |   | PUF                |      |
|--------------------------|---|--------------------|------|
| Variable name            | Variable label  | variable<br>number | Page |
| R5 J11 7                 | Had Private Insur Thru Employer in 2014   | 471                | 473  |
| R5 J11 8                 | Had Private Insur Thru Spouse/Partner/Parent in   | 472                | 474  |
|                          | 2014  |                    |      |
| R5_J11_9                 | Had Insurance Paid by SP/Family in 2014   | 473                | 475  |
| R5_J8                    | No Current Health Insurance   | 467                | 469  |
| R5_L1_I                  | Ethnic Background, Imputed  | 493                | 495  |
| R5_L11_I_PUB             | Living Situation (Public)   | 498                | 500  |
| R5_L12_PUB               | Type of Place Live (Public)   | 499                | 501  |
| R5_L15                   | Live in Place for People With Disabilities  | 500                | 502  |
| R5_L3_I_PUB              | Highest Year/Grade Finished in School (Public)  | 494                | 496  |
| R5_L4_PUB<br>            | Highest Year/Grade Finished in School, Father (Public)  | 495                | 497  |
| R5_L5_PUB                | Highest Year/Grade Finished in School, Mother (Public)  | 496                | 498  |
| R5_L8_I_PUB              | Marital Status (Public)   | 497                | 499  |
| R5_N_BENSTATATINT2       | Beneficiary status at Interview, if missing then at samp info used  | 514                | 518  |
| R5_N_DAC                 | Disabled Adult Child  | 523                | 527  |
| R5_N_DEPENLASTMNTH_PUB   | SSDI dependent benefit payment amount last month (Public)   | 515                | 519  |
| R5_N_IMP_CIRC            | Circulatory impairment  | 527                | 531  |
| R5_N_IMP_ENDO            | Endocrine impairment  | 528                | 532  |
| R5_N_IMP_ID              | Intellectual disability   | 529                | 533  |
| R5_N_IMP_INJ             | Injury or poisoning   | 534                | 538  |
| R5_N_IMP_MISSING         | Missing impairment  | 536                | 540  |
| R5_N_IMP_MUSC            | Musculoskeletal impairment  | 526                | 530  |
| R5_N_IMP_NEO             | Neoplasm  | 530                | 534  |
| R5_N_IMP_NERV            | Nervous system impairment   | 531                | 535  |
| R5_N_IMP_OTHER           | Other impairment  | 535                | 539  |
| R5_N_IMP_PSYCH           | Psychiatric impairment  | 525                | 529  |
| R5_N_IMP_RESP            | Respiratory impairment  | 532                | 536  |
| R5_N_IMP_SENS            | Sensory impairment  | 533                | 537  |
| R5_N_MTHSEARLENT_PUB     | Months Since Earliest SSI or SSDI Entitlement Date (Public)   | 516                | 520  |
| R5_N_MTHSRECENT_PUB      | Months since start of most recent SSI and/or SSDI spell of eligibility (public) (From administrative records) | 517                | 521  |
| R5_N_PIAATINT_PUB        | Primary Insurance Amount (PIA) (Public)   | 518                | 522  |
| R5 N REPPAYEE            | Representative Payee  | 524                | 528  |
| R5 N SSDILASTMNTH PUB    | SSDI payment last month (Public)  | 519                | 523  |
| R5 N SSDINOMCR ATINT     | SSDI no Medicare at Interview   | 520                | 524  |
| R5 N SSILASTMNTH PUB     | State and federal SSI payment last month (Public)   | 521                | 525  |
| R5 N TOTSSBENLASTMNTH PU | Total SSI and SSDI payment last month (Public)  | 513                | 517  |
| В                        | ,   |                    |      |
| R5_N_TTWPARTEVER         | TTW participant ever  | 522                | 526  |
| R5_ORGSAMPINFO_BSTATUS   | Sample Benefit Type   | 7                  | 9    |
| R5_ORGSAMPINFO_HISPANIC  | Sample Hispanic or Non-Hispanic   | <u>5</u>           | 7    |
| R5_ORGSAMPINFO_SEX       | Sample Sex  |                    | 8    |
| R5_WTR5_BEN              | r5 beneficiary weight   | 10                 | 12   |

| 2015 NBS PUBLIC ACCE | SS FILE CODEBOOK ( | ROUND 5) |  |
|----------------------|--------------------|----------|--|
|                      |                    |          |  |
|                      |                    |          |  |
|                      |                    |          |  |



Variable Name: R5\_CASEID\_PUB

Variable Number: 1

N: 4062

Width: 8

Type: Num

Label: Caseid (Public)

User Note: Frequency not displayed for this variable.

Variable Name: R5\_C\_RTYPE

Variable Number: 2

N: 4062

Width: 4

Type: Num

Format: RTYPE2X

Label: SM or Proxy Interview

User Note: Indicates whether interview conducted by sample person or proxy. Based on

M11.

Construct Specs: If M11=1, C\_Rtype=1. If M11=2, C\_Rtype=2.

| VALUE | VLABEL          | FREQUENCY | PERCENT | CUM_PCT |
|-------|-----------------|-----------|---------|---------|
| 1     | 1=SAMPLE PERSON | 3,019     | 74.32   | 74.32   |
| 2     | 2=PROXY         | 1,043     | 25.68   | 100.00  |

Variable Name: R5\_C\_RESPTYPE

Variable Number: 3

N: 4062

Width: 4

Type: Num

Format: RESPTYPE

Label: Assistance Required by SM or Proxy

User Note: Indicates whether the sample person or proxy required assistance from

someone else to complete the interview. Based on M12.

Construct Specs: If M12=,0, d, or .L and C Rtype=1, C Resptype=1. Else, if C Rtype=1 and

M12=1, C Resptype=2. Else if C Rtype=2 or M12=.L, then C Resptype=3.

| VALUE | VLABEL              | FREQUENCY | PERCENT | CUM_PCT |
|-------|---------------------|-----------|---------|---------|
| 1     | 1=SM W/O ASSISTANCE | 2,840     | 69.92   | 69.92   |
| 2     | 2=SM W/ ASSISTANCE  | 179       | 4.41    | 74.32   |
| 3     | 3=PROXY             | 1,043     | 25.68   | 100.00  |

Variable Name: R5\_C\_INTAGE\_PUB

Variable Number: 4

N: 4062

Width: 8

Type: Num

Format: TOP19CD

Label: Age at Interview (Public)

User Note: Grouped by ranges for PUF (18-25, 26-40, 41-55, and 56 and older).

Construct Specs: Based on date of interview minus self-reported date of birth at A68 or A69.

| VALUE | VLABEL             | FREQUENCY | PERCENT | CUM_PCT |
|-------|--------------------|-----------|---------|---------|
| 1     | 1=Age 18 - 25      | 658       | 16.20   | 16.20   |
| 2     | 2=Age 26 - 40      | 1,584     | 39.00   | 55.19   |
| 3     | 3=Age 41 - 55      | 1,298     | 31.95   | 87.15   |
| 4     | 4=Age 56 and older | 522       | 12.85   | 100.00  |

Variable Name: R5\_ORGSAMPINFO\_HISPANIC

Variable Number: 5

N: 4062

Width: 8

Type: Num

Format: HISP

Label: Sample Hispanic or Non-Hispanic

| VALUE | VLABEL         | FREQUENCY | PERCENT | CUM_PCT |
|-------|----------------|-----------|---------|---------|
| 0     | 0=NOT HISPANIC | 3,869     | 95.25   | 95.25   |
| 1     | 1=HISPANIC     | 193       | 4.75    | 100.00  |

Variable Name: R5\_ORGSAMPINFO\_SEX

Variable Number: 6

N: 4062

Width: 8

Type: Num

Format: GENDER

Label: Sample Sex

User Note: Sex of Sample member. From SSA administrative records.

| VALUE | VLABEL   | FREQUENCY | PERCENT | CUM_PCT |
|-------|----------|-----------|---------|---------|
| 1     | 1=MALE   | 2,045     | 50.34   | 50.34   |
| 2     | 2=FEMALE | 2,017     | 49.66   | 100.00  |

Variable Name: R5\_ORGSAMPINFO\_BSTATUS

Variable Number: 7

N: 4062

Width: 8

Type: Num

Format: BSTATUS

Label: Sample Benefit Type

User Note: Indicates whether sample member receives SSI, SSDI, or both SSI and SSDI.

From SSA administrative data.

| VALUE | VLABEL                | FREQUENCY | PERCENT | CUM_PCT |
|-------|-----------------------|-----------|---------|---------|
| 1     | 1=SSI ONLY BENEFITS   | 1,563     | 38.48   | 38.48   |
| 2     | 2=SSDI ONLY BENEFITS  | 1,666     | 41.01   | 79.49   |
| 3     | 3=CONCURRENT BENEFITS | 833       | 20.51   | 100.00  |

Variable Name: R5\_A\_STRATA

Variable Number: 8

N: 4062

Width: 8

Type: Num

Format: STA

Label: Analytical Strata

| VALUE | VLABEL                    | FREQUENCY | PERCENT | CUM_PCT |
|-------|---------------------------|-----------|---------|---------|
| 1000  | non-certainty PSUs        | 3,902     | 96.06   | 96.06   |
| 2000  | L.A. County certainty PSU | 93        | 2.29    | 98.35   |
| 3000  | Cook County certainty PSU | 67        | 1.65    | 100.00  |

Variable Name: R5\_A\_PSU\_PUB

Variable Number: 9

N: 4062

Width: 8

Type: Num

Label: Analytical PSU scrambled (Public)

User Note: Values scrambled for PUF. Frequency not displayed for this variable.

Variable Name: R5\_WTR5\_BEN

Variable Number: 10

N: 4062

Width: 8

Type: Num

Label: r5 beneficiary weight

Eligible: 4062

Missing: 0

Base N: 4,062

Mean: 3,174.972

Standard Deviation: 3,914.160

Median: 1,496.94

Min: 544.45

Max: 22,308.32

Variable Name: R5\_B1

Variable Number: 11

N: 4062

Width: 8

Type: Num

Format: YESNO

Label: Limited b/c of Phys/Mental Condition

Universe: (All)

Question Text: First, I have some questions about how {your/NAME's} health affects

{your/his/her} daily activities. Does a physical or mental condition limit the

kind or amount of work or other daily activities {you/NAME} can do?

| VALUE | VLABEL        | FREQUENCY | PERCENT | CUM_PCT |
|-------|---------------|-----------|---------|---------|
| .D    | .D=DON'T KNOW | 10        | 0.25    | 0.25    |
| .R    | .R=REFUSED    | 1         | 0.02    | 0.27    |
| 0     | 0=NO          | 474       | 11.67   | 11.94   |
| 1     | 1=YES         | 3,577     | 88.06   | 100.00  |

Variable Name: R5\_B3

Variable Number: 12

N: 4062

Width: 8

Type: Num

Format: YESNO

Label: Limited by Other Phys/Mental Conditions

Universe: (B1=01)

Question Text: {Do you/Does NAME} have any other physical or mental conditions that

limit the kind or amount of work or other daily activities {you/he/she} can

do?

| VALUE | VLABEL         | FREQUENCY | PERCENT | CUM_PCT |
|-------|----------------|-----------|---------|---------|
|       | .=LOGICAL SKIP | 485       | 11.94   | 11.94   |
| .D    | .D=DON'T KNOW  | 20        | 0.49    | 12.43   |
| .R    | .R=REFUSED     | 6         | 0.15    | 12.58   |
| 0     | 0=NO           | 1,217     | 29.96   | 42.54   |
| 1     | 1=YES          | 2,334     | 57.46   | 100.00  |

Variable Name: R5\_B23\_2

Variable Number: 13

N: 4062

Width: 8

Type: Num

Format: COMPACC

Label: Access Internet

Universe: (All)

Question Text: How often do you use a computer to access the Internet?

| VALUE | VLABEL                  | FREQUENCY | PERCENT | CUM_PCT |
|-------|-------------------------|-----------|---------|---------|
| .D    | .D=DON'T KNOW           | 19        | 0.47    | 0.47    |
| .R    | .R=REFUSED              | 1         | 0.02    | 0.49    |
| 1     | 1=Never                 | 1,386     | 34.12   | 34.61   |
| 2     | 2=Daily                 | 1,133     | 27.89   | 62.51   |
| 3     | 3=A few times a week    | 688       | 16.94   | 79.44   |
| 4     | 4=Once a week           | 303       | 7.46    | 86.90   |
| 5     | 5=Less than once a week | 532       | 13.10   | 100.00  |
|       |                         |           |         |         |

Variable Name: R5\_B23\_3

Variable Number: 14

N: 4062

Width: 8

Type: Num

Format: YESNO

Label: Used Computer to Access Information

Universe: (B23\_2=02, 03, 04, or 05)

Question Text: Have you ever used a computer to access information about your disability,

services, or work-related information via the Internet?

| VALUE | VLABEL         | FREQUENCY | PERCENT | CUM_PCT |
|-------|----------------|-----------|---------|---------|
|       | .=LOGICAL SKIP | 1,406     | 34.61   | 34.61   |
| .D    | .D=DON'T KNOW  | 30        | 0.74    | 35.35   |
| 0     | 0=NO           | 1,463     | 36.02   | 71.37   |
| 1     | 1=YES          | 1,163     | 28.63   | 100.00  |

Variable Name: R5\_B24\_I

Variable Number: 15

N: 4062

Width: 8

Type: Num

Format: YESNO

Label: Currently Working, Imputed

Universe: (All)

| VALUE | VLABEL | FREQUENCY | PERCENT | CUM_PCT |
|-------|--------|-----------|---------|---------|
| 0     | 0=NO   | 3,617     | 89.04   | 89.04   |
| 1     | 1=YES  | 445       | 10.96   | 100.00  |

Variable Name: R5\_B25\_A

Variable Number: 16

N: 4062

Width: 8

Type: Num

Format: YESNO

Label: Not Working b/c Phys/Mental Condition

Universe: (B28=00, d or r) OR (B29\_1a= d or r) OR (B29\_1b=d or)

Question Text: Other beneficiaries have said that they are not working for a number of

reasons. I am going to read you a list of these reasons. For each, please tell

me if it is a reason why {you are/NAME is} not currently working.

{Are you/Is NAME} not working because a physical or mental condition

prevents {you/him/her} from working?

| VALUE | VLABEL         | FREQUENCY | PERCENT | CUM_PCT |
|-------|----------------|-----------|---------|---------|
|       | .=LOGICAL SKIP | 841       | 20.70   | 20.70   |
| .D    | .D=DON'T KNOW  | 5         | 0.12    | 20.83   |
| .R    | .R=REFUSED     | 3         | 0.07    | 20.90   |
| 0     | 0=NO           | 196       | 4.83    | 25.73   |
| 1     | 1=YES          | 3,017     | 74.27   | 100.00  |

Variable Name: R5\_B25\_B

Variable Number: 17

N: 4062

Width: 8

Type: Num

Format: YESNO

Label: Not Working b/c Can't Find Job Qualified For

Universe: (B28=00, d or r) OR (B29\_1a= d or r) OR (B29\_1b=d or)

Question Text: {Are you/Is NAME} not working because ...

{You/NAME} cannot find a job that {you are / (he/she) is} qualified for.

| VALUE | VLABEL         | FREQUENCY | PERCENT | CUM_PCT |
|-------|----------------|-----------|---------|---------|
|       | .=LOGICAL SKIP | 841       | 20.70   | 20.70   |
| .D    | .D=DON'T KNOW  | 80        | 1.97    | 22.67   |
| .R    | .R=REFUSED     | 5         | 0.12    | 22.80   |
| 0     | 0=NO           | 2,161     | 53.20   | 76.00   |
| 1     | 1=YES          | 975       | 24.00   | 100.00  |

Variable Name: R5\_B25\_C

Variable Number: 18

N: 4062

Width: 8

Type: Num

Format: YESNO

Label: Not Working b/c Transportation Problem

Universe: (B28=00, d or r) OR (B29\_1a= d or r) OR (B29\_1b=d or)

Question Text: {Are you/Is NAME} not working because ...

 $\{You\ do/NAME\ does\}$  not have reliable transportation to and from work.

| VALUE | VLABEL         | FREQUENCY | PERCENT | CUM_PCT |
|-------|----------------|-----------|---------|---------|
|       | .=LOGICAL SKIP | 841       | 20.70   | 20.70   |
| .D    | .D=DON'T KNOW  | 10        | 0.25    | 20.95   |
| .R    | .R=REFUSED     | 3         | 0.07    | 21.02   |
| 0     | 0=NO           | 2,538     | 62.48   | 83.51   |
| 1     | 1=YES          | 670       | 16.49   | 100.00  |

Variable Name: R5\_B25\_D

Variable Number: 19

N: 4062

Width: 8

Type: Num

Format: YESNO

Label: Not Working b/c Caring for Someone

Universe: (B28=00, d or r) OR (B29\_1a= d or r) OR (B29\_1b=d or)

Question Text: {Are you/Is NAME} not working because ...

{You are/NAME is} caring for someone else.

| VALUE | VLABEL         | FREQUENCY | PERCENT | CUM_PCT |
|-------|----------------|-----------|---------|---------|
|       | .=LOGICAL SKIP | 841       | 20.70   | 20.70   |
| .D    | .D=DON'T KNOW  | 10        | 0.25    | 20.95   |
| .R    | .R=REFUSED     | 2         | 0.05    | 21.00   |
| 0     | 0=NO           | 2,847     | 70.09   | 91.09   |
| 1     | 1=YES          | 362       | 8.91    | 100.00  |

Variable Name: R5\_B25\_F

Variable Number: 20

N: 4062

Width: 8

Type: Num

Format: YESNO

Label: Not Working b/c Can't Find Job Want

Universe: (B28=00, d or r) OR (B29\_1a= d or r) OR (B29\_1b=d or)

Question Text: {Are you/Is NAME} not working because ...

{You/NAME} cannot find a job {you want/ (he/she) wants}.

| VALUE | VLABEL         | FREQUENCY | PERCENT | CUM_PCT |
|-------|----------------|-----------|---------|---------|
|       | .=LOGICAL SKIP | 841       | 20.70   | 20.70   |
| .D    | .D=DON'T KNOW  | 29        | 0.71    | 21.42   |
| .R    | .R=REFUSED     | 3         | 0.07    | 21.49   |
| 0     | 0=NO           | 2,788     | 68.64   | 90.13   |
| 1     | 1=YES          | 401       | 9.87    | 100.00  |

Variable Name: R5\_B25\_G

Variable Number: 21

N: 4062

Width: 8

Type: Num

Format: YESNO

Label: Not working b/c Finishing School

Universe: (B28=00, d or r) OR (B29\_1a= d or r) OR (B29\_1b=d or)

Question Text: {Are you/Is NAME} not working because ...

{You are/NAME is} waiting to finish school or a training program.

| VALUE | VLABEL         | FREQUENCY | PERCENT | CUM_PCT |
|-------|----------------|-----------|---------|---------|
|       | .=LOGICAL SKIP | 841       | 20.70   | 20.70   |
| .D    | .D=DON'T KNOW  | 7         | 0.17    | 20.88   |
| .R    | .R=REFUSED     | 2         | 0.05    | 20.93   |
| 0     | 0=NO           | 3,003     | 73.93   | 94.85   |
| 1     | 1=YES          | 209       | 5.15    | 100.00  |

Variable Name: R5\_B25\_H

Variable Number: 22

N: 4062

Width: 8

Type: Num

Format: YESNO

Label: Not working b/c Workplaces Not Accessible

Universe: (B28=00, d or r) OR (B29\_1a= d or r) OR (B29\_1b=d or)

Question Text: {Are you/Is NAME} not working because ...

Workplaces are not accessible to people with {your/NAME's} disability.

| VALUE | VLABEL         | FREQUENCY | PERCENT | CUM_PCT |
|-------|----------------|-----------|---------|---------|
|       | .=LOGICAL SKIP | 841       | 20.70   | 20.70   |
| .D    | .D=DON'T KNOW  | 149       | 3.67    | 24.37   |
| .R    | .R=REFUSED     | 5         | 0.12    | 24.50   |
| 0     | 0=NO           | 2,063     | 50.79   | 75.28   |
| 1     | 1=YES          | 1,004     | 24.72   | 100.00  |

Variable Name: R5\_B25\_I

Variable Number: 23

N: 4062

Width: 8

Type: Num

Format: YESNO

Label: Not Working b/c Lose Benefits

Universe: (B28=00, d or r) OR (B29\_1a= d or r) OR (B29\_1b=d or)

Question Text: {Are you/Is NAME} not working because ...

{You do/NAME does} not want to lose benefits such as disability, worker's

compensation, or Medicaid.

| VALUE | VLABEL         | FREQUENCY | PERCENT | CUM_PCT |
|-------|----------------|-----------|---------|---------|
|       | .=LOGICAL SKIP | 841       | 20.70   | 20.70   |
| .D    | .D=DON'T KNOW  | 40        | 0.98    | 21.69   |
| .R    | .R=REFUSED     | 5         | 0.12    | 21.81   |
| 0     | 0=NO           | 2,659     | 65.46   | 87.27   |
| 1     | 1=YES          | 517       | 12.73   | 100.00  |

Variable Name: R5\_B25\_J

Variable Number: 24

N: 4062

Width: 8

Type: Num

Format: YESNO

Label: Not Working b/c Discouraging

Universe: (B28=00, d or r) OR (B29\_1a= d or r) OR (B29\_1b=d or)

Question Text: {Are you/Is NAME} not working because ...

{Your/NAME's} previous attempts to work have been discouraging.

| VALUE | VLABEL         | FREQUENCY | PERCENT | CUM_PCT |
|-------|----------------|-----------|---------|---------|
|       | .=LOGICAL SKIP | 841       | 20.70   | 20.70   |
| .D    | .D=DON'T KNOW  | 69        | 1.70    | 22.40   |
| .R    | .R=REFUSED     | 3         | 0.07    | 22.48   |
| 0     | 0=NO           | 2,181     | 53.69   | 76.17   |
| 1     | 1=YES          | 968       | 23.83   | 100.00  |

Variable Name: R5\_B25\_L

Variable Number: 25

N: 4062

Width: 8

Type: Num

Format: YESNO

Label: Not Working b/c Others Don't Think Can Work

Universe: (B28=00, d or r) OR (B29\_1a= d or r) OR (B29\_1b=d or)

Question Text: {Are you/Is NAME} not working because ...

Others do not think {you/NAME} can work.

| VALUE | VLABEL         | FREQUENCY | PERCENT | CUM_PCT |
|-------|----------------|-----------|---------|---------|
|       | .=LOGICAL SKIP | 841       | 20.70   | 20.70   |
| .D    | .D=DON'T KNOW  | 83        | 2.04    | 22.75   |
| .R    | .R=REFUSED     | 9         | 0.22    | 22.97   |
| 0     | 0=NO           | 2,317     | 57.04   | 80.01   |
| 1     | 1=YES          | 812       | 19.99   | 100.00  |

Variable Name: R5\_B25\_M

Variable Number: 26

N: 4062

Width: 8

Type: Num

Format: YESNO

Label: Not working b/c Employers Won't Give Chance

Universe: (B28=00, d or r) OR (B29\_1a= d or r) OR (B29\_1b=d or)

Question Text: {Are you/Is NAME} not working because ...

Employers will not give {you/NAME} a chance to show that {you/he/she}

can work.

| VALUE | VLABEL         | FREQUENCY | PERCENT | CUM_PCT |
|-------|----------------|-----------|---------|---------|
|       | .=LOGICAL SKIP | 841       | 20.70   | 20.70   |
| .D    | .D=DON'T KNOW  | 115       | 2.83    | 23.54   |
| .R    | .R=REFUSED     | 4         | 0.10    | 23.63   |
| 0     | 0=NO           | 2,476     | 60.96   | 84.59   |
| 1     | 1=YES          | 626       | 15.41   | 100.00  |
|       |                |           |         |         |

Variable Name: R5\_B25\_N

Variable Number: 27

N: 4062

Width: 8

Type: Num

Format: YESNO

Label: Not Working b/c Can't find a job/job market is bad

Universe: (B28=00, d or r) OR (B29\_1a= d or r) OR (B29\_1b=d or)

Question Text: {Are you/Is NAME} not working because ...

{You/NAME} does not have the special equipment or medical devices that

{you /he/she} would need in order to work.

User Note: Question added at Round 3.

| VALUE | VLABEL         | FREQUENCY | PERCENT | CUM_PCT |
|-------|----------------|-----------|---------|---------|
|       | .=LOGICAL SKIP | 841       | 20.70   | 20.70   |
| 0     | 0=NO           | 3,211     | 79.05   | 99.75   |
| 1     | 1=YES          | 10        | 0.25    | 100.00  |

Variable Name: R5\_B25\_O

Variable Number: 28

N: 4062

Width: 8

Type: Num

Format: YESNO

Label: Not Working b/c Lack skills

Universe: (B28=00, d or r) OR (B29\_1a= d or r) OR (B29\_1b=d or)

Question Text: {Are you/Is NAME} not working because ...

 $\{You/NAME\}$  cannot get the personal assistance  $\{you\ need\ /\ he\ needs\ /\ she$ 

needs} in order to get read for work each day.

User Note: Question added at Round 3.

| VALUE | VLABEL         | FREQUENCY | PERCENT | CUM_PCT |
|-------|----------------|-----------|---------|---------|
|       | .=LOGICAL SKIP | 841       | 20.70   | 20.70   |
| 0     | 0=NO           | 3,193     | 78.61   | 99.31   |
| 1     | 1=YES          | 28        | 0.69    | 100.00  |

Variable Number: 29

N: 4062

Width: 8

Type: Num

Format: YESNO

Label: Not Working b/c no Special Equipment or Devices

Universe: (B28=00, d or r) OR (B29\_1a= d or r) OR (B29\_1b=d or)

Question Text: {Are you/Is NAME} not working because ...

{You/NAME} cannot find a job / job market is bad.

User Note: Category created during back-coding based on responses to B27 (other

reasons

not working).

| VALUE | VLABEL         | FREQUENCY | PERCENT | CUM_PCT |
|-------|----------------|-----------|---------|---------|
|       | .=LOGICAL SKIP | 841       | 20.70   | 20.70   |
| .D    | .D=DON'T KNOW  | 59        | 1.45    | 22.16   |
| .R    | .R=REFUSED     | 4         | 0.10    | 22.26   |
| 0     | 0=NO           | 2,820     | 69.42   | 91.68   |
| 1     | 1=YES          | 338       | 8.32    | 100.00  |

Variable Number: 30

N: 4062

Width: 8

Type: Num

Format: YESNO

Label: Not Working b/c no Personal Assistance

Universe: (B28=00, d or r) OR (B29\_1a= d or r) OR (B29\_1b=d or)

Question Text: {Are you/Is NAME} not working because ...

{You/NAME} lacks skills.

User Note: Category created during back-coding based on responses to B27 (other

reasons

not working).

| VALUE | VLABEL         | FREQUENCY | PERCENT | CUM_PCT |
|-------|----------------|-----------|---------|---------|
|       | .=LOGICAL SKIP | 841       | 20.70   | 20.70   |
| .D    | .D=DON'T KNOW  | 34        | 0.84    | 21.54   |
| .R    | .R=REFUSED     | 3         | 0.07    | 21.61   |
| 0     | 0=NO           | 2,801     | 68.96   | 90.57   |
| 1     | 1=YES          | 383       | 9.43    | 100.00  |

Variable Number: 31

N: 4062

Width: 8

Type: Num

Format: YESNO

Label: Other Reasons Not Currently Working

Universe: (B28=00, d, r) OR (B29\_1a= d or r) OR (B29\_1b=d or r)

Question Text: Are there any other reasons why {you are/NAME is} not working that I did

not mention?

| VALUE | VLABEL         | FREQUENCY | PERCENT | CUM_PCT |
|-------|----------------|-----------|---------|---------|
|       | .=LOGICAL SKIP | 841       | 20.70   | 20.70   |
| .D    | .D=DON'T KNOW  | 13        | 0.32    | 21.02   |
| .R    | .R=REFUSED     | 2         | 0.05    | 21.07   |
| 0     | 0=NO           | 3,037     | 74.77   | 95.84   |
| 1     | 1=YES          | 169       | 4.16    | 100.00  |

Variable Number: 32

N: 4062

Width: 8

Type: Num

Format: YESNO

Label: Looked for Work in Last 4 Weeks

Universe: (B24=00,d,r)

Question Text: {Have you/has NAME} been looking for work during the last four weeks?

| VALUE | VLABEL         | FREQUENCY | PERCENT | CUM_PCT |
|-------|----------------|-----------|---------|---------|
|       | .=LOGICAL SKIP | 444       | 10.93   | 10.93   |
| .D    | .D=DON'T KNOW  | 2         | 0.05    | 10.98   |
| .R    | .R=REFUSED     | 1         | 0.02    | 11.00   |
| 0     | 0=NO           | 3,218     | 79.22   | 90.23   |
| 1     | 1=YES          | 397       | 9.77    | 100.00  |

Variable Number: 33

N: 4062

Width: 8

Type: Num

Format: STDTTYPE

Label: Looking for Part or Full Time Work

Universe: (B28=01)

Question Text: Are {you/NAME} looking for part-time or full-time work?

| VALUE | VLABEL         | FREQUENCY | PERCENT | CUM_PCT |
|-------|----------------|-----------|---------|---------|
|       | .=LOGICAL SKIP | 3,665     | 90.23   | 90.23   |
| .D    | .D=DON'T KNOW  | 9         | 0.22    | 90.45   |
| .R    | .R=REFUSED     | 1         | 0.02    | 90.47   |
| 1     | 1=FULL-TIME    | 105       | 2.58    | 93.06   |
| 2     | 2=PART-TIME    | 282       | 6.94    | 100.00  |

Variable Number: 34

N: 4062

Width: 8

Type: Num

Format: YESNO

Label: Contacted Unemploy Office to Look For Work

Universe: (B28=01)

Question Text: Next, I am going to read you a list of things that some people do to look for

work. Please tell me whether or not {you/NAME} did any of these things

during the last four weeks.

To look for work in the last four weeks did {you/he/she} ...

Contact {your/his/her} state's unemployment office?

| VALUE | VLABEL         | FREQUENCY | PERCENT | CUM_PCT |
|-------|----------------|-----------|---------|---------|
|       | .=LOGICAL SKIP | 3,665     | 90.23   | 90.23   |
| .D    | .D=DON'T KNOW  | 2         | 0.05    | 90.28   |
| 0     | 0=NO           | 351       | 8.64    | 98.92   |
| 1     | 1=YES          | 44        | 1.08    | 100.00  |

Variable Number: 35

N: 4062

Width: 8

Type: Num

Format: YESNO

Label: Contacted Friends/Rels to Look For Work

Universe: (B28=01)

Question Text: To look for work in the last four weeks did {you/he/she} ...

Ask friends or relatives?

| VALUE | VLABEL         | FREQUENCY | PERCENT | CUM_PCT |
|-------|----------------|-----------|---------|---------|
|       | .=LOGICAL SKIP | 3,665     | 90.23   | 90.23   |
| 0     | 0=NO           | 127       | 3.13    | 93.35   |
| 1     | 1=YES          | 270       | 6.65    | 100.00  |

Variable Number: 36

N: 4062

Width: 8

Type: Num

Format: YESNO

Label: Looked at Ads to Look For Work

Universe: (B28=01)

Question Text: To look for work in the last four weeks did {you/he/she} ...

Look through job advertisements in a newspaper or on the internet?

| VALUE | VLABEL         | FREQUENCY | PERCENT | CUM_PCT |
|-------|----------------|-----------|---------|---------|
|       | .=LOGICAL SKIP | 3,665     | 90.23   | 90.23   |
| .D    | .D=DON'T KNOW  | 1         | 0.02    | 90.25   |
| 0     | 0=NO           | 123       | 3.03    | 93.28   |
| 1     | 1=YES          | 273       | 6.72    | 100.00  |

Variable Number: 37

N: 4062

Width: 8

Type: Num

Format: YESNO

Label: Contacted State VR to Look For Work

Universe: (B28=01)

Question Text: To look for work in the last four weeks did {you/he/she} ...

Contact the State Vocational Rehabilitation Agency or {VR Name from

{NAME's} current state}?

| VALUE | VLABEL         | FREQUENCY | PERCENT | CUM_PCT |
|-------|----------------|-----------|---------|---------|
|       | .=LOGICAL SKIP | 3,665     | 90.23   | 90.23   |
| .D    | .D=DON'T KNOW  | 7         | 0.17    | 90.40   |
| 0     | 0=NO           | 311       | 7.66    | 98.06   |
| 1     | 1=YES          | 79        | 1.94    | 100.00  |

Variable Number: 38

N: 4062

Width: 8

Type: Num

Format: YESNO

Label: Contacted Indep Living Center to Look For Work

Universe: (B28=01)

Question Text: To look for work in the last four weeks did {you/he/she} ...

Contact a local independent living center?

| VALUE | VLABEL         | FREQUENCY | PERCENT | CUM_PCT |
|-------|----------------|-----------|---------|---------|
|       | .=LOGICAL SKIP | 3,665     | 90.23   | 90.23   |
| .D    | .D=DON'T KNOW  | 7         | 0.17    | 90.40   |
| .R    | .R=REFUSED     | 1         | 0.02    | 90.42   |
| 0     | 0=NO           | 367       | 9.03    | 99.46   |
| 1     | 1=YES          | 22        | 0.54    | 100.00  |

Variable Number: 39

N: 4062

Width: 8

Type: Num

Format: YESNO

Label: Contacted Employ Agency to Look For Work

Universe: (B28=01)

Question Text: To look for work in the last four weeks did {you/he/she} ...

Contact a private employment agency or program?

| VALUE | VLABEL         | FREQUENCY | PERCENT | CUM_PCT |
|-------|----------------|-----------|---------|---------|
|       | .=LOGICAL SKIP | 3,665     | 90.23   | 90.23   |
| .D    | .D=DON'T KNOW  | 5         | 0.12    | 90.35   |
| 0     | 0=NO           | 316       | 7.78    | 98.13   |
| 1     | 1=YES          | 76        | 1.87    | 100.00  |

Variable Number: 40

N: 4062

Width: 8

Type: Num

Format: YESNO

Label: Contact a former employer in person, by mail or email, or by phone

Universe: (B28=01)

Question Text: To look for work in the last four weeks did {you/he/she} ...

Contact any former employers in person, by mail or email, or by phone?

| VALUE | VLABEL         | FREQUENCY | PERCENT | CUM_PCT |
|-------|----------------|-----------|---------|---------|
|       | .=LOGICAL SKIP | 3,665     | 90.23   | 90.23   |
| .D    | .D=DON'T KNOW  | 3         | 0.07    | 90.30   |
| 0     | 0=NO           | 270       | 6.65    | 96.95   |
| 1     | 1=YES          | 124       | 3.05    | 100.00  |

Variable Number: 41

N: 4062

Width: 8

Type: Num

Format: YESNO

Label: Contacted Employers to Look For Work

Universe: (B28=01)

Question Text: To look for work in the last four weeks did {you/he/she} ...

Contact any other employers in person, by mail or email, or by phone?

| VALUE | VLABEL         | FREQUENCY | PERCENT | CUM_PCT |
|-------|----------------|-----------|---------|---------|
|       | .=LOGICAL SKIP | 3,665     | 90.23   | 90.23   |
| .D    | .D=DON'T KNOW  | 5         | 0.12    | 90.35   |
| 0     | 0=NO           | 229       | 5.64    | 95.99   |
| 1     | 1=YES          | 163       | 4.01    | 100.00  |

Variable Number: 42

N: 4062

Width: 8

Type: Num

Format: YESNO

Label: Did Something Else to Look For Work

Universe: (B28=01)

Question Text: To look for work in the last four weeks did {you/he/she} ...

Do anything else that I didn't mention?

| VALUE | VLABEL         | FREQUENCY | PERCENT | CUM_PCT |
|-------|----------------|-----------|---------|---------|
|       | .=LOGICAL SKIP | 3,665     | 90.23   | 90.23   |
| 0     | 0=NO           | 375       | 9.23    | 99.46   |
| 1     | 1=YES          | 22        | 0.54    | 100.00  |

Variable Name: R5\_B29\_1A

Variable Number: 43

N: 4062

Width: 8

Type: Num

Format: YESNO

Label: Received Any Job Offers within the Past 4 Weeks

Universe: (B28=01)

Question Text: {Have/Has} {you/NAME} received any job offers within the past four

weeks?

| VALUE | VLABEL         | FREQUENCY | PERCENT | CUM_PCT |
|-------|----------------|-----------|---------|---------|
|       | .=LOGICAL SKIP | 3,665     | 90.23   | 90.23   |
| 0     | 0=NO           | 341       | 8.39    | 98.62   |
| 1     | 1=YES          | 56        | 1.38    | 100.00  |

Variable Name: R5\_B29\_7\_A

Variable Number: 44

N: 4062

Width: 8

Type: Num

Format: YESNO

Label: Unable to Find Job b/c no Special Equipment or Devices

Universe: (B29\_1a=00)

Question Text: Now I am going to read you a list of reasons why people are sometimes

unable to find a job. Please tell me if any of these are reasons why

{you/NAME} {have/has} not found a job that {you/he/she} {think/thinks} is

right for you.

{You/NAME} would need special equipment or medical devices to work

which {you do /he does /she does} not currently have.

| VALUE | VLABEL         | FREQUENCY | PERCENT | CUM_PCT |
|-------|----------------|-----------|---------|---------|
|       | .=LOGICAL SKIP | 3,721     | 91.61   | 91.61   |
| .D    | .D=DON'T KNOW  | 2         | 0.05    | 91.65   |
| 0     | 0=NO           | 281       | 6.92    | 98.57   |
| 1     | 1=YES          | 58        | 1.43    | 100.00  |

Variable Name: R5\_B29\_7\_B

Variable Number: 45

N: 4062

Width: 8

Type: Num

Format: YESNO

Label: Unable to Find Job b/c no Personal Assistance

Universe: (B29\_1a=00)

Question Text: Please tell me if any of these are reasons why {you/NAME} {have/has} not

found a job that {you/he/she} {think/thinks} is right for you.

{You/NAME} {do/does} not have the personal assistance {you/he/she}

{need/needs} to get ready for work each day.

| VALUE | VLABEL         | FREQUENCY | PERCENT | CUM_PCT |
|-------|----------------|-----------|---------|---------|
|       | .=LOGICAL SKIP | 3,721     | 91.61   | 91.61   |
| .D    | .D=DON'T KNOW  | 2         | 0.05    | 91.65   |
| 0     | 0=NO           | 289       | 7.11    | 98.77   |
| 1     | 1=YES          | 50        | 1.23    | 100.00  |

Variable Name: R5\_B29\_7\_C

Variable Number: 46

N: 4062

Width: 8

Type: Num

Format: YESNO

Label: Unable to Find Job b/c no Help Caring for Others

Universe: (B29\_1a=00)

Question Text: Please tell me if any of these are reasons why {you/NAME} {have/has} not

found a job that {you/he/she} {think/thinks} is right for you.

{You/NAME} cannot get the help that {you need/ he needs/ she needs}

caring for children or others.

| VALUE | VLABEL         | FREQUENCY | PERCENT | CUM_PCT |
|-------|----------------|-----------|---------|---------|
|       | .=LOGICAL SKIP | 3,721     | 91.61   | 91.61   |
| .D    | .D=DON'T KNOW  | 1         | 0.02    | 91.63   |
| .R    | .R=REFUSED     | 1         | 0.02    | 91.65   |
| 0     | 0=NO           | 282       | 6.94    | 98.60   |
| 1     | 1=YES          | 57        | 1.40    | 100.00  |

Variable Name: R5\_B29\_7\_D

Variable Number: 47

N: 4062

Width: 8

Type: Num

Format: YESNO

Label: Unable to Find Job b/c no Reliable Transportation

Universe: (B29\_1a=00)

Question Text: Please tell me if any of these are reasons why {you/NAME} {have/has} not

found a job that {you/he/she} {think/thinks} is right for you.

 $\{You/NAME\}\ \{do/does\}\ not\ have\ reliable\ transportation\ to\ and\ from\ work.$ 

| VALUE | VLABEL         | FREQUENCY | PERCENT | CUM_PCT |
|-------|----------------|-----------|---------|---------|
|       | .=LOGICAL SKIP | 3,721     | 91.61   | 91.61   |
| .D    | .D=DON'T KNOW  | 1         | 0.02    | 91.63   |
| .R    | .R=REFUSED     | 1         | 0.02    | 91.65   |
| 0     | 0=NO           | 189       | 4.65    | 96.31   |
| 1     | 1=YES          | 150       | 3.69    | 100.00  |
|       |                |           |         |         |

Variable Name: R5\_B29\_7\_E

Variable Number: 48

N: 4062

Width: 8

Type: Num

Format: YESNO

Label: Unable to Find Job b/c Jobs Do Not Have Flexible Schedule

Universe: (B29\_1a=00)

Question Text: Please tell me if any of these are reasons why {you/NAME} {have/has} not

found a job that {you/he/she} {think/thinks} is right for you.

The jobs that are available do not offer a flexible enough schedule.

| VALUE | VLABEL         | FREQUENCY | PERCENT | CUM_PCT |
|-------|----------------|-----------|---------|---------|
|       | .=LOGICAL SKIP | 3,721     | 91.61   | 91.61   |
| .D    | .D=DON'T KNOW  | 13        | 0.32    | 91.93   |
| 0     | 0=NO           | 191       | 4.70    | 96.63   |
| 1     | 1=YES          | 137       | 3.37    | 100.00  |

Variable Name: R5\_B29\_7\_F

Variable Number: 49

N: 4062

Width: 8

Type: Num

Format: YESNO

Label: Unable to Find Job b/c no Jobs Qualified for

Universe: (B29\_1a=00)

Question Text: Please tell me if any of these are reasons why {you/NAME} {have/has} not

found a job that {you/he/she} {think/thinks} is right for you.

{You/NAME} cannot find a job {you are/he is/she is} qualified for.

| VALUE | VLABEL         | FREQUENCY | PERCENT | CUM_PCT |
|-------|----------------|-----------|---------|---------|
|       | .=LOGICAL SKIP | 3,721     | 91.61   | 91.61   |
| .D    | .D=DON'T KNOW  | 1         | 0.02    | 91.63   |
| .R    | .R=REFUSED     | 2         | 0.05    | 91.68   |
| 0     | 0=NO           | 147       | 3.62    | 95.30   |
| 1     | 1=YES          | 191       | 4.70    | 100.00  |

Variable Name: R5\_B29\_7\_G

Variable Number: 50

N: 4062

Width: 8

Type: Num

Format: YESNO

Label: Unable to Find Job b/c Jobs Do Not Pay Enough

Universe: (B29\_1a=00)

Question Text: Please tell me if any of these are reasons why {you/NAME} {have/has} not

found a job that {you/he/she} {think/thinks} is right for you.

The jobs that are available do not pay enough.

| VALUE | VLABEL         | FREQUENCY | PERCENT | CUM_PCT |
|-------|----------------|-----------|---------|---------|
|       | .=LOGICAL SKIP | 3,721     | 91.61   | 91.61   |
| .D    | .D=DON'T KNOW  | 6         | 0.15    | 91.75   |
| .R    | .R=REFUSED     | 1         | 0.02    | 91.78   |
| 0     | 0=NO           | 238       | 5.86    | 97.64   |
| 1     | 1=YES          | 96        | 2.36    | 100.00  |

Variable Name: R5\_B29\_7\_H

Variable Number: 51

N: 4062

Width: 8

Type: Num

Format: YESNO

Label: Unable to Find Job b/c Employers Won't Give Chance to Show Can Work

Universe: (B29\_1a=00)

Question Text: Please tell me if any of these are reasons why {you/NAME} {have/has} not

found a job that {you/he/she} {think/thinks} is right for you.

Employers will not give {you/NAME} a chance to show that {you/he/she}

can work.

| VALUE | VLABEL         | FREQUENCY | PERCENT | CUM_PCT |
|-------|----------------|-----------|---------|---------|
|       | .=LOGICAL SKIP | 3,721     | 91.61   | 91.61   |
| .D    | .D=DON'T KNOW  | 11        | 0.27    | 91.88   |
| .R    | .R=REFUSED     | 1         | 0.02    | 91.90   |
| 0     | 0=NO           | 127       | 3.13    | 95.03   |
| 1     | 1=YES          | 202       | 4.97    | 100.00  |

Variable Name: R5\_B29\_7\_I

Variable Number: 52

N: 4062

Width: 8

Type: Num

Format: YESNO

Label: Unable to Find Job b/c no Health Insurance Benefits

Universe: (B29\_1a=00)

Question Text: Please tell me if any of these are reasons why {you/NAME} {have/has} not

found a job that {you/he/she} {think/thinks} is right for you.

The jobs that are available do not offer health insurance benefits.

| VALUE | VLABEL         | FREQUENCY | PERCENT | CUM_PCT |
|-------|----------------|-----------|---------|---------|
|       | .=LOGICAL SKIP | 3,721     | 91.61   | 91.61   |
| .D    | .D=DON'T KNOW  | 17        | 0.42    | 92.02   |
| .R    | .R=REFUSED     | 1         | 0.02    | 92.05   |
| 0     | 0=NO           | 240       | 5.91    | 97.96   |
| 1     | 1=YES          | 83        | 2.04    | 100.00  |
|       |                |           |         |         |

Variable Name: R5\_B29\_7\_J

Variable Number: 53

N: 4062

Width: 8

Type: Num

Format: YESNO

Label: Unable to Find Job b/c Would Lose Benefits

Universe: (B29\_1a=00)

Question Text: Please tell me if any of these are reasons why {you/NAME} {have/has} not

found a job that {you/he/she} {think/thinks} is right for you.

{You/NAME} would lose benefits (you need / he needs / she needs) like Social Security, disability insurance, workers' compensation, or Medicaid if

{you/he/she} took a job.

| VALUE | VLABEL         | FREQUENCY | PERCENT | CUM_PCT |
|-------|----------------|-----------|---------|---------|
| •     | .=LOGICAL SKIP | 3,721     | 91.61   | 91.61   |
| .D    | .D=DON'T KNOW  | 10        | 0.25    | 91.85   |
| 0     | 0=NO           | 188       | 4.63    | 96.48   |
| 1     | 1=YES          | 143       | 3.52    | 100.00  |

Variable Name: R5\_B29\_7\_K

Variable Number: 54

N: 4062

Width: 8

Type: Num

Format: YESNO

Label: Unable to Find Job for Other Reason

Universe: (B29\_1a=00)

Question Text: Is there anything else that I did not mention that is a reason why {you/Name}

{have/has} not been able to find a job?

| VALUE | VLABEL         | FREQUENCY | PERCENT | CUM_PCT |
|-------|----------------|-----------|---------|---------|
|       | .=LOGICAL SKIP | 3,721     | 91.61   | 91.61   |
| .D    | .D=DON'T KNOW  | 2         | 0.05    | 91.65   |
| 0     | 0=NO           | 279       | 6.87    | 98.52   |
| 1     | 1=YES          | 60        | 1.48    | 100.00  |

Variable Number: 55

N: 4062

Width: 8

Type: Num

Format: YESNO

Label: Worked in 2014

Universe: (All)

Question Text: Did {you/NAME} work at a job or business for pay or profit anytime in

2014?

| VALUE | VLABEL        | FREQUENCY | PERCENT | CUM_PCT |
|-------|---------------|-----------|---------|---------|
| .D    | .D=DON'T KNOW | 12        | 0.30    | 0.30    |
| .R    | .R=REFUSED    | 2         | 0.05    | 0.34    |
| 0     | 0=NO          | 3,441     | 84.71   | 85.06   |
| 1     | 1=YES         | 607       | 14.94   | 100.00  |

Variable Number: 56

N: 4062

Width: 8

Type: Num

Format: YESNO

Label: Worked For Pay Since Receiving Disability Benefits

Universe: (B24=0, d, r and B30=0, d, r)

Question Text: {Have you/ has NAME} worked for pay since {you/NAME} started receiving

disability benefits?

| VALUE | VLABEL         | FREQUENCY | PERCENT | CUM_PCT |
|-------|----------------|-----------|---------|---------|
|       | .=LOGICAL SKIP | 682       | 16.79   | 16.79   |
| .D    | .D=DON'T KNOW  | 22        | 0.54    | 17.33   |
| .M    | .M=MISSING     | 1         | 0.02    | 17.36   |
| .R    | .R=REFUSED     | 4         | 0.10    | 17.45   |
| 0     | 0=NO           | 2,912     | 71.69   | 89.14   |
| 1     | 1=YES          | 441       | 10.86   | 100.00  |

Variable Number: 57

N: 4062

Width: 8

Type: Num

Format: YESNO

Label: Goals Include Working

Universe: (All)

Question Text: Do {your/NAME} personal goals include working at a job, moving up in a

job, or learning new job skills?

| VALUE | VLABEL        | FREQUENCY | PERCENT | CUM_PCT |
|-------|---------------|-----------|---------|---------|
| .D    | .D=DON'T KNOW | 113       | 2.78    | 2.78    |
| .R    | .R=REFUSED    | 16        | 0.39    | 3.18    |
| 0     | 0=NO          | 1,902     | 46.82   | 50.00   |
| 1     | 1=YES         | 2,031     | 50.00   | 100.00  |

Variable Number: 58

N: 4062

Width: 8

Type: Num

Format: YESNO

Label: Goals Include Stop Receiving Benefits

Universe: (All)

Question Text: Do {you/NAME's} personal goals include someday working and earning

enough to stop receiving Social Security disability benefits?

| VALUE | VLABEL        | FREQUENCY | PERCENT | CUM_PCT |
|-------|---------------|-----------|---------|---------|
| .D    | .D=DON'T KNOW | 218       | 5.37    | 5.37    |
| .R    | .R=REFUSED    | 20        | 0.49    | 5.86    |
| 0     | 0=NO          | 1,839     | 45.27   | 51.13   |
| 1     | 1=YES         | 1,985     | 48.87   | 100.00  |

Variable Number: 59

N: 4062

Width: 8

Type: Num

Format: YESNO

Label: Ever Discuss Work Goals

Universe: (All)

Question Text: {Do you/does NAME} ever discuss work and career goals with family,

friends, or anyone else?

| VALUE | VLABEL        | FREQUENCY | PERCENT | CUM_PCT |
|-------|---------------|-----------|---------|---------|
| .D    | .D=DON'T KNOW | 6         | 0.15    | 0.15    |
| .R    | .R=REFUSED    | 3         | 0.07    | 0.22    |
| 0     | 0=NO          | 2,047     | 50.39   | 50.62   |
| 1     | 1=YES         | 2,006     | 49.38   | 100.00  |

Variable Number: 60

N: 4062

Width: 8

Type: Num

Format: WRKGOAL

Label: Who Discuss Work Goals w/ Most

Universe: (B38 =01)

Question Text: Who {do you/does NAME} discuss {your/his/her} work goals with the most?

User Note: Response category 10 added as a result of back-coding responses to B39=9

(other).

| VALUE | VLABEL                   | FREQUENCY | PERCENT | CUM_PCT |
|-------|--------------------------|-----------|---------|---------|
|       | .=LOGICAL SKIP           | 2,056     | 50.62   | 50.62   |
| .D    | .D=DON'T KNOW            | 10        | 0.25    | 50.86   |
| .R    | .R=REFUSED               | 7         | 0.17    | 51.03   |
| 1     | 1=PARENT/GUARDIAN        | 727       | 17.90   | 68.93   |
| 2     | 2=SPOUSE/PARTNER         | 420       | 10.34   | 79.27   |
| 3     | 3=FRIEND                 | 217       | 5.34    | 84.61   |
| 4     | 4=JOB COACH              | 7         | 0.17    | 84.79   |
| 5     | 5=EMPLOYER/SUPERVISOR    | 4         | 0.10    | 84.88   |
| 6     | 6=OTHER RELATIVE         | 376       | 9.26    | 94.14   |
| 7     | 7=CASE WORKER/COUNSELOR/ | 108       | 2.66    | 96.80   |
|       | PROGRAM STAFF            |           |         |         |
| 8     | 8=MEDICAL PROVIDER       | 57        | 1.40    | 98.20   |
| 9     | 9=OTHER                  | 30        | 0.74    | 98.94   |
| 10    | 10=OTHER NON-RELATIVE    | 43        | 1.06    | 100.00  |

Variable Number: 61

N: 4062

Width: 8

Type: Num

Format: AGREE

Label: Person Discuss Goals w/ Most Thinks Work Should be Goal

Universe: (B38=01 and B39=01-10)

Question Text: Please tell me how much you agree or disagree with the following statement.

Would you say you strongly agree, agree, disagree, or strongly disagree?

{Your/NAME's} {RESPONSE FROM B39} thinks {your/NAME's} personal goals should include working at a job, moving up in a job, or learning new

job skills.

| VALUE | VLABEL              | FREQUENCY | PERCENT | CUM_PCT |
|-------|---------------------|-----------|---------|---------|
|       | .=LOGICAL SKIP      | 2,073     | 51.03   | 51.03   |
| .D    | .D=DON'T KNOW       | 36        | 0.89    | 51.92   |
| .R    | .R=REFUSED          | 6         | 0.15    | 52.07   |
| 1     | 1=STRONGLY AGREE    | 541       | 13.32   | 65.39   |
| 2     | 2=AGREE             | 868       | 21.37   | 86.76   |
| 3     | 3=DISAGREE          | 376       | 9.26    | 96.01   |
| 4     | 4=STRONGLY DISAGREE | 162       | 3.99    | 100.00  |

Variable Number: 62

N: 4062

Width: 8

Type: Num

Format: YESNO

Label: Discuss Work Goals With Someone Else

Universe: (B38=01 and B39=01-10)

Question Text: {Do you/does NAME} discuss {your/his/her} work goals with anyone else?

| VALUE | VLABEL         | FREQUENCY | PERCENT | CUM_PCT |
|-------|----------------|-----------|---------|---------|
|       | .=LOGICAL SKIP | 2,073     | 51.03   | 51.03   |
| .D    | .D=DON'T KNOW  | 22        | 0.54    | 51.58   |
| 0     | 0=NO           | 1,018     | 25.06   | 76.64   |
| 1     | 1=YES          | 949       | 23.36   | 100.00  |

Variable Number: 63

N: 4062

Width: 8

Type: Num

Format: WRKGOAL

Label: Who Else Discuss Work Goals w/ (Second Person)

Universe: (B38=01 and B39=01-10 and B41=01)

Question Text: Who else {do you/does NAME} discuss {your/his/her} work goals with?

User Note: Response category 10 added as a result of back-coding response to B39=9

(other).

| VALUE | VLABEL                   | FREQUENCY | PERCENT | CUM_PCT |
|-------|--------------------------|-----------|---------|---------|
|       | .=LOGICAL SKIP           | 3,113     | 76.64   | 76.64   |
| .D    | .D=DON'T KNOW            | 1         | 0.02    | 76.66   |
| 1     | 1=PARENT/GUARDIAN        | 221       | 5.44    | 82.10   |
| 2     | 2=SPOUSE/PARTNER         | 48        | 1.18    | 83.28   |
| 3     | 3=FRIEND                 | 212       | 5.22    | 88.50   |
| 4     | 4=JOB COACH              | 19        | 0.47    | 88.97   |
| 5     | 5=EMPLOYER/SUPERVISOR    | 13        | 0.32    | 89.29   |
| 6     | 6=OTHER RELATIVE         | 256       | 6.30    | 95.59   |
| 7     | 7=CASE WORKER/COUNSELOR/ | 69        | 1.70    | 97.29   |
|       | PROGRAM STAFF            |           |         |         |
| 8     | 8=MEDICAL PROVIDER       | 41        | 1.01    | 98.30   |
| 9     | 9=OTHER                  | 14        | 0.34    | 98.65   |
| 10    | 10=OTHER NON-RELATIVE    | 55        | 1.35    | 100.00  |

Variable Number: 64

N: 4062

Width: 8

Type: Num

Format: AGREE

Label: Second Person Discuss Goals w/ Thinks Work Should Be Goal

Universe: (B38=01 and B39=01-10 and B41=01 and B42=01-10)

Question Text: Please tell me how much you agree or disagree with the following statement.

Would you say you strongly agree, agree, disagree, or strongly disagree?

{Your/NAME's} {RESPONSE FROM B42] thinks {your/NAME's} personal goals should include working at a job, moving up in a job, or learning new

job skills.

| VALUE | VLABEL              | FREQUENCY | PERCENT | CUM_PCT |
|-------|---------------------|-----------|---------|---------|
|       | .=LOGICAL SKIP      | 3,114     | 76.66   | 76.66   |
| .D    | .D=DON'T KNOW       | 26        | 0.64    | 77.30   |
| 1     | 1=STRONGLY AGREE    | 325       | 8.00    | 85.30   |
| 2     | 2=AGREE             | 391       | 9.63    | 94.93   |
| 3     | 3=DISAGREE          | 137       | 3.37    | 98.30   |
| 4     | 4=STRONGLY DISAGREE | 69        | 1.70    | 100.00  |
|       |                     |           |         |         |

Variable Name: R5\_B44

Variable Number: 65

N: 4062

Width: 8

Type: Num

Format: YESNO

Label: Discuss Work Goals With Anyone Else

Universe: (B38=01 and B39=01-10 and B41=01 and B42=01-10)

Question Text: {Do you/Does NAME} discuss {your/his/her} work goals with anyone else?

| VALUE | VLABEL         | FREQUENCY | PERCENT | CUM_PCT |
|-------|----------------|-----------|---------|---------|
|       | .=LOGICAL SKIP | 3,114     | 76.66   | 76.66   |
| .D    | .D=DON'T KNOW  | 5         | 0.12    | 76.78   |
| 0     | 0=NO           | 664       | 16.35   | 93.13   |
| 1     | 1=YES          | 279       | 6.87    | 100.00  |

Variable Name: R5\_B45

Variable Number: 66

N: 4062

Width: 8

Type: Num

Format: WRKGOAL

Label: Who Else Discuss Work Goals w/ (Third Person)

Universe: (B38=01 and B39=01-10 and B41=01 and B42=01-10 and B44=01)

Question Text: Who else {do you/does NAME} discuss {your/his/her} work goals with?

User Note: Response category 10 added as a result of back-coding responses to B45=9

(other).

| VALUE | VLABEL                   | FREQUENCY | PERCENT | CUM_PCT |
|-------|--------------------------|-----------|---------|---------|
|       | .=LOGICAL SKIP           | 3,783     | 93.13   | 93.13   |
| .D    | .D=DON'T KNOW            | 1         | 0.02    | 93.16   |
| 1     | 1=PARENT/GUARDIAN        | 36        | 0.89    | 94.04   |
| 2     | 2=SPOUSE/PARTNER         | 1         | 0.02    | 94.07   |
| 3     | 3=FRIEND                 | 72        | 1.77    | 95.84   |
| 4     | 4=JOB COACH              | 3         | 0.07    | 95.91   |
| 5     | 5=EMPLOYER/SUPERVISOR    | 3         | 0.07    | 95.99   |
| 6     | 6=OTHER RELATIVE         | 67        | 1.65    | 97.64   |
| 7     | 7=CASE WORKER/COUNSELOR/ | 28        | 0.69    | 98.33   |
|       | PROGRAM STAFF            |           |         |         |
| 8     | 8=MEDICAL PROVIDER       | 27        | 0.66    | 98.99   |
| 9     | 9=OTHER                  | 13        | 0.32    | 99.31   |
| 10    | 10=OTHER NON-RELATIVE    | 28        | 0.69    | 100.00  |

Variable Name: R5\_B46

Variable Number: 67

N: 4062

Width: 8

Type: Num

Format: AGREE

Label: Third Person Discuss Goals w/ Thinks Work Should Be Goal

Universe: (B38=01 and B39=01-10 and B41=01 and B42=01-10 and B44=01 and

B45=01-10,d)

Question Text: Please tell me how much you agree or disagree with the following statement.

Would you say you strongly agree, agree, disagree, or strongly disagree?

{Your/NAME's} {RESPONSE FROM B45} thinks {your/NAME's} personal goals should include working at a job, moving up in a job, or learning new

job skills.

| VALUE | VLABEL              | FREQUENCY | PERCENT | CUM_PCT |
|-------|---------------------|-----------|---------|---------|
|       | .=LOGICAL SKIP      | 3,784     | 93.16   | 93.16   |
| .D    | .D=DON'T KNOW       | 5         | 0.12    | 93.28   |
| 1     | 1=STRONGLY AGREE    | 123       | 3.03    | 96.31   |
| 2     | 2=AGREE             | 106       | 2.61    | 98.92   |
| 3     | 3=DISAGREE          | 32        | 0.79    | 99.70   |
| 4     | 4=STRONGLY DISAGREE | 12        | 0.30    | 100.00  |

Variable Name: R5\_B47\_A

Variable Number: 68

N: 4062

Width: 8

Type: Num

Format: AGREE

Label: See Working for Pay Next Year

Universe: (All)

Question Text: Please tell me how much you agree with the following statements. Would

you say you strongly agree, agree, disagree, or strongly disagree?

You see {yourself/NAME} {(IF B24=01) continuing to work/(IF

B24=00,D,R) working} for pay in the next two years.

| VALUE | VLABEL              | FREQUENCY | PERCENT | CUM_PCT |
|-------|---------------------|-----------|---------|---------|
| .D    | .D=DON'T KNOW       | 103       | 2.54    | 2.54    |
| .R    | .R=REFUSED          | 9         | 0.22    | 2.76    |
| 1     | 1=STRONGLY AGREE    | 502       | 12.36   | 15.12   |
| 2     | 2=AGREE             | 916       | 22.55   | 37.67   |
| 3     | 3=DISAGREE          | 1,240     | 30.53   | 68.19   |
| 4     | 4=STRONGLY DISAGREE | 1,292     | 31.81   | 100.00  |

Variable Name: R5\_B47\_B

Variable Number: 69

N: 4062

Width: 8

Type: Num

Format: AGREE

Label: See Working to Stop Benefits

Universe: (ASK B47b IF B47a=01,02, OTHERWISE GO TO B47c)

Question Text: You see {yourself/NAME} working and earning enough to stop receiving

disability benefits in the next two years.

| VALUE | VLABEL              | FREQUENCY | PERCENT | CUM_PCT |
|-------|---------------------|-----------|---------|---------|
|       | .=LOGICAL SKIP      | 2,644     | 65.09   | 65.09   |
| .D    | .D=DON'T KNOW       | 55        | 1.35    | 66.45   |
| .R    | .R=REFUSED          | 2         | 0.05    | 66.49   |
| 1     | 1=STRONGLY AGREE    | 213       | 5.24    | 71.74   |
| 2     | 2=AGREE             | 454       | 11.18   | 82.91   |
| 3     | 3=DISAGREE          | 450       | 11.08   | 93.99   |
| 4     | 4=STRONGLY DISAGREE | 244       | 6.01    | 100.00  |

Variable Name: R5\_B47\_C

Variable Number: 70

N: 4062

Width: 8

Type: Num

Format: AGREE

Label: See Working for Pay Next Five Years

Universe: (All)

Question Text: You see {yourself/NAME} {(IF B24=01) continuing to work/(IF

B24=00,D,R) working} for pay in the next five years.

| VALUE | VLABEL              | FREQUENCY | PERCENT | CUM_PCT |
|-------|---------------------|-----------|---------|---------|
| .D    | .D=DON'T KNOW       | 160       | 3.94    | 3.94    |
| .R    | .R=REFUSED          | 12        | 0.30    | 4.23    |
| 1     | 1=STRONGLY AGREE    | 531       | 13.07   | 17.31   |
| 2     | 2=AGREE             | 1,109     | 27.30   | 44.61   |
| 3     | 3=DISAGREE          | 1,133     | 27.89   | 72.50   |
| 4     | 4=STRONGLY DISAGREE | 1,117     | 27.50   | 100.00  |

Variable Name: R5\_B47\_D

Variable Number: 71

N: 4062

Width: 8

Type: Num

Format: AGREE

Label: See Working to Stop Benefits Next Five Years

Universe: {ASK B47d IF B47c=01,02, OTHERWISE GO TO B48}

Question Text: You see {yourself/NAME} working and earning enough to stop receiving

disability benefits in the next FIVE years.

| VALUE | VLABEL              | FREQUENCY | PERCENT | CUM_PCT |
|-------|---------------------|-----------|---------|---------|
|       | .=LOGICAL SKIP      | 2,422     | 59.63   | 59.63   |
| .D    | .D=DON'T KNOW       | 61        | 1.50    | 61.13   |
| .R    | .R=REFUSED          | 1         | 0.02    | 61.15   |
| 1     | 1=STRONGLY AGREE    | 330       | 8.12    | 69.28   |
| 2     | 2=AGREE             | 651       | 16.03   | 85.30   |
| 3     | 3=DISAGREE          | 387       | 9.53    | 94.83   |
| 4     | 4=STRONGLY DISAGREE | 210       | 5.17    | 100.00  |

Variable Name: R5\_C\_MAINCONCOLDIAGGRP\_I\_PUB

Variable Number: 72

N: 4062

Width: 8

Type: Num

Format: COLGGRPX

Label: Main Condition Diagnosis Group Collapsed (Code 1), Imputed (Public)

User Note: Grouped as 0=Other, 1=Mental Illness, 2=Cognitive Disability,

3=Muscular/Skeletal,

4=Sensory Disorders for PUF. Cognitive disability includes mental

retardation,

learning disorders, and intracranial injuries.

Construct Specs: If B2=r, C\_MainConColDiagGrp\_1=95. If B2=d,

C MainConColDiagGrp 1=98. If B2 response uncodeable,

C MainConColDiagGrp 1=99. If B2=.L or blank,

C\_MainConColDiagGrp\_1=.L. If C\_MainConICD9\_1=001.0-139.8, 01, 140.0-239.9, 02, 240.0-279.9, 03, 280.0-289.9, 04, 303.00-304.93, 315.39,

320.0-359.9, 06, 390-459.9,

07 460-519.9, 08, 520.0-579.9, 09, 580.0-629.9, 10, 630-677, 11, 680.0-709.9, 12, 740.0-759.9, 14, 760.0-779.9, 15 780.01-784.2, 784.6-799.99, 16,

800.00-853.1, 860-999.9, 17, or 18, C\_MainConColDiagGrp\_1=00. IfC\_MainConICD9\_1=290.0-302.9, 305.00-314.9, 315.4-316, or 05,

C\_MainConColDiagGrp\_1=01. If C\_MainConICD9\_1=317-319, 315.00-

315.09, or 854.00-854.10 C MainConColDiagGrp 1=02. If

C MainConICD9 1=710.0-739.9, or 13, C MainConColDiagGrp 1=03. If

C MainConICD9 1=360.00-389.9, or 784.3-784.5,

C\_MainConColDiagGrp\_1=04 (computed for each condition listed).

| VALUE | VLABEL                  | FREQUENCY | PERCENT | CUM_PCT |
|-------|-------------------------|-----------|---------|---------|
|       | . = LOGICAL SKIP        | 479       | 11.79   | 11.79   |
| 0     | 00=OTHER                | 1,513     | 37.25   | 49.04   |
| 1     | 01=MENTAL ILLNESS       | 1,058     | 26.05   | 75.09   |
| 2     | 02=COGNITIVE DISABILITY | 328       | 8.07    | 83.16   |
| 3     | 03=MUSCULAR/SKELETAL    | 575       | 14.16   | 97.32   |
| 4     | 04=SENSORY DISORDERS    | 109       | 2.68    | 100.00  |

Variable Name: R5\_C\_ADULTCHILD\_ONSET\_I

Variable Number: 73

N: 4062

Width: 8

Type: Num

Format: ACHILD

Label: Adult/Child Onset of Disability, Imputed

| VALUE | VLABEL     | FREQUENCY | PERCENT | CUM_PCT |
|-------|------------|-----------|---------|---------|
| 1     | 1= < 18    | 1,707     | 42.02   | 42.02   |
| 2     | 2= 18 or > | 2,355     | 57.98   | 100.00  |

Variable Name: R5\_C\_WRKDWHENLIM

Variable Number: 74

N: 4062

Width: 4

Type: Num

Format: YESNO

Label: Worked for Pay When First Limited

User Note: Indicates whether sample person was working at time became disabled.

Based on B22 and C\_AdultChildOnset.

Construct Specs: If B22= .L and C\_AdultChildOnset=d or r then C\_WrkdWhenLim

=C AdultChildOnset. If B22= .L and C AdultChildOnset=1 then

 $C\_WrkdWhenLim=0.\ Else,\ C\_WrkdWhenLim=B22.$ 

| VALUE | VLABEL        | FREQUENCY | PERCENT | CUM_PCT |
|-------|---------------|-----------|---------|---------|
| .D    | .D=DON'T KNOW | 37        | 0.91    | 0.91    |
| .R    | .R=REFUSED    | 1         | 0.02    | 0.94    |
| 0     | 0=NO          | 2,332     | 57.41   | 58.35   |
| 1     | 1=YES         | 1,692     | 41.65   | 100.00  |

Variable Name: R5\_C\_EVRWORKED

Variable Number: 75

N: 4062

Width: 8

Type: Num

Format: YESNO

Label: Ever Worked for Pay

User Note: Indicates whether sample person ever worked at time of interview.

Construct Specs: If B36 ne Missing, then C\_EvrWorked= B36. Else if (B24=1 or B30=1 or

B22=1) then C\_EvrWorked=1. Else if (B30=.d) then C\_EvrWorked= .d.

Else if (B30=.r) then C\_EvrWorked=.r. Else, c\_Evrworked=0.

| VALUE | VLABEL        | FREQUENCY | PERCENT | CUM_PCT |
|-------|---------------|-----------|---------|---------|
| .D    | .D=DON'T KNOW | 1         | 0.02    | 0.02    |
| 0     | 0=NO          | 1,169     | 28.78   | 28.80   |
| 1     | 1=YES         | 2,892     | 71.20   | 100.00  |

Variable Name: R5\_C5A\_1

Variable Number: 76

N: 4062

Width: 8

Type: Num

Format: YESNO

Label: Notified SSA Working (Job 1)

Universe: (All)

Question Text: Beneficiaries do not always know that they should report a change in work

status to Social Security. Around that time did {you/NAME} let Social

Security know that {you were/he/she was} working?

| VALUE | VLABEL         | FREQUENCY | PERCENT | CUM_PCT |
|-------|----------------|-----------|---------|---------|
|       | .=LOGICAL SKIP | 3,618     | 89.07   | 89.07   |
| .D    | .D=DON'T KNOW  | 23        | 0.57    | 89.64   |
| 0     | 0=NO           | 87        | 2.14    | 91.78   |
| 1     | 1=YES          | 334       | 8.22    | 100.00  |

Variable Name: R5\_C7\_1

Variable Number: 77

N: 4062

Width: 8

Type: Num

Format: YESNO

Label: Current Job Part of Sheltered Workshop (Job 1)

Universe: (All)

Question Text: There are a number of special work programs available to people with

disabilities. Is {your/NAME's} job part of a sheltered workshop program, transitional employment program, the Business Enterprise Program for the

blind, or a supported employment program?

| VALUE | VLABEL         | FREQUENCY | PERCENT | CUM_PCT |
|-------|----------------|-----------|---------|---------|
|       | .=LOGICAL SKIP | 3,618     | 89.07   | 89.07   |
| .D    | .D=DON'T KNOW  | 42        | 1.03    | 90.10   |
| 0     | 0=NO           | 266       | 6.55    | 96.65   |
| 1     | 1=YES          | 136       | 3.35    | 100.00  |

Variable Name: R5\_C10\_1

Variable Number: 78

N: 4062

Width: 8

Type: Num

Format: YESNO

Label: Paid by Hour at Current Job (Job 1)

Universe: (All)

Question Text: For the purpose of this survey, it is important to obtain some information on

how much {you are/NAME is} paid on this job. On {your/NAME's} main

job {are you/is (he/she)} paid by the hour?

| VALUE | VLABEL         | FREQUENCY | PERCENT | CUM_PCT |
|-------|----------------|-----------|---------|---------|
|       | .=LOGICAL SKIP | 3,618     | 89.07   | 89.07   |
| .D    | .D=DON'T KNOW  | 12        | 0.30    | 89.36   |
| .R    | .R=REFUSED     | 1         | 0.02    | 89.39   |
| 0     | 0=NO           | 87        | 2.14    | 91.53   |
| 1     | 1=YES          | 344       | 8.47    | 100.00  |

Variable Name: R5\_C18\_1

Variable Number: 79

N: 4062

Width: 8

Type: Num

Format: SATSFD

Label: Satisfaction With Current/Main Job

Universe: (C17=00)

Question Text: Taking all things into account, how satisfied {are you/is NAME} with

{your/his/her} {main/current} job? Would you say:

| VALUE | VLABEL                 | FREQUENCY | PERCENT | CUM_PCT |
|-------|------------------------|-----------|---------|---------|
|       | .=LOGICAL SKIP         | 3,760     | 92.57   | 92.57   |
| .D    | .D=DON'T KNOW          | 1         | 0.02    | 92.59   |
| 1     | 1=VERY SATISFIED       | 119       | 2.93    | 95.52   |
| 2     | 2=SOMEWHAT SATISFIED   | 131       | 3.23    | 98.74   |
| 3     | 3=NOT VERY SATISFIED   | 23        | 0.57    | 99.31   |
| 4     | 4=NOT AT ALL SATISFIED | 28        | 0.69    | 100.00  |

Variable Name: R5 C20A 1

Variable Number: 80

N: 4062

Width: 8

Type: Num

Format: YESNO

Label: Employer Offers Health Insurance

Universe: (C19=00)

Question Text: Now, I'd like to ask you a few more questions about {your/NAME's}

{main/current} job. I am going to read to you a list of benefits that some

employers offer their employees. Please tell me whether or not

 $\{your/NAME's\}\ \{main/current\}\ employer\ offers\ \{you/him/her\}\ any\ of\ these$ 

benefits. Does {your/NAME's} employer offer {you/NAME}....

Health care insurance?

| VALUE | VLABEL         | FREQUENCY | PERCENT | CUM_PCT |
|-------|----------------|-----------|---------|---------|
|       | .=LOGICAL SKIP | 3,660     | 90.10   | 90.10   |
| .D    | .D=DON'T KNOW  | 18        | 0.44    | 90.55   |
| .R    | .R=REFUSED     | 3         | 0.07    | 90.62   |
| 0     | 0=NO           | 288       | 7.09    | 97.71   |
| 1     | 1=YES          | 93        | 2.29    | 100.00  |

Variable Name: R5\_C20B\_1

Variable Number: 81

N: 4062

Width: 8

Type: Num

Format: YESNO

Label: Employer Offers Dental

Universe: (C19=00)

Question Text: Does {your/NAME's} employer offer {you/NAME}...

Dental benefits?

| VALUE | VLABEL         | FREQUENCY | PERCENT | CUM_PCT |
|-------|----------------|-----------|---------|---------|
|       | .=LOGICAL SKIP | 3,660     | 90.10   | 90.10   |
| .D    | .D=DON'T KNOW  | 25        | 0.62    | 90.72   |
| .R    | .R=REFUSED     | 2         | 0.05    | 90.77   |
| 0     | 0=NO           | 305       | 7.51    | 98.28   |
| 1     | 1=YES          | 70        | 1.72    | 100.00  |

Variable Name: R5\_C20C\_1

Variable Number: 82

N: 4062

Width: 8

Type: Num

Format: YESNO

Label: Employer Offers Sick Days

Universe: (C19=00)

Question Text: Does {your/NAME's} employer offer {you/NAME}...

Sick days with pay?

| VALUE | VLABEL         | FREQUENCY | PERCENT | CUM_PCT |
|-------|----------------|-----------|---------|---------|
|       | .=LOGICAL SKIP | 3,660     | 90.10   | 90.10   |
| .D    | .D=DON'T KNOW  | 22        | 0.54    | 90.65   |
| .R    | .R=REFUSED     | 1         | 0.02    | 90.67   |
| 0     | 0=NO           | 293       | 7.21    | 97.88   |
| 1     | 1=YES          | 86        | 2.12    | 100.00  |

Variable Name: R5\_C20D\_1

Variable Number: 83

N: 4062

Width: 8

Type: Num

Format: YESNO

Label: Employer Offers Paid Vacation

Universe: (C19=00)

Question Text: Does {your/NAME's} employer offer {you/NAME}...

Paid vacation?

| VALUE | VLABEL         | FREQUENCY | PERCENT | CUM_PCT |
|-------|----------------|-----------|---------|---------|
|       | .=LOGICAL SKIP | 3,660     | 90.10   | 90.10   |
| .D    | .D=DON'T KNOW  | 22        | 0.54    | 90.65   |
| .R    | .R=REFUSED     | 1         | 0.02    | 90.67   |
| 0     | 0=NO           | 264       | 6.50    | 97.17   |
| 1     | 1=YES          | 115       | 2.83    | 100.00  |

Variable Name: R5\_C20H\_1

Variable Number: 84

N: 4062

Width: 8

Type: Num

Format: YESNO

Label: Employer Offers Pension

Universe: (C19=00)

Question Text: Does {your/NAME's} employer offer {you/NAME}...

Pension or retirement benefits?

| VALUE | VLABEL         | FREQUENCY | PERCENT | CUM_PCT |
|-------|----------------|-----------|---------|---------|
|       | .=LOGICAL SKIP | 3,660     | 90.10   | 90.10   |
| .D    | .D=DON'T KNOW  | 31        | 0.76    | 90.87   |
| .R    | .R=REFUSED     | 1         | 0.02    | 90.89   |
| 0     | 0=NO           | 283       | 6.97    | 97.86   |
| 1     | 1=YES          | 87        | 2.14    | 100.00  |

Variable Name: R5\_C22

Variable Number: 85

N: 4062

Width: 8

Type: Num

Format: YESNO

Label: Use Special Work Equip to Work

Universe: (All)

Question Text: {Do you/Does NAME} use any special equipment related to {your/his/her}

disability that helps {you/him/her} work at {your/his/her} job{s}, for

example a brace, cane, wheelchair, modified computer hardware or modified

computer software?

| VALUE | VLABEL         | FREQUENCY | PERCENT | CUM_PCT |
|-------|----------------|-----------|---------|---------|
|       | .=LOGICAL SKIP | 3,618     | 89.07   | 89.07   |
| .D    | .D=DON'T KNOW  | 2         | 0.05    | 89.12   |
| .R    | .R=REFUSED     | 1         | 0.02    | 89.14   |
| 0     | 0=NO           | 354       | 8.71    | 97.86   |
| 1     | 1=YES          | 87        | 2.14    | 100.00  |

Variable Name: R5\_C27

Variable Number: 86

N: 4062

Width: 8

Type: Num

Format: YESNO

Label: Personal Assist Services Used to Work

Universe: (All)

Question Text: {Do you/does NAME} use any personal assistance services related to

{your/his/her} disability that help {you/him/her} work, for example, a job coach, a sign language interpreter, a reader or interpreter for the blind, or a

personal care attendant?

| VALUE | VLABEL         | FREQUENCY | PERCENT | CUM_PCT |
|-------|----------------|-----------|---------|---------|
|       | .=LOGICAL SKIP | 3,618     | 89.07   | 89.07   |
| .D    | .D=DON'T KNOW  | 4         | 0.10    | 89.17   |
| .R    | .R=REFUSED     | 2         | 0.05    | 89.22   |
| 0     | 0=NO           | 325       | 8.00    | 97.22   |
| 1     | 1=YES          | 113       | 2.78    | 100.00  |
|       |                |           |         |         |

Variable Name: R5\_C39\_A

Variable Number: 87

N: 4062

Width: 8

Type: Num

Format: AGREE2X

Label: Pay Good at Current/Main Job

Universe: (RTYPE=1)

Question Text: Again, thinking about {your/his/her} {main/current} job, how much {do

you/does NAME} agree with each of the following statements? Would {you/he/she} say {you/he/she} strongly agree{s}, agree{s}, disagree{s}, or

 $strongly\ disagree \{s\}?$ 

The pay is good.

| VALUE | VLABEL              | FREQUENCY | PERCENT | CUM_PCT |
|-------|---------------------|-----------|---------|---------|
| •     | .=LOGICAL SKIP      | 3,760     | 92.57   | 92.57   |
| .D    | .D=DON'T KNOW       | 1         | 0.02    | 92.59   |
| 1     | 1=STRONGLY AGREE    | 70        | 1.72    | 94.31   |
| 2     | 2=AGREE             | 138       | 3.40    | 97.71   |
| 3     | 3=DISAGREE          | 55        | 1.35    | 99.06   |
| 4     | 4=STRONGLY DISAGREE | 37        | 0.91    | 99.98   |
| 5     | 5=NOT APPLICABLE    | 1         | 0.02    | 100.00  |

Variable Name: R5\_C39\_B

Variable Number: 88

N: 4062

Width: 8

Type: Num

Format: AGREE2X

Label: Benefits Good at Current/Main Job

Universe: (RTYPE=1)

Question Text: Again, thinking about {your/his/her} {main/current} job, how much {do

you/does NAME} agree with each of the following statements? Would {you/he/she} say {you/he/she} strongly agree{s}, agree{s}, disagree{s}, or

 $strongly\ disagree \{s\}?$ 

The benefits are good.

| VALUE | VLABEL              | FREQUENCY | PERCENT | CUM_PCT |
|-------|---------------------|-----------|---------|---------|
|       | .=LOGICAL SKIP      | 3,760     | 92.57   | 92.57   |
| .D    | .D=DON'T KNOW       | 6         | 0.15    | 92.71   |
| 1     | 1=STRONGLY AGREE    | 41        | 1.01    | 93.72   |
| 2     | 2=AGREE             | 87        | 2.14    | 95.86   |
| 3     | 3=DISAGREE          | 64        | 1.58    | 97.44   |
| 4     | 4=STRONGLY DISAGREE | 58        | 1.43    | 98.87   |
| 5     | 5=NOT APPLICABLE    | 46        | 1.13    | 100.00  |

Variable Name: R5\_C39\_C

Variable Number: 89

N: 4062

Width: 8

Type: Num

Format: AGREE2X

Label: Job security Good at Current/Main Job

Universe: (RTYPE=1)

Question Text: Again, thinking about {your/his/her} {main/current} job, how much {do

you/does NAME} agree with each of the following statements? Would {you/he/she} say {you/he/she} strongly agree{s}, agree{s}, disagree{s}, or

strongly disagree {s}?

The job security is good.

| VALUE | VLABEL              | FREQUENCY | PERCENT | CUM_PCT |
|-------|---------------------|-----------|---------|---------|
|       | .=LOGICAL SKIP      | 3,760     | 92.57   | 92.57   |
| .D    | .D=DON'T KNOW       | 3         | 0.07    | 92.64   |
| 1     | 1=STRONGLY AGREE    | 58        | 1.43    | 94.07   |
| 2     | 2=AGREE             | 164       | 4.04    | 98.10   |
| 3     | 3=DISAGREE          | 53        | 1.30    | 99.41   |
| 4     | 4=STRONGLY DISAGREE | 21        | 0.52    | 99.93   |
| 5     | 5=NOT APPLICABLE    | 3         | 0.07    | 100.00  |

Variable Name: R5\_C39\_D

Variable Number: 90

N: 4062

Width: 8

Type: Num

Format: AGREE2X

Label: Chance for Promotion at Current/Main Job

Universe: (RTYPE=1)

Question Text: Again, thinking about {your/his/her} {main/current} job, how much {do

you/does NAME} agree with each of the following statements? Would {you/he/she} say {you/he/she} strongly agree{s}, agree{s}, disagree{s}, or

strongly disagree {s}?

You have a chance for promotion.

| VALUE | VLABEL              | FREQUENCY | PERCENT | CUM_PCT |
|-------|---------------------|-----------|---------|---------|
|       | .=LOGICAL SKIP      | 3,801     | 93.57   | 93.57   |
| .D    | .D=DON'T KNOW       | 3         | 0.07    | 93.65   |
| .R    | .R=REFUSED          | 1         | 0.02    | 93.67   |
| 1     | 1=STRONGLY AGREE    | 31        | 0.76    | 94.44   |
| 2     | 2=AGREE             | 83        | 2.04    | 96.48   |
| 3     | 3=DISAGREE          | 95        | 2.34    | 98.82   |
| 4     | 4=STRONGLY DISAGREE | 41        | 1.01    | 99.83   |
| 5     | 5=NOT APPLICABLE    | 7         | 0.17    | 100.00  |

Variable Name: R5\_C39\_E

Variable Number: 91

N: 4062

Width: 8

Type: Num

Format: AGREE2X

Label: Chance to Dev Abilities at Current/Main Job

Universe: (RTYPE=1)

Question Text: Again, thinking about {your/his/her} {main/current} job, how much {do

you/does NAME} agree with each of the following statements? Would {you/he/she} say {you/he/she} strongly agree{s}, agree{s}, disagree{s}, or

strongly disagree {s}?

{You have/NAME has} had a chance to develop {your/his/her} abilities.

| VALUE | VLABEL              | FREQUENCY | PERCENT | CUM_PCT |
|-------|---------------------|-----------|---------|---------|
| •     | .=LOGICAL SKIP      | 3,760     | 92.57   | 92.57   |
| .D    | .D=DON'T KNOW       | 1         | 0.02    | 92.59   |
| 1     | 1=STRONGLY AGREE    | 63        | 1.55    | 94.14   |
| 2     | 2=AGREE             | 143       | 3.52    | 97.66   |
| 3     | 3=DISAGREE          | 66        | 1.62    | 99.29   |
| 4     | 4=STRONGLY DISAGREE | 27        | 0.66    | 99.95   |
| 5     | 5=NOT APPLICABLE    | 2         | 0.05    | 100.00  |

Variable Name: R5\_C39\_F

Variable Number: 92

N: 4062

Width: 8

Type: Num

Format: AGREE2X

Label: Have Recognition at Current/Main Job

Universe: (RTYPE=1)

Question Text: Again, thinking about {your/his/her} {main/current} job, how much {do

you/does NAME} agree with each of the following statements? Would {you/he/she} say {you/he/she} strongly agree{s}, agree{s}, disagree{s}, or

strongly disagree {s}?

{You have/(He/She) has} recognition or respect from others.

| VALUE | VLABEL              | FREQUENCY | PERCENT | CUM_PCT |
|-------|---------------------|-----------|---------|---------|
|       | .=LOGICAL SKIP      | 3,760     | 92.57   | 92.57   |
| .D    | .D=DON'T KNOW       | 2         | 0.05    | 92.61   |
| 1     | 1=STRONGLY AGREE    | 101       | 2.49    | 95.10   |
| 2     | 2=AGREE             | 169       | 4.16    | 99.26   |
| 3     | 3=DISAGREE          | 16        | 0.39    | 99.66   |
| 4     | 4=STRONGLY DISAGREE | 11        | 0.27    | 99.93   |
| 5     | 5=NOT APPLICABLE    | 3         | 0.07    | 100.00  |

Variable Name: R5\_C39\_G

Variable Number: 93

N: 4062

Width: 8

Type: Num

Format: AGREE2X

Label: Can Work on Own at Current/Main Job

Universe: (RTYPE=1)

Question Text: Again, thinking about {your/his/her} {main/current} job, how much {do

you/does NAME} agree with each of the following statements? Would {you/he/she} say {you/he/she} strongly agree{s}, agree{s}, disagree{s}, or

strongly disagree {s}?

{You/He/She} can work on {your/his/her} own in {your/his/her} job if

{you/he/she} want{s} to.

| VALUE | VLABEL              | FREQUENCY | PERCENT | CUM_PCT |
|-------|---------------------|-----------|---------|---------|
|       | .=LOGICAL SKIP      | 3,760     | 92.57   | 92.57   |
| .D    | .D=DON'T KNOW       | 5         | 0.12    | 92.69   |
| 1     | 1=STRONGLY AGREE    | 82        | 2.02    | 94.71   |
| 2     | 2=AGREE             | 158       | 3.89    | 98.60   |
| 3     | 3=DISAGREE          | 37        | 0.91    | 99.51   |
| 4     | 4=STRONGLY DISAGREE | 15        | 0.37    | 99.88   |
| 5     | 5=NOT APPLICABLE    | 5         | 0.12    | 100.00  |
|       |                     |           |         |         |

Variable Name: R5\_C39\_H

Variable Number: 94

N: 4062

Width: 8

Type: Num

Format: AGREE2X

Label: Can Work with Others at Current/Main Job

Universe: (RTYPE=1)

Question Text: Again, thinking about {your/his/her} {main/current} job, how much {do

you/does NAME} agree with each of the following statements? Would {you/he/she} say {you/he/she} strongly agree{s}, agree{s}, disagree{s}, or

strongly disagree {s}?

{You/He/She} can work with others in a group or team if {You/He/She}

want $\{s\}$  to.

| VALUE | VLABEL              | FREQUENCY | PERCENT | CUM_PCT |
|-------|---------------------|-----------|---------|---------|
|       | .=LOGICAL SKIP      | 3,760     | 92.57   | 92.57   |
| .D    | .D=DON'T KNOW       | 1         | 0.02    | 92.59   |
| 1     | 1=STRONGLY AGREE    | 78        | 1.92    | 94.51   |
| 2     | 2=AGREE             | 165       | 4.06    | 98.57   |
| 3     | 3=DISAGREE          | 37        | 0.91    | 99.48   |
| 4     | 4=STRONGLY DISAGREE | 14        | 0.34    | 99.83   |
| 5     | 5=NOT APPLICABLE    | 7         | 0.17    | 100.00  |

Variable Name: R5\_C39\_I

Variable Number: 95

N: 4062

Width: 8

Type: Num

Format: AGREE2X

Label: Work Interesting at Current/Main Job

Universe: (RTYPE=1)

Question Text: Again, thinking about {your/his/her} {main/current} job, how much {do

you/does NAME} agree with each of the following statements? Would {you/he/she} say {you/he/she} strongly agree{s}, agree{s}, disagree{s}, or

strongly disagree {s}?

{Your/his/her} work is interesting or enjoyable.

| VALUE | VLABEL              | FREQUENCY | PERCENT | CUM_PCT |
|-------|---------------------|-----------|---------|---------|
|       | .=LOGICAL SKIP      | 3,760     | 92.57   | 92.57   |
| .D    | .D=DON'T KNOW       | 1         | 0.02    | 92.59   |
| 1     | 1=STRONGLY AGREE    | 82        | 2.02    | 94.61   |
| 2     | 2=AGREE             | 170       | 4.19    | 98.79   |
| 3     | 3=DISAGREE          | 33        | 0.81    | 99.61   |
| 4     | 4=STRONGLY DISAGREE | 12        | 0.30    | 99.90   |
| 5     | 5=NOT APPLICABLE    | 4         | 0.10    | 100.00  |

Variable Name: R5\_C39\_J

Variable Number: 96

N: 4062

Width: 8

Type: Num

Format: AGREE2X

Label: Have Feeling of Accomp at Current/Main Job

Universe: (RTYPE=1)

Question Text: Again, thinking about {your/his/her} {main/current} job, how much {do

you/does NAME} agree with each of the following statements? Would {you/he/she} say {you/he/she} strongly agree{s}, agree{s}, disagree{s}, or

strongly disagree  $\{s\}$ ?

{Your/his/her} work gives {you/him/her} a feeling of accomplishment or

contribution.

| VALUE | VLABEL              | FREQUENCY | PERCENT | CUM_PCT |
|-------|---------------------|-----------|---------|---------|
|       | .=LOGICAL SKIP      | 3,760     | 92.57   | 92.57   |
| .D    | .D=DON'T KNOW       | 1         | 0.02    | 92.59   |
| .R    | .R=REFUSED          | 1         | 0.02    | 92.61   |
| 1     | 1=STRONGLY AGREE    | 85        | 2.09    | 94.71   |
| 2     | 2=AGREE             | 171       | 4.21    | 98.92   |
| 3     | 3=DISAGREE          | 30        | 0.74    | 99.66   |
| 4     | 4=STRONGLY DISAGREE | 12        | 0.30    | 99.95   |
| 5     | 5=NOT APPLICABLE    | 2         | 0.05    | 100.00  |

Variable Name: R5\_C39\_K

Variable Number: 97

N: 4062

Width: 8

Type: Num

Format: AGREE2X

Label: Supervisor Supportive at Current/Main Job

Universe: (RTYPE=1 and C6=00, d or r)

Question Text: Again, thinking about {your/his/her} {main/current} job, how much {do

you/does NAME} agree with each of the following statements? Would {you/he/she} say {you/he/she} strongly agree{s}, agree{s}, disagree{s}, or

strongly disagree{s}?

{Your/his/her} supervisor is supportive.

| VALUE | VLABEL              | FREQUENCY | PERCENT | CUM_PCT |
|-------|---------------------|-----------|---------|---------|
|       | .=LOGICAL SKIP      | 3,801     | 93.57   | 93.57   |
| .D    | .D=DON'T KNOW       | 1         | 0.02    | 93.60   |
| 1     | 1=STRONGLY AGREE    | 86        | 2.12    | 95.72   |
| 2     | 2=AGREE             | 135       | 3.32    | 99.04   |
| 3     | 3=DISAGREE          | 26        | 0.64    | 99.68   |
| 4     | 4=STRONGLY DISAGREE | 10        | 0.25    | 99.93   |
| 5     | 5=NOT APPLICABLE    | 3         | 0.07    | 100.00  |

Variable Name: R5\_C39\_L

Variable Number: 98

N: 4062

Width: 8

Type: Num

Format: AGREE2X

Label: Co-workers Friendly at Current/Main Job

Universe: (RTYPE=1)

Question Text: Again, thinking about {your/his/her} {main/current} job, how much {do

you/does NAME} agree with each of the following statements? Would {you/he/she} say {you/he/she} strongly agree{s}, agree{s}, disagree{s}, or

strongly disagree {s}?

{Your/his/her} co-workers are friendly and supportive.

| VALUE | VLABEL              | FREQUENCY | PERCENT | CUM_PCT |
|-------|---------------------|-----------|---------|---------|
|       | .=LOGICAL SKIP      | 3,760     | 92.57   | 92.57   |
| .D    | .D=DON'T KNOW       | 2         | 0.05    | 92.61   |
| .R    | .R=REFUSED          | 1         | 0.02    | 92.64   |
| 1     | 1=STRONGLY AGREE    | 98        | 2.41    | 95.05   |
| 2     | 2=AGREE             | 163       | 4.01    | 99.06   |
| 3     | 3=DISAGREE          | 16        | 0.39    | 99.46   |
| 4     | 4=STRONGLY DISAGREE | 6         | 0.15    | 99.61   |
| 5     | 5=NOT APPLICABLE    | 16        | 0.39    | 100.00  |

Variable Name: R5\_C39\_M

Variable Number: 99

N: 4062

Width: 8

Type: Num

Format: AGREE2X

Label: Plan to stay for 5 or more yrs at Current/Main Job

Universe: (RTYPE=1)

Question Text: Again, thinking about {your/his/her} {main/current} job, how much {do

you/does NAME} agree with each of the following statements? Would {you/he/she} say {you/he/she} strongly agree{s}, agree{s}, disagree{s}, or

strongly disagree {s}?

You plan to stay at this job for the next five years.

| VALUE | VLABEL              | FREQUENCY | PERCENT | CUM_PCT |
|-------|---------------------|-----------|---------|---------|
|       | .=LOGICAL SKIP      | 3,760     | 92.57   | 92.57   |
| .D    | .D=DON'T KNOW       | 20        | 0.49    | 93.06   |
| .R    | .R=REFUSED          | 2         | 0.05    | 93.11   |
| 1     | 1=STRONGLY AGREE    | 54        | 1.33    | 94.44   |
| 2     | 2=AGREE             | 92        | 2.26    | 96.70   |
| 3     | 3=DISAGREE          | 81        | 1.99    | 98.70   |
| 4     | 4=STRONGLY DISAGREE | 50        | 1.23    | 99.93   |
| 5     | 5=NOT APPLICABLE    | 3         | 0.07    | 100.00  |

Variable Name: R5\_C39A2

Variable Number: 100

N: 4062

Width: 8

Type: Num

Format: YESNO

Label: Work Fewer Hours at Current Job than Could

Universe: (All)

Question Text: Sometimes people work fewer hours or earn less money than they could in

order to care for family members, keep the cash benefits they need, or just to have more free time. In {your/NAME's} {main/current job}, {do you/ does he/ does she} work fewer hours or earn less money than {you/he/she} could

for any reason?

| VALUE | VLABEL         | FREQUENCY | PERCENT | CUM_PCT |
|-------|----------------|-----------|---------|---------|
|       | .=LOGICAL SKIP | 3,618     | 89.07   | 89.07   |
| .D    | .D=DON'T KNOW  | 14        | 0.34    | 89.41   |
| .R    | .R=REFUSED     | 3         | 0.07    | 89.49   |
| 0     | 0=NO           | 293       | 7.21    | 96.70   |
| 1     | 1=YES          | 134       | 3.30    | 100.00  |

Variable Name: R5\_C39B\_A

Variable Number: 101

N: 4062

Width: 8

Type: Num

Format: YESNO

Label: Work Fewer Hours at Current Job b/c Caring for Others

Universe: (C39a=01)

Question Text: {Do you/Does NAME} work fewer hours or earn less money than

{you/he/she} could because {you/he/she} ...

{are/is} taking care of children or others?

| VALUE | VLABEL         | FREQUENCY | PERCENT | CUM_PCT |
|-------|----------------|-----------|---------|---------|
|       | .=LOGICAL SKIP | 3,928     | 96.70   | 96.70   |
| .R    | .R=REFUSED     | 2         | 0.05    | 96.75   |
| 0     | 0=NO           | 96        | 2.36    | 99.11   |
| 1     | 1=YES          | 36        | 0.89    | 100.00  |

Variable Name: R5\_C39B\_B

Variable Number: 102

N: 4062

Width: 8

Type: Num

Format: YESNO

Label: Work Fewer Hours at Current Job b/c in School/Training

Universe: (C39a=01)

Question Text: {Do you/Does NAME} work fewer hours or earn less money than

{you/he/she} could because {you/he/she} ...

{are/is} enrolled in school or a training program?

| VALUE | VLABEL         | FREQUENCY | PERCENT | CUM_PCT |
|-------|----------------|-----------|---------|---------|
|       | .=LOGICAL SKIP | 3,928     | 96.70   | 96.70   |
| .D    | .D=DON'T KNOW  | 1         | 0.02    | 96.73   |
| 0     | 0=NO           | 116       | 2.86    | 99.58   |
| 1     | 1=YES          | 17        | 0.42    | 100.00  |

Variable Name: R5\_C39B\_C

Variable Number: 103

N: 4062

Width: 8

Type: Num

Format: YESNO

Label: Work Fewer Hours at Current Job b/c Want to Keep Medicare/MediCaid

Universe: (C39a=01)

Question Text: {Do you/Does NAME} work fewer hours or earn less money than

{you/he/she} could because {you/he/she} ...

want(s) to keep Medicare or Medicaid coverage?

| VALUE | VLABEL         | FREQUENCY | PERCENT | CUM_PCT |
|-------|----------------|-----------|---------|---------|
|       | .=LOGICAL SKIP | 3,928     | 96.70   | 96.70   |
| .D    | .D=DON'T KNOW  | 1         | 0.02    | 96.73   |
| .R    | .R=REFUSED     | 1         | 0.02    | 96.75   |
| 0     | 0=NO           | 71        | 1.75    | 98.50   |
| 1     | 1=YES          | 61        | 1.50    | 100.00  |

Variable Name: R5\_C39B\_D

Variable Number: 104

N: 4062

Width: 8

Type: Num

Format: YESNO

Label: Work Fewer Hours at Current Job b/c Want to keep cash benefits

Universe: (C39a=01)

Question Text: {Do you/Does NAME} work fewer hours or earn less money than

{you/he/she} could because {you/he/she} ...

want(s) to keep cash benefits {you/he/she} need such as disability or workers

compensation?

| VALUE | VLABEL         | FREQUENCY | PERCENT | CUM_PCT |
|-------|----------------|-----------|---------|---------|
|       | .=LOGICAL SKIP | 3,928     | 96.70   | 96.70   |
| .D    | .D=DON'T KNOW  | 2         | 0.05    | 96.75   |
| .R    | .R=REFUSED     | 2         | 0.05    | 96.80   |
| 0     | 0=NO           | 76        | 1.87    | 98.67   |
| 1     | 1=YES          | 54        | 1.33    | 100.00  |

Variable Name: R5\_C39B\_E

Variable Number: 105

N: 4062

Width: 8

Type: Num

Format: YESNO

Label: Work Fewer Hours at Current Job b/c Don t Want to Work More

Universe: (C39a=01)

Question Text: {Do you/Does NAME} work fewer hours or earn less money than

{you/he/she} could because {you/he/she} ...

just {do/does} not want to work more?

| VALUE | VLABEL         | FREQUENCY | PERCENT | CUM_PCT |
|-------|----------------|-----------|---------|---------|
|       | .=LOGICAL SKIP | 3,928     | 96.70   | 96.70   |
| .D    | .D=DON'T KNOW  | 2         | 0.05    | 96.75   |
| .R    | .R=REFUSED     | 1         | 0.02    | 96.77   |
| 0     | 0=NO           | 111       | 2.73    | 99.51   |
| 1     | 1=YES          | 20        | 0.49    | 100.00  |

Variable Name: R5\_C39B\_F

Variable Number: 106

N: 4062

Width: 8

Type: Num

Format: YESNO

Label: Work Fewer Hours at Current Job b/c Other

Universe: (C39a=01)

Question Text: Are there any reasons I didn't mention why {you are/NAME is} working or

earning less than {you/he/she} could?

| VALUE | VLABEL         | FREQUENCY | PERCENT | CUM_PCT |
|-------|----------------|-----------|---------|---------|
|       | .=LOGICAL SKIP | 3,928     | 96.70   | 96.70   |
| .D    | .D=DON'T KNOW  | 3         | 0.07    | 96.77   |
| 0     | 0=NO           | 108       | 2.66    | 99.43   |
| 1     | 1=YES          | 23        | 0.57    | 100.00  |

Variable Name: R5\_C39B\_G

Variable Number: 107

N: 4062

Width: 8

Type: Num

Format: YESNO

Label: Work Fewer Hours at Current Job b/c of Poor Health

Universe: (C39a=01)

Question Text: {Do you/Does NAME} work fewer hours or earn less money than

{you/he/she} could because {you/he/she} ...

of poor health?

| VALUE | VLABEL         | FREQUENCY | PERCENT | CUM_PCT |
|-------|----------------|-----------|---------|---------|
|       | .=LOGICAL SKIP | 3,928     | 96.70   | 96.70   |
| 0     | 0=NO           | 101       | 2.49    | 99.19   |
| 1     | 1=YES          | 33        | 0.81    | 100.00  |

Variable Name: R5\_C39\_1

Variable Number: 108

N: 4062

Width: 8

Type: Num

Format: YESNO

Label: Disability Related Benefits Reduced or Ended b/c Currently Working

Universe: (All)

Question Text: Have any of {your/NAME's} disability-related benefits been reduced or

ended because of {your/his/her} (main/current) job?

| VALUE | VLABEL         | FREQUENCY | PERCENT | CUM_PCT |
|-------|----------------|-----------|---------|---------|
|       | .=LOGICAL SKIP | 3,618     | 89.07   | 89.07   |
| .D    | .D=DON'T KNOW  | 9         | 0.22    | 89.29   |
| .R    | .R=REFUSED     | 1         | 0.02    | 89.32   |
| 0     | 0=NO           | 331       | 8.15    | 97.46   |
| 1     | 1=YES          | 103       | 2.54    | 100.00  |

Variable Name: R5\_C39\_3\_A

Variable Number: 109

N: 4062

Width: 8

Type: Num

Format: YESNO

Label: Could Earn or Work More if Had Help Caring for Others

Universe: (All)

Question Text: Now, I am going to read you a list of things that sometimes help people to

work more hours or earn more money. If any of these do not apply to

{you/NAME}, please just say so. At {your/NAME's} (main/current) job, do you think that {you/she/he} could work or earn more if {you/he/she had} ...

help caring for {your/his/her} children or others in the household?

| VALUE | VLABEL         | FREQUENCY | PERCENT | CUM_PCT |
|-------|----------------|-----------|---------|---------|
|       | .=LOGICAL SKIP | 3,618     | 89.07   | 89.07   |
| .D    | .D=DON'T KNOW  | 3         | 0.07    | 89.14   |
| .R    | .R=REFUSED     | 3         | 0.07    | 89.22   |
| 0     | 0=NO           | 393       | 9.68    | 98.89   |
| 1     | 1=YES          | 45        | 1.11    | 100.00  |

Variable Name: R5\_C39\_3\_B

Variable Number: 110

N: 4062

Width: 8

Type: Num

Format: YESNO

Label: Could Earn or Work More if Had Help with Personal Care

Universe: (All)

Question Text: At {your/NAME's} (main/current) job, do you think that {you/she/he} could

work or earn more if {you/he/she had} ...

Help with {your/his/her} own personal care such as bathing, dressing,

preparing meals, and doing housework?

| VALUE | VLABEL         | FREQUENCY | PERCENT | CUM_PCT |
|-------|----------------|-----------|---------|---------|
|       | .=LOGICAL SKIP | 3,618     | 89.07   | 89.07   |
| .D    | .D=DON'T KNOW  | 6         | 0.15    | 89.22   |
| .R    | .R=REFUSED     | 4         | 0.10    | 89.32   |
| 0     | 0=NO           | 384       | 9.45    | 98.77   |
| 1     | 1=YES          | 50        | 1.23    | 100.00  |

Variable Name: R5\_C39\_3\_C

Variable Number: 111

N: 4062

Width: 8

Type: Num

Format: YESNO

Label: Could Earn or Work More if Had Reliable Transportation

Universe: (All)

Question Text: At {your/NAME's} (main/current) job, do you think that {you/she/he} could

work or earn more if {you/he/she had} ...

Reliable transportation to and from work?

| VALUE | VLABEL         | FREQUENCY | PERCENT | CUM_PCT |
|-------|----------------|-----------|---------|---------|
|       | .=LOGICAL SKIP | 3,618     | 89.07   | 89.07   |
| .D    | .D=DON'T KNOW  | 2         | 0.05    | 89.12   |
| .R    | .R=REFUSED     | 1         | 0.02    | 89.14   |
| 0     | 0=NO           | 315       | 7.75    | 96.90   |
| 1     | 1=YES          | 126       | 3.10    | 100.00  |

Variable Name: R5\_C39\_3\_D

Variable Number: 112

N: 4062

Width: 8

Type: Num

Format: YESNO

Label: Could Earn or Work More if Had Job Skills

Universe: (All)

Question Text: At {your/NAME's} (main/current) job, do you think that {you/she/he} could

work or earn more if {you/he/she had} ...

Better job skills?

| VALUE | VLABEL         | FREQUENCY | PERCENT | CUM_PCT |
|-------|----------------|-----------|---------|---------|
|       | .=LOGICAL SKIP | 3,618     | 89.07   | 89.07   |
| .D    | .D=DON'T KNOW  | 12        | 0.30    | 89.36   |
| .R    | .R=REFUSED     | 2         | 0.05    | 89.41   |
| 0     | 0=NO           | 264       | 6.50    | 95.91   |
| 1     | 1=YES          | 166       | 4.09    | 100.00  |

Variable Name: R5\_C39\_3\_E

Variable Number: 113

N: 4062

Width: 8

Type: Num

Format: YESNO

Label: Could Earn or Work More if Had Flexible Work Schedule

Universe: (All)

Question Text: At {your/NAME's} (main/current) job, do you think that {you/she/he} could

work or earn more if {you/he/she had} ...

A job with a flexible work schedule?

| VALUE | VLABEL         | FREQUENCY | PERCENT | CUM_PCT |
|-------|----------------|-----------|---------|---------|
|       | .=LOGICAL SKIP | 3,618     | 89.07   | 89.07   |
| .D    | .D=DON'T KNOW  | 4         | 0.10    | 89.17   |
| .R    | .R=REFUSED     | 2         | 0.05    | 89.22   |
| 0     | 0=NO           | 288       | 7.09    | 96.31   |
| 1     | 1=YES          | 150       | 3.69    | 100.00  |

Variable Name: R5\_C39\_3\_F

Variable Number: 114

N: 4062

Width: 8

Type: Num

Format: YESNO

Label: Could Earn or Work More if Had Help Finding Better Job

Universe: (All)

Question Text: At {your/NAME's} (main/current) job, do you think that {you/she/he} could

work or earn more if {you/he/she had} ...

Help with finding and getting a better job?

| VALUE | VLABEL         | FREQUENCY | PERCENT | CUM_PCT |
|-------|----------------|-----------|---------|---------|
|       | .=LOGICAL SKIP | 3,618     | 89.07   | 89.07   |
| .D    | .D=DON'T KNOW  | 15        | 0.37    | 89.44   |
| .R    | .R=REFUSED     | 2         | 0.05    | 89.49   |
| 0     | 0=NO           | 256       | 6.30    | 95.79   |
| 1     | 1=YES          | 171       | 4.21    | 100.00  |

Variable Name: R5\_C39\_3\_G

Variable Number: 115

N: 4062

Width: 8

Type: Num

Format: YESNO

Label: Could Earn or Work More if Had Special Equipment or Medical Devices

Universe: (All)

Question Text: At {your/NAME's} (main/current) job, do you think that {you/she/he} could

work or earn more if {you/he/she had} ...

Any special equipment or medical devices?

| VALUE | VLABEL         | FREQUENCY | PERCENT | CUM_PCT |
|-------|----------------|-----------|---------|---------|
|       | .=LOGICAL SKIP | 3,618     | 89.07   | 89.07   |
| .D    | .D=DON'T KNOW  | 3         | 0.07    | 89.14   |
| .R    | .R=REFUSED     | 2         | 0.05    | 89.19   |
| 0     | 0=NO           | 429       | 10.56   | 99.75   |
| 1     | 1=YES          | 10        | 0.25    | 100.00  |

Variable Name: R5\_C39\_3\_H

Variable Number: 116

N: 4062

Width: 8

Type: Num

Format: YESNO

Label: Could Earn or Work More if had Other

Universe: (All)

Question Text: Is there anything else that I didn't mention that would help [you/NAME]

work or earn more?

| VALUE | VLABEL         | FREQUENCY | PERCENT | CUM_PCT |
|-------|----------------|-----------|---------|---------|
|       | .=LOGICAL SKIP | 3,618     | 89.07   | 89.07   |
| .D    | .D=DON'T KNOW  | 5         | 0.12    | 89.19   |
| 0     | 0=NO           | 402       | 9.90    | 99.09   |
| 1     | 1=YES          | 37        | 0.91    | 100.00  |

Variable Name: R5\_C39\_4

Variable Number: 117

N: 4062

Width: 8

Type: Num

Format: YESNO

Label: Changes Made to Benefits b/c of Current Job

Universe: (All)

Question Text: One last question about {your / NAME's} {main/current} job. Because of

{your/his/her} work, has Social Security needed to make any changes to the

amount of {your/his/her} disability benefits?

| VALUE | VLABEL         | FREQUENCY | PERCENT | CUM_PCT |
|-------|----------------|-----------|---------|---------|
|       | .=LOGICAL SKIP | 3,618     | 89.07   | 89.07   |
| .D    | .D=DON'T KNOW  | 19        | 0.47    | 89.54   |
| 0     | 0=NO           | 302       | 7.43    | 96.97   |
| 1     | 1=YES          | 123       | 3.03    | 100.00  |

Variable Name: R5\_C39\_4A

Variable Number: 118

N: 4062

Width: 8

Type: Num

Format: YESNO

Label: SSA Paid Wrong Benefit Amount b/c of Current Job

Universe: (C39\_4=01)

Question Text: Because of these changes has the Social Security Administration paid

{you/NAME} the wrong benefit amount?

| VALUE | VLABEL         | FREQUENCY | PERCENT | CUM_PCT |
|-------|----------------|-----------|---------|---------|
| •     | .=LOGICAL SKIP | 3,939     | 96.97   | 96.97   |
| .D    | .D=DON'T KNOW  | 16        | 0.39    | 97.37   |
| 0     | 0=NO           | 60        | 1.48    | 98.84   |
| 1     | 1=YES          | 47        | 1.16    | 100.00  |

Variable Name: R5\_C39\_5

Variable Number: 119

N: 4062

Width: 8

Type: Num

Format: YESNO

Label: Asked to Re-Pay Benefits b/c Overpaid

Universe: (C39\_4=00, d, or r)

Question Text: {Were you/Was NAME} asked to re-pay benefits because the Social Security

Administration overpaid {you/him/her}?

| VALUE | VLABEL         | FREQUENCY | PERCENT | CUM_PCT |
|-------|----------------|-----------|---------|---------|
|       | .=LOGICAL SKIP | 3,618     | 89.07   | 89.07   |
| .D    | .D=DON'T KNOW  | 20        | 0.49    | 89.56   |
| 0     | 0=NO           | 299       | 7.36    | 96.92   |
| 1     | 1=YES          | 125       | 3.08    | 100.00  |

Variable Name: R5\_C39\_6

Variable Number: 120

N: 4062

Width: 8

Type: Num

Format: YESNO

Label: Asked to Re-Pay Benefits b/c Working

Universe: (C39\_5=01)

Question Text: {Were you/Was NAME} asked to re-pay the Social Security Administration

because {you were/he was /she was} working while receiving benefits?

| VALUE | VLABEL         | FREQUENCY | PERCENT | CUM_PCT |
|-------|----------------|-----------|---------|---------|
|       | .=LOGICAL SKIP | 3,937     | 96.92   | 96.92   |
| .D    | .D=DON'T KNOW  | 5         | 0.12    | 97.05   |
| 0     | 0=NO           | 36        | 0.89    | 97.93   |
| 1     | 1=YES          | 84        | 2.07    | 100.00  |

Variable Name: R5\_C\_MAINCURJOBSOC\_PUB

Variable Number: 121

N: 4062

Width: 8

Type: Num

Format: JOB2003X

Label: Current Occupation, SOC Code (Public)

User Note: Grouped as: Service Occupations; Sales, Office, and Administrative

Occupations; and Production and Transportation. "Other" category created

for sheltered workshop, management, business, computer/math, architecture/engineering, scientist, social service, legal, education, art/entertainment, healthcare, protective service, farming, construction,

repair, and military professions.

Construct Specs: If C MainJobSOC=391-399, 371-373, or 351-359, C MainJobSOC PUB=1.

If C\_MainJobSOC= 431-439, 411-419, C\_MainJobSOC\_PUB=2. If C\_MainJobSOC=531-537 or 511-519, C\_MainJobSOC\_PUB=3.

If C\_MainJobSOC=94, 111-119,131-132, 151-152, 171-173, 191-194, 211-212, 231-232, 251-259, 271-274, 291-299, 311-319, 331-339, 451-454, 471-

475, 491-499, or 551-553, C MainJobSOC PUB=99.

| VALUE | VLABEL                                 | FREQUENCY | PERCENT | CUM_PCT |
|-------|--|-----------|---------|---------|
|       | .=LOGICAL SKIP                         | 3,618     | 89.07   | 89.07   |
| 1     | 1=Service occupations                  | 141       | 3.47    | 92.54   |
| 2     | 2=Sales, office, and admin occupations | 113       | 2.78    | 95.32   |
| 3     | 3=Production/transportation            | 63        | 1.55    | 96.87   |
| 99    | 99=Other                               | 127       | 3.13    | 100.00  |

Variable Name: R5\_C\_MAINCURJOBNAICS\_PUB

Variable Number: 122

N: 4062

Width: 8

Type: Num

Format: NAICSPB

Label: Current Industry, Main Job, NAICS Code (Public)

User Note: Recoded to two digits: Manufacturing, Construction, Utilities, Mining, and

Agriculture, Retail and Wholesale Trade, Administration, Management, Professional, Real Estate, Information, Finance, and Education, Health Care and Social Assistance. "Other" category created for transportation and warehousing, arts/entertainment, accommodation and food, other services,

and public administration.

Construct Specs: If C MainCurJobNAICS=111-115, 211-213, 221, 236-238, 311-316, 321-

327, 331-339, C\_MainCurJobNAICS\_PUB=31.

If C\_MainCurJobNAICS=423-425, 441-448, 451-454,

C MainCurJobNAICS PUB=44.

If C MainCurJobNAICS=511-519, 522-525, 531-533, 541, 551, 561-562,

611, C MainCurJobNAICS PUB=56.

If C MainCurJobNAICS=621-624, C MainCurJobNAICS PUB=62.

If C MainCurJobNAICS=99, 481-488, 491-493, 711-713, 721-722, 731,811-

814, 921-928, C MainCurJobNAICS PUB=92.

| VALUE | VLABEL                                     | FREQUENCY | PERCENT | CUM_PCT |
|-------|--|-----------|---------|---------|
|       | .=LOGICAL SKIP                             | 3,618     | 89.07   | 89.07   |
| 31    | 31=Manufacturing, Construction, Utilities, | 23        | 0.57    | 89.64   |
|       | Mining, Agricultu                          |           |         |         |
| 44    | 44=Retail and Wholesale Trade              | 65        | 1.60    | 91.24   |
| 56    | 56=Admin., Mgmt, Professional, Real        | 66        | 1.62    | 92.86   |
|       | Estate, Information, Fin                   |           |         |         |
| 62    | 62=Health Care and Social Assistance       | 195       | 4.80    | 97.66   |
| 99    | 99=Other Industries                        | 95        | 2.34    | 100.00  |

Variable Name: R5 C TOTCURMNTHPAY I PUB

Variable Number: 123

N: 4062

Width: 8

Type: Num

Format: NUM2003X

Label: Total Monthly Salary all Current Jobs (Public)

User Note: Total current monthly pay from all jobs combined. Summary of currently

monthly pay variables (e.g. C\_MainCurJobMnthPay, C\_CurJob2MnthPay, etc.). Grouped as 1=200 or LT ,2=201-600; 3=601-800, and 4= GT 800 for

PUF.

Construct Specs: If C\_MainCurJobMnthPay or C\_CurJob3MnthPay

(for all jobs listed)=d, C\_TotCurMnthPay=d . If C\_MainCurJobMnthPay or C\_CurJob2MnthPay or C\_CurJob3MnthPay (for all jobs listed)=r , and

none=d, C\_TotCurMnthPay=r. Else, C\_TotCurMnthPay=Sum of

C MainCurJobMnthPay+C CurJob2MnthPay+C CurJob3MnthPay, etc. (for

all jobs listed)).

Eligible: 334

Missing: 3,617

Base N: 445

Mean: 899.652

Standard Deviation: 759.306

Median: 720.00

Min: 20.00

Max: 3,335.00

Min:

Max:

Variable Name: R5\_C\_MNTHSMAINCURJOB\_PUB Variable Number: 124 N: 4062 8 Width: Type: Num TOP03CD Format: Label: Months at Current Main Job (Public) User Note: Months employed at current main job. Based on year of interview, C4mth, and C4yr. Computed for each job listed. Non-zero values bottom coded at 3 and top coded at 30 for PUF. Construct Specs: C\_MnthsmainCurJob=(IntYear-c4yr\_1)\*12+IntMnth-c4mth\_1. If c4mth\_1 or c4yr 1=d, C MnthsmainCurJob=d. If c4mth 1 or c4yr 1=r and neither=d, C MnthsmainCurJob=r. If c4mth\_1 and c4yr\_1=.L, C\_MnthsmainCurJob=.L. Eligible: 444 Missing: 3,665 Base N: 397 Mean: 16.547 Standard Deviation: 11.360 Median: 14.00

3.00

30.00

Variable Name: R5 C MAINCURJOBREPSSA PUB Variable Number: 125 N: 4062 Width: 8 Type: Num TOP04CD Format: Label: Weeks to Report Current Main Job to SSA (Public) User Note: Number of months before current job reported to SSA. Based on C5b, C5month, and C5bweek. Top coded at 4 for PUF. If c5b 1=1, C MainCurJobRepSSA=c5bweek. If c5b 1=2, Construct Specs: C MainCurJobRepSSA=round (c5month\*4.35). If c5b 1=d or r and c5bweek=.L, C MainCurJobRepSSA=c5b 1. If c5bweek or c5bmonth=d, C MainCurJobRepSSA=d. If c5bweek or c5bmonth=r and neither c5bweek nor c5bmonth=d, C MainCurJobRepSSA=r. If C5a 1ne 1, MainCurJobRepSSA=.L. Eligible: 445 Missing: 3,777 Base N: 285 Mean: 1.898 Standard Deviation: 1.259 Median: 1.00 Min: 1.00

4.00

Max:

Variable Name: R5\_C\_TOTCURWKHRS\_I\_PUB

Variable Number: 126

N: 4062

Width: 8

Type: Num

Format: TOP05CD

Label: Total Weekly Hours all Current Jobs, Imputed (Public)

User Note: Total number of hours work per week on all current jobs combined. Based on

summary

of C8 for all jobs listed. Bottom coded at 8 and top coded at 40 for PUF.

Construct Specs: If C8 1-C8 4 ne d or r, C TotCurWkHrs=Sum of C8 for all jobs listed. If

any of

C8\_1-C8\_4=d, C\_TotCurWkHrs=d. If any of C8\_1-C8\_4=r and none=d,

C TotCurWkHrs=r. If

C8 1=.L, C TotCurWkHrs=L.

Eligible: 445

Missing: 3,617

Base N: 445

Mean: 21.517

Standard Deviation: 10.420

Median: 20.00

Min: 8.00

Max: 40.00

Variable Name: R5\_C\_TOTCURHRMNTH\_I\_PUB

Variable Number: 127

N: 4062

Width: 8

Type: Num

Format: TOP02CD

Label: Total Hours per Month all Current Jobs, Imputed (Public)

User Note: Total number of hours worked per month on all jobs combined. Based on

summary of C8

for all jobs listed. Bottom coded at 35 and top coded at 174 for PUF.

Construct Specs: If C8\_1-C8\_4 ne d or r, C\_TotCurHrMnth=Sum of C8\*4.35 for all jobs

listed. If any

Of C8\_1-C8\_4=d, C\_TotCurHrMnth=d. If any of C8\_1-C8\_4=r and none=d,

 $C_TotCurHrMnth=r.$ 

If C8\_1=.L, C\_TotCurHrMnth=.L.

Eligible: 607

Missing: 3,617

Base N: 445

Mean: 93.674

Standard Deviation: 45.288

Median: 87.00

Min: 35.00

Max: 174.00

Variable Name: R5\_D1

Variable Number: 128

N: 4062

Width: 8

Type: Num

Format: YESNO

Label: Worked in 2014

Universe: (B30=1)

Question Text: Now, I will ask you about jobs {you/NAME} had during 2014. When

answering these questions, please include both part-time and full-time jobs, but only include jobs  $\{you/NAME\}$  held for pay or profit for one month or longer. Other than  $\{your/NAME\}$  current jobs that you already told me about, in 2014 did  $\{you/NAME\}$  work for pay at any other jobs for longer

than a month?

| VALUE | VLABEL         | FREQUENCY | PERCENT | CUM_PCT |
|-------|----------------|-----------|---------|---------|
|       | .=LOGICAL SKIP | 3,455     | 85.06   | 85.06   |
| .D    | .D=DON'T KNOW  | 6         | 0.15    | 85.20   |
| .R    | .R=REFUSED     | 1         | 0.02    | 85.23   |
| 0     | 0=NO           | 100       | 2.46    | 87.69   |
| 1     | 1=YES          | 500       | 12.31   | 100.00  |

Variable Name: R5\_D6YR\_M\_PUB

Variable Number: 129

N: 4062

Width: 8

Type: Num

Format: D6BOT

Label: Year Started 2014 Job (Main Job), Public Use

User Note: Main job held in 2014 computed by determining which job had most hours

worked in 2014. Bottom coded at 2000 for PUF.

| VALUE | VLABEL               | FREQUENCY | PERCENT | CUM_PCT |
|-------|----------------------|-----------|---------|---------|
|       | .=LOGICAL SKIP       | 3,728     | 91.78   | 91.78   |
| 2000  | 2000=2000 or earlier | 22        | 0.54    | 92.32   |
| 2001  | 2001                 | 3         | 0.07    | 92.39   |
| 2002  | 2002                 | 3         | 0.07    | 92.47   |
| 2003  | 2003                 | 6         | 0.15    | 92.61   |
| 2004  | 2004                 | 7         | 0.17    | 92.79   |
| 2005  | 2005                 | 19        | 0.47    | 93.25   |
| 2006  | 2006                 | 7         | 0.17    | 93.43   |
| 2007  | 2007                 | 9         | 0.22    | 93.65   |
| 2008  | 2008                 | 7         | 0.17    | 93.82   |
| 2009  | 2009                 | 12        | 0.30    | 94.12   |
| 2010  | 2010                 | 13        | 0.32    | 94.44   |
| 2011  | 2011                 | 18        | 0.44    | 94.88   |
| 2012  | 2012                 | 30        | 0.74    | 95.62   |
| 2013  | 2013                 | 60        | 1.48    | 97.10   |
| 2014  | 2014                 | 118       | 2.90    | 100.00  |

Variable Name: R5\_D8YR\_M\_PUB

Variable Number: 130

N: 4062

Width: 8

Type: Num

Format: DR

Label: Year Stopped 2014 Job (Main Job), Public Use

User Note: Main job held in 2014 computed by determining which job had most hours

worked in 2014. No recode needed.

| VALUE | VLABEL         | FREQUENCY | PERCENT | CUM_PCT |
|-------|----------------|-----------|---------|---------|
|       | .=LOGICAL SKIP | 4,006     | 98.62   | 98.62   |
| 2014  | 2014           | 34        | 0.84    | 99.46   |
| 2015  | 2015           | 22        | 0.54    | 100.00  |

Variable Name: R5\_D15\_M\_PUB

Variable Number: 131

N: 4062

Width: 8

Type: Num

Format: YESNO

Label: 2014 Job Part of Sheltered Workshop (Main Job), Public Use

User Note: Main job held in 2014 computed by determining which job had most hours

worked in 2014. No recode needed.

| VALUE | VLABEL         | FREQUENCY | PERCENT | CUM_PCT |
|-------|----------------|-----------|---------|---------|
|       | .=LOGICAL SKIP | 3,728     | 91.78   | 91.78   |
| .D    | .D=DON'T KNOW  | 31        | 0.76    | 92.54   |
| 0     | 0=NO           | 196       | 4.83    | 97.37   |
| 1     | 1=YES          | 107       | 2.63    | 100.00  |

Variable Name: R5\_D16\_M\_PUB

Variable Number: 132

N: 4062

Width: 8

Type: Num

Format: D16M

Label: Hours Usually Worked per Week at 2014 Job (Main Job), Public Use

User Note: Main job held in 2014 computed by determining which job had most hours

worked in 2014. Bottom coded at 8 and and top coded at 40 for PUF.

Eligible: 334

Missing: 3,739

Base N: 323

Mean: 21.700

Standard Deviation: 10.669

Median: 20.00

Min: 8.00

Max: 40.00

Variable Name: R5\_D17\_M\_PUB

Variable Number: 133

N: 4062

Width: 8

Type: Num

Format: D17M

Label: Weeks Usually Worked at 2014 Job (Main Job), Public Use

User Note: Main job held in 2014 computed by determining which job had most hours

worked in 2014. Bottom coded at 24 for PUF.

Eligible: 334

Missing: 3,759

Base N: 303

Mean: 46.119

Standard Deviation: 9.418

Median: 52.00

Min: 24.00

Max: 52.00

Variable Name: R5\_D18\_M\_PUB

Variable Number: 134

N: 4062

Width: 8

Type: Num

Format: YESNO

Label: Paid by the Hour in 2014 (Main Job), Public Use

User Note: Main job held in 2014 computed by determining which job had most hours

worked in 2014. No recode needed.

Construct Specs: See D6mth\_m.

| VALUE | VLABEL         | FREQUENCY | PERCENT | CUM_PCT |
|-------|----------------|-----------|---------|---------|
|       | .=LOGICAL SKIP | 3,728     | 91.78   | 91.78   |
| .D    | .D=DON'T KNOW  | 6         | 0.15    | 91.93   |
| .R    | .R=REFUSED     | 1         | 0.02    | 91.95   |
| 0     | 0=NO           | 56        | 1.38    | 93.33   |
| 1     | 1=YES          | 271       | 6.67    | 100.00  |

Variable Name: R5\_D25

Variable Number: 135

N: 4062

Width: 8

Type: Num

Format: YESNO

Label: Worked Fewer Hours in 2014

Universe: (D1=01 or D2=01)

Question Text: Sometimes people work fewer hours or earn less money than they could in

order to care for family members, keep the cash benefits they need, or just to have more free time. In 2014, did (you/NAME) work fewer hours or earn less

money than (you/he/she) could have for any reason?

| VALUE | VLABEL         | FREQUENCY | PERCENT | CUM_PCT |
|-------|----------------|-----------|---------|---------|
|       | .=LOGICAL SKIP | 3,815     | 93.92   | 93.92   |
| .D    | .D=DON'T KNOW  | 2         | 0.05    | 93.97   |
| 0     | 0=NO           | 181       | 4.46    | 98.42   |
| 1     | 1=YES          | 64        | 1.58    | 100.00  |
|       |                |           |         |         |

Variable Name: R5\_D25\_A

Variable Number: 136

N: 4062

Width: 8

Type: Num

Format: YESNO

Label: Worked Fewer Hours in 2014 b/c Caring For Someone

Universe: ((D1=01 or D2=01) and D25=01)

Question Text: Did {you/NAME} work fewer hours or earn less money than {you/he/she}

could have because {you/he/she}...

{Were/Was} taking care of somebody else?

| VALUE | VLABEL         | FREQUENCY | PERCENT | CUM_PCT |
|-------|----------------|-----------|---------|---------|
|       | .=LOGICAL SKIP | 3,998     | 98.42   | 98.42   |
| 0     | 0=NO           | 41        | 1.01    | 99.43   |
| 1     | 1=YES          | 23        | 0.57    | 100.00  |

Variable Number: 137

N: 4062

Width: 8

Type: Num

Format: YESNO

Label: Worked Fewer Hours in 2014 b/c in School

Universe: ((D1=01 or D2=01) and D25=01)

Question Text: Did {you/NAME} work fewer hours or earn less money than {you/he/she}

could have because {you/he/she}...

{Were/Was} enrolled in school or a training program?

| VALUE | VLABEL         | FREQUENCY | PERCENT | CUM_PCT |
|-------|----------------|-----------|---------|---------|
|       | .=LOGICAL SKIP | 3,998     | 98.42   | 98.42   |
| 0     | 0=NO           | 56        | 1.38    | 99.80   |
| 1     | 1=YES          | 8         | 0.20    | 100.00  |

Variable Number: 138

N: 4062

Width: 8

Type: Num

Format: YESNO

Label: Worked Fewer Hours in 2014 b/c Want to Keep Medicare

Universe: ((D1=01 or D2=01) and D25=01)

Question Text: Did {you/NAME} work fewer hours or earn less money than {you/he/she}

could have because {you/he/she}...

Wanted to keep Medicare or Medicaid coverage?

| VALUE | VLABEL         | FREQUENCY | PERCENT | CUM_PCT |
|-------|----------------|-----------|---------|---------|
|       | .=LOGICAL SKIP | 3,998     | 98.42   | 98.42   |
| 0     | 0=NO           | 40        | 0.98    | 99.41   |
| 1     | 1=YES          | 24        | 0.59    | 100.00  |

Variable Number: 139

N: 4062

Width: 8

Type: Num

Format: YESNO

Label: Worked Fewer Hours in 2014 b/c Want to Keep Benefits

Universe: ((D1=01 or D2=01) and D25=01)

Question Text: Did {you/NAME} work fewer hours or earn less money than {you/he/she}

could have because {you/he/she}...

Wanted to keep cash benefits such as disability or workers compensation?

| VALUE | VLABEL         | FREQUENCY | PERCENT | CUM_PCT |
|-------|----------------|-----------|---------|---------|
|       | .=LOGICAL SKIP | 3,998     | 98.42   | 98.42   |
| 0     | 0=NO           | 36        | 0.89    | 99.31   |
| 1     | 1=YES          | 28        | 0.69    | 100.00  |

Variable Number: 140

N: 4062

Width: 8

Type: Num

Format: YESNO

Label: Worked Fewer Hours in 2014 b/c Didn't Want to Work More

Universe: ((D1=01 or D2=01) and D25=01)

Question Text: Did {you/NAME} work fewer hours or earn less money than {you/he/she}

could have because {you/he/she}...

Just didn't want to work more?

| VALUE | VLABEL         | FREQUENCY | PERCENT | CUM_PCT |
|-------|----------------|-----------|---------|---------|
|       | .=LOGICAL SKIP | 3,998     | 98.42   | 98.42   |
| 0     | 0=NO           | 54        | 1.33    | 99.75   |
| 1     | 1=YES          | 10        | 0.25    | 100.00  |

Variable Number: 141

N: 4062

Width: 8

Type: Num

Format: YESNO

Label: Worked Fewer Hours in 2014 for Other Reason

Universe: ((D1=01 or D2=01) and D25=01)

Question Text: Did {you/NAME} work fewer hours or earn less money than {you/he/she}

could have because. . .

Of some other reason?

| VALUE | VLABEL         | FREQUENCY | PERCENT | CUM_PCT |
|-------|----------------|-----------|---------|---------|
|       | .=LOGICAL SKIP | 3,998     | 98.42   | 98.42   |
| 0     | 0=NO           | 51        | 1.26    | 99.68   |
| 1     | 1=YES          | 13        | 0.32    | 100.00  |

Variable Number: 142

N: 4062

Width: 8

Type: Num

Format: YESNO

Label: Worked Fewer Hours in 2014 b/c Had Medical Probs/Complications

Universe: ((D1=01 or D2=01) and D25=01)

Question Text: Did {you/NAME} work fewer hours or earn less money than {you/he/she}

could have because {you/he/she}...

Had medical problems or complications?

| VALUE | VLABEL         | FREQUENCY | PERCENT | CUM_PCT |
|-------|----------------|-----------|---------|---------|
|       | .=LOGICAL SKIP | 3,998     | 98.42   | 98.42   |
| 0     | 0=NO           | 51        | 1.26    | 99.68   |
| 1     | 1=YES          | 13        | 0.32    | 100.00  |

Variable Number: 143

N: 4062

Width: 8

Type: Num

Format: YESNO

Label: Disability Related Benefits Reduced or Ended b/c Working in 2014

Universe: ((D1=01 or D2=01) and D25=01)

Question Text: Were any of {your/NAME's} disability-related benefits reduced or ended as

a result of {your/his/her} working in 2014?

| VALUE | VLABEL         | FREQUENCY | PERCENT | CUM_PCT |
|-------|----------------|-----------|---------|---------|
|       | .=LOGICAL SKIP | 3,998     | 98.42   | 98.42   |
| .D    | .D=DON'T KNOW  | 1         | 0.02    | 98.45   |
| 0     | 0=NO           | 41        | 1.01    | 99.46   |
| 1     | 1=YES          | 22        | 0.54    | 100.00  |

Variable Number: 144

N: 4062

Width: 8

Type: Num

Format: YESNO

Label: Could Have Worked More in 2014 if Had Help Caring for Others

Universe: (D1=01 or D2=01)

Question Text: Now, I am going to read you a list of things that sometimes help people to

work more hours or earn more money. If any of these do not apply to

{you/NAME}, please just say so. In 2014, do you think {you/NAME} could

have worked or earned more if {you/he/she} had. .

help caring for {your/his/her} children or others in the household?

| VALUE | VLABEL           | FREQUENCY | PERCENT | CUM_PCT |
|-------|------------------|-----------|---------|---------|
|       | .=LOGICAL SKIP   | 3,815     | 93.92   | 93.92   |
| 0     | 0=NO             | 177       | 4.36    | 98.28   |
| 1     | 1=YES            | 40        | 0.98    | 99.26   |
| 2     | 2=NOT APPLICABLE | 30        | 0.74    | 100.00  |

Variable Number: 145

N: 4062

Width: 8

Type: Num

Format: YESNO

Label: Could Have Worked More in 2014 if Had Help w/ Personal Care

Universe: (D1=01 or D2=01)

Question Text: In 2014, do you think {you/NAME} could have worked or earned more if

{you/he/she} had...

Help with {your/his/her} own personal care such as bathing, dressing,

preparing meals, and doing housework?

| VALUE | VLABEL           | FREQUENCY | PERCENT | CUM_PCT |
|-------|------------------|-----------|---------|---------|
|       | .=LOGICAL SKIP   | 3,815     | 93.92   | 93.92   |
| 0     | 0=NO             | 192       | 4.73    | 98.65   |
| 1     | 1=YES            | 36        | 0.89    | 99.53   |
| 2     | 2=NOT APPLICABLE | 19        | 0.47    | 100.00  |

Variable Number: 146

N: 4062

Width: 8

Type: Num

Format: YESNO

Label: Could Have Worked More in 2014 if Had Transportation

Universe: (D1=01 or D2=01)

Question Text: In 2014, do you think {you/NAME} could have worked or earned more if

{you/he/she} had. . .

Reliable transportation to and from work?

| VALUE | VLABEL           | FREQUENCY | PERCENT | CUM_PCT |
|-------|------------------|-----------|---------|---------|
|       | .=LOGICAL SKIP   | 3,815     | 93.92   | 93.92   |
| .D    | .D=DON'T KNOW    | 1         | 0.02    | 93.94   |
| 0     | 0=NO             | 159       | 3.91    | 97.86   |
| 1     | 1=YES            | 76        | 1.87    | 99.73   |
| 2     | 2=NOT APPLICABLE | 11        | 0.27    | 100.00  |

Variable Number: 147

N: 4062

Width: 8

Type: Num

Format: YESNO

Label: Could Have Worked More in 2014 if Had Job Skills

Universe: (D1=01 or D2=01)

Question Text: In 2014, do you think {you/NAME} could have worked or earned more if

{you/he/she} had. . .

Better job skills?

| VALUE | VLABEL           | FREQUENCY | PERCENT | CUM_PCT |
|-------|------------------|-----------|---------|---------|
|       | .=LOGICAL SKIP   | 3,815     | 93.92   | 93.92   |
| 0     | 0=NO             | 139       | 3.42    | 97.34   |
| 1     | 1=YES            | 103       | 2.54    | 99.88   |
| 2     | 2=NOT APPLICABLE | 5         | 0.12    | 100.00  |

Variable Number: 148

N: 4062

Width: 8

Type: Num

Format: YESNO

Label: Could Have Worked More in 2014 if Had Flex Schedule

Universe: (D1=01 or D2=01)

Question Text: In 2014, do you think {you/NAME} could have worked or earned more if

{you/he/she} had. . .

A job with a flexible work schedule?

| =LOGICAL SKIP 3,815 93.92 93.92 .D .D=DON'T KNOW 1 0.02 93.90 0 0=NO 144 3.55 97.40 1 1=YES 97 2.39 99.80                          |       |                  |           |         |         |
|--|-------|------------------|-----------|---------|---------|
| .D     .D=DON'T KNOW     1     0.02     93.9       0     0=NO     144     3.55     97.4       1     1=YES     97     2.39     99.8 | VALUE | VLABEL           | FREQUENCY | PERCENT | CUM_PCT |
| 0 0=NO 144 3.55 97.4<br>1 1=YES 97 2.39 99.8   |       | .=LOGICAL SKIP   | 3,815     | 93.92   | 93.92   |
| 1 1=YES 97 2.39 99.8   | .D    | .D=DON'T KNOW    | 1         | 0.02    | 93.94   |
|  | 0     | 0=NO             | 144       | 3.55    | 97.49   |
| 2 2=NOT APPLICABLE 5 0.12 100.0  | 1     | 1=YES            | 97        | 2.39    | 99.88   |
|  | 2     | 2=NOT APPLICABLE | 5         | 0.12    | 100.00  |

Variable Number: 149

N: 4062

Width: 8

Type: Num

Format: YESNO

Label: Could Have Worked More in 2014 if Had Help Getting Job

Universe: (D1=01 or D2=01)

Question Text: In 2014, do you think {you/NAME} could have worked or earned more if

{you/he/she} had. . .

Help with finding and getting a better job?

| =LOGICAL SKIP 3,815 93.92 93.92<br>.D .D=DON'T KNOW 2 0.05 93.97<br>0 0=NO 118 2.90 96.87<br>1 1=YES 124 3.05 99.93                    |       |                  |           |         |         |
|--|-------|------------------|-----------|---------|---------|
| .D     .D=DON'T KNOW     2     0.05     93.97       0     0=NO     118     2.90     96.87       1     1=YES     124     3.05     99.93 | VALUE | VLABEL           | FREQUENCY | PERCENT | CUM_PCT |
| 0 0=NO 118 2.90 96.87<br>1 1=YES 124 3.05 99.93  |       | .=LOGICAL SKIP   | 3,815     | 93.92   | 93.92   |
| 1 1=YES 124 3.05 99.93   | .D    | .D=DON'T KNOW    | 2         | 0.05    | 93.97   |
|  | 0     | 0=NO             | 118       | 2.90    | 96.87   |
| 2 2=NOT APPLICABLE 3 0.07 100.00   | 1     | 1=YES            | 124       | 3.05    | 99.93   |
|  | 2     | 2=NOT APPLICABLE | 3         | 0.07    | 100.00  |

Variable Number: 150

N: 4062

Width: 8

Type: Num

Format: YESNO

Label: Could Have Worked More in 2014 if Had Special Equipment

Universe: (D1=01 or D2=01)

Question Text: In 2014, do you think {you/NAME} could have worked or earned more if

{you/he/she} had. . .

Any special equipment or medical devices?

| VALUE | VLABEL           | FREQUENCY | PERCENT | CUM_PCT |
|-------|------------------|-----------|---------|---------|
|       | .=LOGICAL SKIP   | 3,815     | 93.92   | 93.92   |
| .D    | .D=DON'T KNOW    | 1         | 0.02    | 93.94   |
| 0     | 0=NO             | 230       | 5.66    | 99.61   |
| 1     | 1=YES            | 7         | 0.17    | 99.78   |
| 2     | 2=NOT APPLICABLE | 9         | 0.22    | 100.00  |

Variable Number: 151

N: 4062

Width: 8

Type: Num

Format: YESNO

Label: Could Have Worked More in 2014 if Had Other

Universe: (D1=01 or D2=01)

Question Text: In 2014, do you think {you/NAME} could have worked or earned more if

{you/he/she} had...

Is there anything else that I didn't mention that would have helped

{you/NAME} to work or earn more during 2014?

| VALUE | VLABEL         | FREQUENCY | PERCENT | CUM_PCT |
|-------|----------------|-----------|---------|---------|
|       | .=LOGICAL SKIP | 3,815     | 93.92   | 93.92   |
| .D    | .D=DON'T KNOW  | 2         | 0.05    | 93.97   |
| 0     | 0=NO           | 230       | 5.66    | 99.63   |
| 1     | 1=YES          | 15        | 0.37    | 100.00  |

Variable Number: 152

N: 4062

Width: 8

Type: Num

Format: YESNO

Label: Could Have Worked More in 2014 if Had Better Health/Treatment

Universe: (D1=01 or D2=01)

Question Text: In 2014, do you think {you/NAME} could have worked or earned more if

{you/he/she} had...

Better health/medical treatment?

| VALUE | VLABEL         | FREQUENCY | PERCENT | CUM_PCT |
|-------|----------------|-----------|---------|---------|
|       | .=LOGICAL SKIP | 3,815     | 93.92   | 93.92   |
| 0     | 0=NO           | 240       | 5.91    | 99.83   |
| 1     | 1=YES          | 7         | 0.17    | 100.00  |

Variable Number: 153

N: 4062

Width: 8

Type: Num

Format: YESNO

Label: Could Have Worked More in 2014 if Had More Supportive Employer

Universe: (D1=01 or D2=01)

Question Text: In 2014, do you think {you/NAME} could have worked or earned more if

{you/he/she} had. . .

More supportive / helpful employer and/or coworkers?

| VALUE | VLABEL         | FREQUENCY | PERCENT | CUM_PCT |
|-------|----------------|-----------|---------|---------|
|       | .=LOGICAL SKIP | 3,815     | 93.92   | 93.92   |
| 0     | 0=NO           | 246       | 6.06    | 99.98   |
| 1     | 1=YES          | 1         | 0.02    | 100.00  |

Variable Number: 154

N: 4062

Width: 8

Type: Num

Format: YESNO

Label: Changes made to Benefits in 2014

Universe: (D1=01 or D2=01)

Question Text: One last question about when {you were/NAME was} working in 2014.

Because of {your/his/her} work, did Social Security need to make any

changes to the amount of {your/his/her} disability benefits?

| VALUE | VLABEL         | FREQUENCY | PERCENT | CUM_PCT |
|-------|----------------|-----------|---------|---------|
|       | .=LOGICAL SKIP | 3,815     | 93.92   | 93.92   |
| .D    | .D=DON'T KNOW  | 4         | 0.10    | 94.02   |
| 0     | 0=NO           | 175       | 4.31    | 98.33   |
| 1     | 1=YES          | 68        | 1.67    | 100.00  |

Variable Number: 155

N: 4062

Width: 8

Type: Num

Format: YESNO

Label: Wrong Amount Paid in 2014

Universe: ((D1=01 or D2=01) and D27=01)

Question Text: Because of these changes did the Social Security Administration pay

{you/NAME} the wrong benefit amount at any time during 2014?

| VALUE | VLABEL         | FREQUENCY | PERCENT | CUM_PCT |
|-------|----------------|-----------|---------|---------|
|       | .=LOGICAL SKIP | 3,994     | 98.33   | 98.33   |
| .D    | .D=DON'T KNOW  | 2         | 0.05    | 98.38   |
| 0     | 0=NO           | 36        | 0.89    | 99.26   |
| 1     | 1=YES          | 30        | 0.74    | 100.00  |

Variable Number: 156

N: 4062

Width: 8

Type: Num

Format: YESNO

Label: Asked to Repay Benefits in 2014

Universe: (D1=01 or D2=01)

Question Text: In 2014, {were you/was NAME} ever asked to re-pay benefits because the

Social Security Administration overpaid {you/him/her}?

| VALUE | VLABEL         | FREQUENCY | PERCENT | CUM_PCT |
|-------|----------------|-----------|---------|---------|
|       | .=LOGICAL SKIP | 3,815     | 93.92   | 93.92   |
| .D    | .D=DON'T KNOW  | 7         | 0.17    | 94.09   |
| 0     | 0=NO           | 192       | 4.73    | 98.82   |
| 1     | 1=YES          | 48        | 1.18    | 100.00  |

Variable Number: 157

N: 4062

Width: 8

Type: Num

Format: YESNO

Label: Asked to Repay Benefits Because Working in 2014

Universe: ((D1=01 or D2=01) and D29=01)

Question Text: {Were you/Was NAME} asked to re-pay the Social Security Administration

because {you were/(he/she) was} working while receiving benefits?

| VALUE | VLABEL         | FREQUENCY | PERCENT | CUM_PCT |
|-------|----------------|-----------|---------|---------|
|       | .=LOGICAL SKIP | 4,014     | 98.82   | 98.82   |
| .D    | .D=DON'T KNOW  | 1         | 0.02    | 98.84   |
| 0     | 0=NO           | 13        | 0.32    | 99.16   |
| 1     | 1=YES          | 34        | 0.84    | 100.00  |

Variable Name: R5\_C\_MAINJOB2014SOC\_PUB

Variable Number: 158

N: 4062

Width: 8

Type: Num

Format: JOB2003X

Label: 2014 Occupation, SOC Code (Public)

User Note: Grouped as: Service Occupations; Sales, Office, and Administrative

Occupations; and Production and Transportation. "Other" category created

for sheltered workshop, management, business, computer/math, architecture/engineering, scientist, social service, legal, education, art/entertainment, healthcare, protective service, farming, construction,

repair, and military professions.

Construct Specs: If C MainJob2014SOC=391-399, 371-373, or 351-359,

C MainJob2014SOC PUB=1.

If C\_MainJob2014SOC= 431-439, 411-419, C\_MainJob2014SOC\_PUB=2. If C\_MainJob2014SOC=531-537 or 511-519, C\_MainJob2014SOC\_PUB=3. If C\_MainJob2014SOC=94, 111-119,131-132, 151-152, 171-173, 191-194, 211-212, 231-232, 251-259, 271-274, 291-299, 311-319, 331-339, 451-454,

471-475, 491-499, or 551-553, C MainJob2014SOC PUB=99.

| VALUE | VLABEL                                 | FREQUENCY | PERCENT | CUM_PCT |
|-------|--|-----------|---------|---------|
|       | .=LOGICAL SKIP                         | 3,579     | 88.11   | 88.11   |
| .D    | .D=DON'T KNOW                          | 1         | 0.02    | 88.13   |
| 1     | 1=Service occupations                  | 147       | 3.62    | 91.75   |
| 2     | 2=Sales, office, and admin occupations | 132       | 3.25    | 95.00   |
| 3     | 3=Production/transportation            | 84        | 2.07    | 97.07   |
| 99    | 99=Other                               | 119       | 2.93    | 100.00  |

Variable Name: R5\_C\_MAINJOB2014NAICS\_PUB

Variable Number: 159

N: 4062

Width: 8

Type: Num

Format: NAICSPB

Label: 2014 Job Industry, NAICS Code (Public)

User Note: Recoded to two digits: Manufacturing, Construction, Utilities, Mining, and

Agriculture, Retail and Wholesale Trade, Administration, Management, Professional, Real Estate, Information, Finance, and Education, Health Care and Social Assistance. "Other" category created for transportation and warehousing, arts/entertainment, accommodation and food, other services,

and public administration.

Construct Specs: If C MainJob2014NAICS=111-115, 211-213, 221, 236-238, 311-316, 321-

327, 331-339,

C MainJob2014NAICS PUB=31. If C MainJob2014NAICS=423-425, 441-

448, 451-454,

C MainJob2014NAICS PUB=44. If C MainJob2014NAICS=511-519, 522-

525, 531-533, 541, 551, 561-562, 611=56.

If C\_MainJob2014NAICS=621-624, C\_MainJob2014NAICS\_PUB=62. If C\_MainJob2014NAICS=94, 99, 481-488, 491-493, 711-713, 721-722,

731, 811-814, 921-928, C MainJob2014NAICS PUB=99.

| VALUE | VLABEL                                     | FREQUENCY | PERCENT | CUM_PCT |
|-------|--|-----------|---------|---------|
|       | .=LOGICAL SKIP                             | 3,579     | 88.11   | 88.11   |
| .D    | .D=DON'T KNOW                              | 1         | 0.02    | 88.13   |
| 31    | 31=Manufacturing, Construction, Utilities, | 34        | 0.84    | 88.97   |
|       | Mining, Agricultu                          |           |         |         |
| 44    | 44=Retail and Wholesale Trade              | 91        | 2.24    | 91.21   |
| 56    | 56=Admin., Mgmt, Professional, Real        | 68        | 1.67    | 92.89   |
|       | Estate, Information, Fin                   |           |         |         |
| 62    | 62=Health Care and Social Assistance       | 179       | 4.41    | 97.29   |
| 99    | 99=Other Industries                        | 110       | 2.71    | 100.00  |

Variable Name: R5 C MAINJOBMNTHPAY2014 PUB

Variable Number: 160

N: 4062

Width: 8

Type: Num

Format: NUM2003X

Label: Monthly Pay 2014 Main Job, pre-tax (Public)

User Note: Grouped into 4 categories for PUF: 1=200 or LT, 2=201-600; 3=601-800,

and 4= GT 800.

Construct Specs: If D18\_1=1, and D19\_1 and D16\_1 ne d or r,

C MainJobMnthPay2014=D19 1\*D16 1\*4.35.

If D18 1=1 and D19 1 or D16 1=d then C MainJobMnthPay2014=d.

If D18\_1=1 and D19\_1 or D16\_1=r and neither=d then

C MainJobMnthPay2014=r.

If D18 1=0, d, or r and D20amt 1 or D20hop 1=d,

C MainJobMnthPay2014=d.

If D18 1=0, d, or r and D20amt 1 or D20hop 1=r, and neither=d,

C MainJobMnthPay2014=r.

If D18 1=0, d, or r and D20hop 1=1, C MainJobMnthPay2014

=D20amt\_1\*21.74\*(D16\_1/40).

If D18\_1=0, d, or r and D20hop\_1=2,

 $C\_MainJobMnthPay2014 = D20amt\_1*4.35.$ 

If D18 1=0, d, or r and D20hop 1=3,

C MainJobMnthPay2014=D20amt 1\*2.17.

If D18 1=0, d, or r and D20hop 1=4,

C MainJobMnthPay2014=D20amt 1\*2.

If D18\_1=0, d, or r and D20hop\_1=5, C\_MainJobMnthPay2014=D20amt\_1.

If D18\_1=0, d, or r and D20hop\_1=6,C\_MainJobMnthPay=D20amt/12.

If D18 1=.L, C MainJobHrPay2014=.L.

Eligible: 483

Missing: 3,635

Base N: 427

Mean: 968.337

Standard Deviation: 831.707

Median: 760.00

Min: 10.00

Max: 3,670.00

Variable Name: R5\_C\_MNTHSMAIN2014JOB

Variable Number: 161

N: 4062

Width: 8

Type: Num

Format: DR

Label: Months at 2014 Main Job

User Note: Number months at main job in 2014. Main 2014 job is defined as job with

most hours worked per week for all jobs listed as held in 2014. See

Main\_Job\_Grid\_Num for corresponding job number.

Construct Specs: If D8yr\_n=2014 and D6yr\_n = 2014, C\_MnthsMain2014Job=D8mth\_n-

 $D6mth_n$ . If

D8yr\_n=2006, C\_MnthsMain2014Job=12-D6mth\_n. If D8yr\_n=2014 and

D6yr\_n < 2014 then C\_MnthsMain2014Job=D8mnth\_1.

If D8yr n=2006 and D6yr n<2014 then C MnthsMain2014Job=12.

If D8yr n<2014, C MnthMain2014Job=0.

If D8mth n, D8yr n, D6mth n, or D6yr n=d, C MnthsMain2014Job=d.

If D8mth\_n, D8yr\_n, D6mth\_n, or D6yr\_n=r and none =d,

C MnthsMain2014Job=r.

If D8mth n and D8yr n=.L, C MnthMain2014Job=.L. (for each job

reported).

Eligible: 389

Missing: 3,617

Base N: 445

Mean: 7.917

Standard Deviation: 4.328

Median: 10.00

Min: 0.00

Max: 12.00

Variable Name:

Variable Number: 162 N: 4062 Width: 8 Num Type: TOP09CD Format: Label: Total Annual Pay in 2014, pre-tax (Public) User Note: Rounded and top coded at 24,400 for PUF. Average of top coded values is 37,452. Construct Specs: If C MainJobMnthPay2014, C Job2MnthPay2014, C Job3MnthPay2014 (for all jobs listed) or C MnthsMainJob2014, C Job2MnthsJob2014, C\_Job3MnthsJob2014 (for all jobs listed)=d, C\_Tot2014Pay=d. If C MainJobMnthPay2014, C Job2MnthPay2014, C Job3MnthPay2014 (for all jobs listed) or C MnthsMainJob2014, C Job2MnthsJob2014, C Job3MnthsJob2014 (for all jobs listed)=r and none=d, C Tot2014Pay=r. If

R5 C TOT2014PAY PUB

.L, C\_Tot2014Pay= .L. Else, C\_Tot2014Pay=Sum of (C\_MainJobMnthPay2014\*C\_MnthsMainJob2014+C\_Job2MnthPay2014\*C MnthsJob22014+ C Job3MnthPay2014\*C MnthsJob32014+for all jobs

C MainJobMnthPay2014, C Job2MnthPay2014, and C Job3MnthPay2014=

listed).

Eligible: 489

Missing: 3,673

Base N: 389

Mean: 8,135.147

Standard Deviation: 8,632.251

Median: 5,800.00

Min: 0.00

Max: 37,452.00

Variable Name: R5\_C\_TOTHRS2014\_PUB

Variable Number: 163

N: 4062

Width: 8

Type: Num

Format: TOP10CD

Label: Total Hours Worked in 2014 (Public)

User Note: Total hours worked in 2014. Summary of hours\*weeks worked for all jobs in

2014.

Bottom coded at 520 and top coded at 2080 for PUF.

Construct Specs: C\_TotHrs2014=Sum of (D16\_1\*D17\_1)+ (D16\_2\*D17\_2) +

(D16\_3\*D17\_3) for all jobs worked in 2014. C\_TotHrs2014=Sum of (C8\*C9) for all jobs from Section C worked in 2014 where C8 and C9 ne d

or r. If C8 and C9 for any jobs from Section C worked in 2014=d, C\_TotHrs2014=d. If C8 and C9 for any jobs from Section C worked in 2014=r and none=d, C\_TotHrs2014=r. If D16 and D17 (and C8 and C9)= .L for all jobs listed, C\_TotHrs2014= .L. If any D16\_1 or D17\_1 or D16\_2 or

D17 2 or D16 3 or D17 3 (for all jobs

listed)=d then C\_TotHrs2014=d. If any D16\_1 or D17\_1 or D16\_2 or D17\_2 or D16\_3 or D17\_3 (for all jobs listed)=r and none =d then C\_TotHrs2014=r.

Eligible: 489

Missing: 3,642

Base N: 420

Mean: 1,019.214

Standard Deviation: 547.390

Median: 880.00

Min: 520.00

Max: 2,080.00

Variable Name: R5\_C\_USWKHR2014\_PUB

Variable Number: 164

N: 4062

Width: 8

Type: Num

Format: TOP12CD

Label: Usual Weekly Hours in 2014 (Public)

User Note: Top coded at 40 for PUF.

Construct Specs: If C\_TotHrs2014=d or any D17=d then C\_UsWkHr2014=d. If

C\_TotHrs2014=r or any D17=r and none=d then C\_UsWkHr2014=r. Else,

C UsWkHr2014=C TotHrs2014/sum of D17 for all jobs.

Eligible: 2396

Missing: 3,642

Base N: 420

Mean: 21.307

Standard Deviation: 11.245

Median: 20.00

Min: 1.00

Max: 40.00

Variable Number: 165

N: 4062

Width: 8

Type: Num

Format: YESNO3X

Label: Ever Heard of PASS

Universe: (E2=01)

Question Text: {Have you/has NAME} ever heard of a Plan for Achieving Self-Support or a

PASS Plan? This is a Social Security incentive that lets {you/beneficiaries} set aside money to be used to help {you/them} reach a work goal. The money

set aside does not affect {you/their} benefits.

| VALUE | VLABEL         | FREQUENCY | PERCENT | CUM_PCT |
|-------|----------------|-----------|---------|---------|
|       | .=LOGICAL SKIP | 1,666     | 41.01   | 41.01   |
| .D    | .D=DON'T KNOW  | 45        | 1.11    | 42.12   |
| .R    | .R=REFUSED     | 1         | 0.02    | 42.15   |
| 0     | 0=NO           | 2,164     | 53.27   | 95.42   |
| 1     | 1=YES          | 186       | 4.58    | 100.00  |

Variable Number: 166

N: 4062

Width: 8

Type: Num

Format: YESNO3X

Label: Ever Heard of Earned Income Exclusion

Universe: (E2=01)

Question Text: {Have you/has NAME} ever heard of the earned income exclusion or the 1

for 2 earnings exclusion? This is a Social Security incentive where one-half of {your/a beneficiary's} earnings over \$85 are not counted when Social

Security figures {your/the} benefit.

| VALUE | VLABEL         | FREQUENCY | PERCENT | CUM_PCT |
|-------|----------------|-----------|---------|---------|
|       | .=LOGICAL SKIP | 1,666     | 41.01   | 41.01   |
| .D    | .D=DON'T KNOW  | 46        | 1.13    | 42.15   |
| 0     | 0=NO           | 2,066     | 50.86   | 93.01   |
| 1     | 1=YES          | 284       | 6.99    | 100.00  |

Variable Number: 167

N: 4062

Width: 8

Type: Num

Format: YESNO3X

Label: Ever Heard of PESS

Universe: (E2=01)

Question Text: {Have you/Has NAME} ever heard of Property Essential to Self-Support, or

PESS? This is a Social Security incentive where the dollar value of tools, equipment, or other property needed for {your/a beneficiary's} work is

excluded when Social Security figures {your/the} benefit.

| VALUE | VLABEL         | FREQUENCY | PERCENT | CUM_PCT |
|-------|----------------|-----------|---------|---------|
|       | .=LOGICAL SKIP | 1,666     | 41.01   | 41.01   |
| .D    | .D=DON'T KNOW  | 34        | 0.84    | 41.85   |
| .R    | .R=REFUSED     | 1         | 0.02    | 41.88   |
| 0     | 0=NO           | 2,242     | 55.19   | 97.07   |
| 1     | 1=YES          | 119       | 2.93    | 100.00  |

Variable Number: 168

N: 4062

Width: 8

Type: Num

Format: YESNO3X

Label: Ever Heard of Continued Medicaid Elig

Universe: (E2=01)

Question Text: {Have you/has NAME} ever heard of Continued Medicaid Eligibility or

1619(b) coverage? This is a Social Security incentive that lets

{you/beneficiaries} keep {your/their} Medicaid insurance after {you/they}

go to work, even if {your/their} benefits have stopped.

| VALUE | VLABEL         | FREQUENCY | PERCENT | CUM_PCT |
|-------|----------------|-----------|---------|---------|
|       | .=LOGICAL SKIP | 1,666     | 41.01   | 41.01   |
| .D    | .D=DON'T KNOW  | 34        | 0.84    | 41.85   |
| .R    | .R=REFUSED     | 2         | 0.05    | 41.90   |
| 0     | 0=NO           | 2,083     | 51.28   | 93.18   |
| 1     | 1=YES          | 277       | 6.82    | 100.00  |

Variable Number: 169

N: 4062

Width: 8

Type: Num

Format: YESNO3X

Label: Ever Heard of Student Income Exclusion

Universe: (E2=01 and E11=01)

Question Text: {Have you/Has NAME} ever heard of the student earned-income exclusion?

This is a Social Security incentive where if {you are/a beneficiary is} in school, up to \$1,730 of earnings per month are not counted when Social

Security figures {your/the} benefit.

| VALUE | VLABEL         | FREQUENCY | PERCENT | CUM_PCT |
|-------|----------------|-----------|---------|---------|
|       | .=LOGICAL SKIP | 3,461     | 85.20   | 85.20   |
| .D    | .D=DON'T KNOW  | 9         | 0.22    | 85.43   |
| 0     | 0=NO           | 540       | 13.29   | 98.72   |
| 1     | 1=YES          | 52        | 1.28    | 100.00  |

Variable Number: 170

N: 4062

Width: 8

Type: Num

Format: YESNO3X

Label: Ever Heard of Trial Work Period

Universe: (E14=01)

Question Text: {Have you/Has NAME} ever heard of a Trial Work Period? This is a Social

Security incentive that lets {you/beneficiaries} earn above \$1,040 per month

for nine months without losing {your/their} benefits.

| VALUE | VLABEL         | FREQUENCY | PERCENT | CUM_PCT |
|-------|----------------|-----------|---------|---------|
|       | .=LOGICAL SKIP | 1,563     | 38.48   | 38.48   |
| .D    | .D=DON'T KNOW  | 18        | 0.44    | 38.92   |
| 0     | 0=NO           | 1,630     | 40.13   | 79.05   |
| 1     | 1=YES          | 851       | 20.95   | 100.00  |

Variable Number: 171

N: 4062

Width: 8

Type: Num

Format: YESNO3X

Label: Ever Heard of Extended Period of Elig

Universe: (E14=01)

Question Text: {Have you/Has NAME} ever heard of an Extended Period of Eligibility for

Medicare? This is a Social Security incentive that lets {you/beneficiaries} keep Medicare coverage when {you/they} go to work, even if {your/their}

benefits have stopped.

| VALUE | VLABEL         | FREQUENCY | PERCENT | CUM_PCT |
|-------|----------------|-----------|---------|---------|
|       | .=LOGICAL SKIP | 1,563     | 38.48   | 38.48   |
| .D    | .D=DON'T KNOW  | 28        | 0.69    | 39.17   |
| 0     | 0=NO           | 2,055     | 50.59   | 89.76   |
| 1     | 1=YES          | 416       | 10.24   | 100.00  |

Variable Number: 172

N: 4062

Width: 8

Type: Num

Format: YESNO3X

Label: Ever Heard of Impair Related Work Expense

Universe: (All)

Question Text: {Have you/Has NAME} ever heard of exclusions for Impairment-Related

Work Expenses or Blind Work Expenses? This is a Social Security incentive where the value of certain impairment-related items is not counted when

figuring {your/a person's} benefits and eligibility.

| VALUE | VLABEL        | FREQUENCY | PERCENT | CUM_PCT |
|-------|---------------|-----------|---------|---------|
| .D    | .D=DON'T KNOW | 40        | 0.98    | 0.98    |
| .R    | .R=REFUSED    | 1         | 0.02    | 1.01    |
| 0     | 0=NO          | 3,698     | 91.04   | 92.05   |
| 1     | 1=YES         | 323       | 7.95    | 100.00  |

Variable Name: R5\_E20\_A

Variable Number: 173

N: 4062

Width: 8

Type: Num

Format: YESNO3X

Label: Ever Heard of Expedited Reinstatement

Universe: (All)

Question Text: {Have you/Has NAME} ever heard of Expedited Reinstatement? This is a

Social Security incentive that lets beneficiaries restart their benefits without having to complete a new application if their attempts at work are not

successful.

| VALUE | VLABEL        | FREQUENCY | PERCENT | CUM_PCT |
|-------|---------------|-----------|---------|---------|
| .D    | .D=DON'T KNOW | 50        | 1.23    | 1.23    |
| .R    | .R=REFUSED    | 1         | 0.02    | 1.26    |
| 0     | 0=NO          | 3,471     | 85.45   | 86.71   |
| 1     | 1=YES         | 540       | 13.29   | 100.00  |

Variable Name: R5\_E20\_B

Variable Number: 174

N: 4062

Width: 8

Type: Num

Format: YESNO

Label: Ever Used Expedited Reinstatement

Universe: (E20a=01)

Question Text: {Have you/Has NAME} ever used Expedited Reinstatement?

| VALUE | VLABEL         | FREQUENCY | PERCENT | CUM_PCT |
|-------|----------------|-----------|---------|---------|
|       | .=LOGICAL SKIP | 3,522     | 86.71   | 86.71   |
| .D    | .D=DON'T KNOW  | 10        | 0.25    | 86.95   |
| 0     | 0=NO           | 474       | 11.67   | 98.62   |
| 1     | 1=YES          | 56        | 1.38    | 100.00  |

Variable Name: R5\_E20\_C

Variable Number: 175

N: 4062

Width: 8

Type: Num

Format: YESNO3X

Label: Ever Heard of BPAOs

Universe: (All)

Question Text: {Have you/Has NAME} ever heard of Work Incentive and Planning

Assistance programs? These are local organizations that give beneficiaries information about Ticket to Work and other programs and help them understand how their Social Security benefits are affected by work.

| VALUE | VLABEL        | FREQUENCY | PERCENT | CUM_PCT |
|-------|---------------|-----------|---------|---------|
| .D    | .D=DON'T KNOW | 53        | 1.30    | 1.30    |
| .R    | .R=REFUSED    | 1         | 0.02    | 1.33    |
| 0     | 0=NO          | 3,272     | 80.55   | 81.88   |
| 1     | 1=YES         | 736       | 18.12   | 100.00  |

Variable Name: R5\_E20\_D

Variable Number: 176

N: 4062

Width: 8

Type: Num

Format: YESNO

Label: Ever Used BPAOs

Universe: (E20c=01)

Question Text: {Have you/Has NAME} ever used a Work Incentive and Planning Assistance

program?

| VALUE | VLABEL         | FREQUENCY | PERCENT | CUM_PCT |
|-------|----------------|-----------|---------|---------|
|       | .=LOGICAL SKIP | 3,326     | 81.88   | 81.88   |
| .D    | .D=DON'T KNOW  | 15        | 0.37    | 82.25   |
| 0     | 0=NO           | 566       | 13.93   | 96.18   |
| 1     | 1=YES          | 155       | 3.82    | 100.00  |

Variable Name: R5\_E20\_E

Variable Number: 177

N: 4062

Width: 8

Type: Num

Format: YESNO

Label: Ever Heard of PABSS

Universe: (All)

Question Text: {Have you/ Has NAME} ever heard of Protection and Advocacy for

Beneficiaries of Social Security or PABSS? This program is focused on

protected beneficiaries' rights to obtain services.

| VALUE | VLABEL        | FREQUENCY | PERCENT | CUM_PCT |
|-------|---------------|-----------|---------|---------|
| .D    | .D=DON'T KNOW | 60        | 1.48    | 1.48    |
| .R    | .R=REFUSED    | 1         | 0.02    | 1.50    |
| 0     | 0=NO          | 3,632     | 89.41   | 90.92   |
| 1     | 1=YES         | 369       | 9.08    | 100.00  |

Variable Name: R5\_E20\_F

Variable Number: 178

N: 4062

Width: 8

Type: Num

Format: YESNO

Label: Ever Used PABSS

Universe: (E20e=1)

| VALUE | VLABEL         | FREQUENCY | PERCENT | CUM_PCT |
|-------|----------------|-----------|---------|---------|
|       | .=LOGICAL SKIP | 3,693     | 90.92   | 90.92   |
| .D    | .D=DON'T KNOW  | 15        | 0.37    | 91.29   |
| 0     | 0=NO           | 328       | 8.07    | 99.36   |
| 1     | 1=YES          | 26        | 0.64    | 100.00  |

Variable Number: 179

N: 4062

Width: 8

Type: Num

Format: YESNO

Label: Ever Heard of TTW program

Universe: (All)

Question Text: {Have you/Has NAME} ever heard of the Ticket to Work program?

| VALUE | VLABEL        | FREQUENCY | PERCENT | CUM_PCT |
|-------|---------------|-----------|---------|---------|
| .D    | .D=DON'T KNOW | 46        | 1.13    | 1.13    |
| .R    | .R=REFUSED    | 1         | 0.02    | 1.16    |
| 0     | 0=NO          | 2,826     | 69.57   | 70.73   |
| 1     | 1=YES         | 1,189     | 29.27   | 100.00  |

Variable Number: 180

N: 4062

Width: 8

Type: Num

Format: YESNO

Label: Recvd Employment Services

Universe: (All)

Question Text: Next, I will ask about different types of services that people with disabilities

sometimes get in order to improve their ability to work or live independently. First, I will ask about employment services {you/NAME} may have received.

(IF DISABLED BEFORE AGE 16) Since age 16, {have you/has NAME} received any employment services to help {you/him/her} get a job? (IF DISABLED AT AGE 16 OR LATER) Since becoming disabled, {have you/has NAME} received any employment services to help {you/him/her}

get a job?

(IF R3 STATUSR1R2R3=2 or 3) Thinking about 2014, did {you/NAME}

receive any employment services to help {you/him/her} get a job?

| VALUE | VLABEL        | FREQUENCY | PERCENT | CUM_PCT |
|-------|---------------|-----------|---------|---------|
| .D    | .D=DON'T KNOW | 56        | 1.38    | 1.38    |
| .R    | .R=REFUSED    | 2         | 0.05    | 1.43    |
| 0     | 0=NO          | 3,445     | 84.81   | 86.24   |
| 1     | 1=YES         | 559       | 13.76   | 100.00  |

Variable Number: 181

N: 4062

Width: 8

Type: Num

Format: YESNO

Label: Recvd Job Training

Universe: (All)

Question Text: Sometimes people get training to help them learn new skills so they can get a

new job or change careers.

(IF DISABLED BEFORE AGE 16) Since age 16, {have you/has NAME} received any training to help {you/him/her} get a new job or change careers? (IF DISABLED AT AGE 16 OR LATER) Since becoming disabled, {have you/has NAME} received any training to help {you/him/her} get a new job or change careers? Sometimes people get training to help them learn new

skills so they can get a new job or change careers.

| VALUE | VLABEL        | FREQUENCY | PERCENT | CUM_PCT |
|-------|---------------|-----------|---------|---------|
| .D    | .D=DON'T KNOW | 30        | 0.74    | 0.74    |
| .R    | .R=REFUSED    | 2         | 0.05    | 0.79    |
| 0     | 0=NO          | 3,646     | 89.76   | 90.55   |
| 1     | 1=YES         | 384       | 9.45    | 100.00  |

Variable Number: 182

N: 4062

Width: 8

Type: Num

Format: YESNO

Label: Recvd Medical Services

Universe: (All)

Question Text: Sometimes people with disabilities receive medical services to improve their

ability to work or help them live independently. Some examples of these services are physical therapy, surgery, and help getting special equipment or

devices.

(IF DISABLED BEFORE AGE 16) Since age 16, {have you/has NAME}

{you/NAME} received any medical services to improve {your/his/her}

ability to work or live independently?

(IF DISABLED AT AGE 16 OR LATER) Since becoming disabled, {have

you/has NAME} received any medical services to improve {you/his/her}

ability to work or live independently?

| VALUE | VLABEL        | FREQUENCY | PERCENT | CUM_PCT |
|-------|---------------|-----------|---------|---------|
| .D    | .D=DON'T KNOW | 50        | 1.23    | 1.23    |
| .R    | .R=REFUSED    | 8         | 0.20    | 1.43    |
| 0     | 0=NO          | 2,941     | 72.40   | 73.83   |
| 1     | 1=YES         | 1,063     | 26.17   | 100.00  |

Variable Number: 183

N: 4062

Width: 8

Type: Num

Format: YESNO

Label: Recvd Mental Health Services

Universe: (All)

Question Text: Sometimes people go to a mental health professional to get therapy or

counseling to improve their ability to work or live independently.

(IF DISABLED BEFORE AGE 16) Since age 16, {have you/has NAME} received mental health therapy or counseling to improve {your/his/her} ability to work or live independently? This could include treatment for

alcohol or drug abuse.

(IF DISABLED AT AGE 16 OR LATER) Since becoming disabled, {have you/has NAME} received mental health therapy or counseling to improve {your/his/her} ability to work or live independently? This could include

treatment for alcohol or drug abuse.

| VALUE | VLABEL        | FREQUENCY | PERCENT | CUM_PCT |
|-------|---------------|-----------|---------|---------|
| .D    | .D=DON'T KNOW | 27        | 0.66    | 0.66    |
| .R    | .R=REFUSED    | 12        | 0.30    | 0.96    |
| 0     | 0=NO          | 2,669     | 65.71   | 66.67   |
| 1     | 1=YES         | 1,354     | 33.33   | 100.00  |

Variable Number: 184

N: 4062

Width: 8

Type: Num

Format: YESNO

Label: Enrolled in School

Universe: (All)

Question Text: (IF DISABLED BEFORE AGE 16) Since age 16, {have you/has NAME}

enrolled in school or taken any classes to help {you/him/her} get a new job or change careers? Please do not include any training you have already told me

about.

(IF DISABLED AT 16 OR LATER) Since becoming disabled, {have you/has NAME} enrolled in school or taken any classes to help {you/him/her} get a new job or change careers? Please do not include any training you have

already told me about.

(IF R3\_statusR1R2R3=2 or 4) In 2014, did {you/NAME} enroll in school or take any classes to help {you/him/her} get a new job or change careers? Please do not include any training you have already told me about.

| VALUE | VLABEL        | FREQUENCY | PERCENT | CUM_PCT |
|-------|---------------|-----------|---------|---------|
| .D    | .D=DON'T KNOW | 18        | 0.44    | 0.44    |
| .R    | .R=REFUSED    | 3         | 0.07    | 0.52    |
| 0     | 0=NO          | 3,461     | 85.20   | 85.72   |
| 1     | 1=YES         | 580       | 14.28   | 100.00  |

Variable Number: 185

N: 4062

Width: 8

Type: Num

Format: YESNO

Label: Currently Enrolled in School

Universe: (G10=01 or G23=01)

Question Text: {Are you/Is NAME} currently enrolled in school or taking any classes?

| VALUE | VLABEL         | FREQUENCY | PERCENT | CUM_PCT |
|-------|----------------|-----------|---------|---------|
|       | .=LOGICAL SKIP | 3,172     | 78.09   | 78.09   |
| 0     | 0=NO           | 735       | 18.09   | 96.18   |
| 1     | 1=YES          | 155       | 3.82    | 100.00  |

Variable Number: 186

N: 4062

Width: 8

Type: Num

Format: STDTTYPE

Label: Full or Part-Time Student

Universe: (G10=01 or G23=01 and G26=01 and G27=01 or 02)

Question Text: {Are you/Is NAME} a full-time or part-time student?

| VALUE | VLABEL         | FREQUENCY | PERCENT | CUM_PCT |
|-------|----------------|-----------|---------|---------|
|       | .=LOGICAL SKIP | 3,938     | 96.95   | 96.95   |
| .D    | .D=DON'T KNOW  | 1         | 0.02    | 96.97   |
| 1     | 1=FULL-TIME    | 83        | 2.04    | 99.02   |
| 2     | 2=PART-TIME    | 40        | 0.98    | 100.00  |

Variable Number: 187

N: 4062

Width: 8

Type: Num

Format: REASSERV

Label: Used Services to Find Job

Universe: (G52=01)

Question Text: The next few questions are about why {you/NAME} decided to use the

employment, medical, and therapy services {you/he/she} used in 2014.

Thinking only about the services {you/NAME} used in 2014, what are the

main reasons {you/he/she} decided to use these services? To find a job/get a

better job?

| VALUE | VLABEL                           | FREQUENCY | PERCENT | CUM_PCT |
|-------|----------------------------------|-----------|---------|---------|
|       | .=LOGICAL SKIP                   | 2,577     | 63.44   | 63.44   |
| .D    | .D=DON'T KNOW                    | 23        | 0.57    | 64.01   |
| .R    | .R=REFUSED                       | 5         | 0.12    | 64.13   |
| 0     | 0=NO                             | 1,254     | 30.87   | 95.00   |
| 1     | 1=TO FIND A JOB/GET A BETTER JOB | 203       | 5.00    | 100.00  |

Variable Number: 188

N: 4062

Width: 8

Type: Num

Format: REASSERV

Label: Used Services to Increase Income

Universe: (G52=01)

Question Text: Thinking only about the services {you/NAME} used In 2014, what are the

main reasons {you/he/she} decided to use these services? To increase

income?

| VALUE | VLABEL               | FREQUENCY | PERCENT | CUM_PCT |
|-------|----------------------|-----------|---------|---------|
|       | .=LOGICAL SKIP       | 2,577     | 63.44   | 63.44   |
| .D    | .D=DON'T KNOW        | 23        | 0.57    | 64.01   |
| .R    | .R=REFUSED           | 5         | 0.12    | 64.13   |
| 0     | 0=NO                 | 1,421     | 34.98   | 99.11   |
| 2     | 2=TO INCREASE INCOME | 36        | 0.89    | 100.00  |

Variable Number: 189

N: 4062

Width: 8

Type: Num

Format: REASSERV

Label: Used Services to Improve Health

Universe: (G52=01)

Question Text: Thinking only about the services {you/NAME} used In 2014, what are the

main reasons {you/he/she} decided to use these services? To improve

health?

| VALUE | VLABEL                         | FREQUENCY | PERCENT | CUM_PCT |
|-------|--------------------------------|-----------|---------|---------|
|       | .=LOGICAL SKIP                 | 2,577     | 63.44   | 63.44   |
| .D    | .D=DON'T KNOW                  | 23        | 0.57    | 64.01   |
| .R    | .R=REFUSED                     | 5         | 0.12    | 64.13   |
| 0     | 0=NO                           | 366       | 9.01    | 73.14   |
| 3     | 3=TO IMPROVE HEALTH/WELL BEING | 1,091     | 26.86   | 100.00  |

Variable Number: 190

N: 4062

Width: 8

Type: Num

Format: REASSERV

Label: Used Services to Improve Daily Activities

Universe: (G52=01)

Question Text: Thinking only about the services {you/NAME} used In 2014, what are the

main reasons {you/he/she} decided to use these services? To improve ability

to do daily activities?

| VALUE | VLABEL                                      | FREQUENCY | PERCENT | CUM_PCT |
|-------|---|-----------|---------|---------|
|       | .=LOGICAL SKIP                              | 2,577     | 63.44   | 63.44   |
| .D    | .D=DON'T KNOW                               | 23        | 0.57    | 64.01   |
| .R    | .R=REFUSED                                  | 5         | 0.12    | 64.13   |
| 0     | 0=NO  | 1,094     | 26.93   | 91.06   |
| 4     | 4=TO IMPROVE ABILITY TO DO DAILY ACTIVITIES | 363       | 8.94    | 100.00  |

Variable Number: 191

N: 4062

Width: 8

Type: Num

Format: REASSERV

Label: Used Services to Avoid Review

Universe: (G52=01)

Question Text: Thinking only about the services {you/NAME} used In 2014, what are the

main reasons {you/he/she} decided to use these services? To avoid a

continuing disability review?

| VALUE | VLABEL                                    | FREQUENCY | PERCENT | CUM_PCT |
|-------|---|-----------|---------|---------|
|       | .=LOGICAL SKIP                            | 2,577     | 63.44   | 63.44   |
| .D    | .D=DON'T KNOW                             | 23        | 0.57    | 64.01   |
| .R    | .R=REFUSED                                | 5         | 0.12    | 64.13   |
| 0     | 0=NO                                      | 1,442     | 35.50   | 99.63   |
| 5     | 5=TO AVOID A CONTINUING DISABILITY REVIEW | 15        | 0.37    | 100.00  |

Variable Number: 192

N: 4062

Width: 8

Type: Num

Format: REASSERV

Label: Used Services b/c of Pressure

Universe: (G52=01)

Question Text: Thinking only about the services {you/NAME} used In 2014, what are the

main reasons {you/he/she} decided to use these services? Someone

pressured (you/NAME) to participate?

| VALUE | VLABEL                                     | FREQUENCY | PERCENT | CUM_PCT |
|-------|--|-----------|---------|---------|
|       | .=LOGICAL SKIP                             | 2,577     | 63.44   | 63.44   |
| .D    | .D=DON'T KNOW                              | 23        | 0.57    | 64.01   |
| .R    | .R=REFUSED                                 | 5         | 0.12    | 64.13   |
| 0     | 0=NO                                       | 1,400     | 34.47   | 98.60   |
| 6     | 6=SOMEONE PRESSURED NAME TO<br>PARTICIPATE | 57        | 1.40    | 100.00  |

Variable Number: 193

N: 4062

Width: 8

Type: Num

Format: REASSERV

Label: Used Services to Access Program

Universe: (G52=01)

Question Text: Thinking only about the services {you/NAME} used In 2014, what are the

main reasons {you/he/she} decided to use these services? Wanted access to

specific program/service resource?

| VALUE | VLABEL                                | FREQUENCY | PERCENT | CUM_PCT |
|-------|---------------------------------------|-----------|---------|---------|
|       | .=LOGICAL SKIP                        | 2,577     | 63.44   | 63.44   |
| .D    | .D=DON'T KNOW                         | 23        | 0.57    | 64.01   |
| .R    | .R=REFUSED                            | 5         | 0.12    | 64.13   |
| 0     | 0=NO                                  | 1,382     | 34.02   | 98.15   |
| 7     | 7=WANTED ACCESS TO A SPECIFIC PROGRAM | 75        | 1.85    | 100.00  |

Variable Number: 194

N: 4062

Width: 8

Type: Num

Format: REASSERV

Label: Used Services For Other Reason

Universe: (G52=01)

Question Text: Thinking only about the services {you/NAME} used In 2014, what are the

main reasons {you/he/she} decided to use these services? Some other

reason?

| VALUE | VLABEL         | FREQUENCY | PERCENT | CUM_PCT |
|-------|----------------|-----------|---------|---------|
|       | .=LOGICAL SKIP | 2,577     | 63.44   | 63.44   |
| .D    | .D=DON'T KNOW  | 23        | 0.57    | 64.01   |
| .R    | .R=REFUSED     | 5         | 0.12    | 64.13   |
| 0     | 0=NO           | 1,281     | 31.54   | 95.67   |
| 8     | 8=OTHER        | 176       | 4.33    | 100.00  |

Variable Number: 195

N: 4062

Width: 8

Type: Num

Format: REASSERV

Label: Used Services to be More Independent

Universe: (G52=01)

Question Text: Thinking only about the services {you/NAME} used In 2014, what are the

main reasons {you/he/she} decided to use these services? To become more

independent?

User Note: Category created during back-coding based on responses to G53\_8 (other

reasons decided to use services).

| VALUE | VLABEL         | FREQUENCY | PERCENT | CUM_PCT |
|-------|----------------|-----------|---------|---------|
|       | .=LOGICAL SKIP | 2,577     | 63.44   | 63.44   |
| .D    | .D=DON'T KNOW  | 23        | 0.57    | 64.01   |
| .R    | .R=REFUSED     | 5         | 0.12    | 64.13   |
| 0     | 0=NO           | 1,457     | 35.87   | 100.00  |

Variable Number: 196

N: 4062

Width: 8

Type: Num

Format: YESNO

Label: Someone Pressured to Use Services

Universe: (G52=01 and G53=01-05,07,08,d,r)

Question Text: Did anybody pressure {you/NAME} to use any services when {you/NAME}

did not want to?

| VALUE | VLABEL         | FREQUENCY | PERCENT | CUM_PCT |
|-------|----------------|-----------|---------|---------|
|       | .=LOGICAL SKIP | 2,607     | 64.18   | 64.18   |
| .D    | .D=DON'T KNOW  | 8         | 0.20    | 64.38   |
| .R    | .R=REFUSED     | 3         | 0.07    | 64.45   |
| 0     | 0=NO           | 1,346     | 33.14   | 97.59   |
| 1     | 1=YES          | 98        | 2.41    | 100.00  |

Variable Number: 197

N: 4062

Width: 8

Type: Num

Format: AGREE

Label: Being Pressured Was in Best Interest

Universe: (G52=01 and G54=01)

Question Text: Now that {you have/NAME has} used these services, listen to this statement

and tell me if you strongly agree, agree, disagree or strongly disagree. Being

pressured to use these services was in {my/NAME's} best interest.

| VALUE | VLABEL              | FREQUENCY | PERCENT | CUM_PCT |
|-------|---------------------|-----------|---------|---------|
|       | .=LOGICAL SKIP      | 3,964     | 97.59   | 97.59   |
| .D    | .D=DON'T KNOW       | 1         | 0.02    | 97.61   |
| 1     | 1=STRONGLY AGREE    | 31        | 0.76    | 98.38   |
| 2     | 2=AGREE             | 30        | 0.74    | 99.11   |
| 3     | 3=DISAGREE          | 21        | 0.52    | 99.63   |
| 4     | 4=STRONGLY DISAGREE | 15        | 0.37    | 100.00  |
|       |                     |           |         |         |

Variable Number: 198

N: 4062

Width: 8

Type: Num

Format: YESNO

Label: Contacted Someone to Get Info About Services

Universe: (All)

Question Text: Now I want to ask you about how easy it is to get information about services.

This includes both services {you/NAME} used and did not use.

Thinking only about 2014, did {you/NAME} or {your/his/her} representative contact anyone to try to get information about services to help {you/NAME}

work or live independently?

| VALUE | VLABEL        | FREQUENCY | PERCENT | CUM_PCT |
|-------|---------------|-----------|---------|---------|
| .D    | .D=DON'T KNOW | 66        | 1.62    | 1.62    |
| .R    | .R=REFUSED    | 6         | 0.15    | 1.77    |
| 0     | 0=NO          | 3,324     | 81.83   | 83.60   |
| 1     | 1=YES         | 666       | 16.40   | 100.00  |

Variable Number: 199

N: 4062

Width: 8

Type: Num

Format: HOWESY

Label: Ease of Getting Info About Services

Universe: (G58=01)

Question Text: In general, how easy was it for {you/NAME} or {your/his/her}

representative to get the information {you/they} wanted about these services?

Was it:

| VALUE | VLABEL            | FREQUENCY | PERCENT | CUM_PCT |
|-------|-------------------|-----------|---------|---------|
|       | .=LOGICAL SKIP    | 3,396     | 83.60   | 83.60   |
| .D    | .D=DON'T KNOW     | 14        | 0.34    | 83.95   |
| 1     | 1=VERY EASY       | 162       | 3.99    | 87.94   |
| 2     | 2=SOMEWHAT EASY   | 237       | 5.83    | 93.77   |
| 3     | 3=NOT VERY EASY   | 123       | 3.03    | 96.80   |
| 4     | 4=NOT AT ALL EASY | 130       | 3.20    | 100.00  |

Variable Number: 200

N: 4062

Width: 8

Type: Num

Format: YESNO

Label: Services Needed But Not Recvd

Universe: (All)

Question Text: In 2014, were there any services, equipment, or other supports that

{you/NAME} needed but did not receive that would have improved

{your/his/her} ability to work or live independently?

| VALUE | VLABEL        | FREQUENCY | PERCENT | CUM_PCT |
|-------|---------------|-----------|---------|---------|
| .D    | .D=DON'T KNOW | 90        | 2.22    | 2.22    |
| .R    | .R=REFUSED    | 2         | 0.05    | 2.26    |
| 0     | 0=NO          | 3,473     | 85.50   | 87.76   |
| 1     | 1=YES         | 497       | 12.24   | 100.00  |

Variable Number: 201

N: 4062

Width: 8

Type: Num

Format: UNBLSRVC

Label: Unable to Get services b/c Was Not Eligible or Request Refused

Universe: (G60=01)

Question Text: Unable to get services because {you were/NAME was} not eligible/request

refused.

User Note: Category created based on open-ended responses to G61 (why unable to get

services).

| VALUE | VLABEL                              | FREQUENCY | PERCENT | CUM_PCT |
|-------|-------------------------------------|-----------|---------|---------|
|       | .=LOGICAL SKIP                      | 3,565     | 87.76   | 87.76   |
| .D    | .D=DON'T KNOW                       | 24        | 0.59    | 88.36   |
| .R    | .R=REFUSED                          | 1         | 0.02    | 88.38   |
| 0     | 0=NO                                | 417       | 10.27   | 98.65   |
| 1     | 1=WASNT ELIGIBLE/REQUEST<br>REFUSED | 55        | 1.35    | 100.00  |

Variable Number: 202

N: 4062

Width: 8

Type: Num

Format: UNBLSRVC

Label: Unable to Get Services b/c Lack of Information/Did Not Know About

Universe: (G60=01)

Question Text: Unable to get services because {you/NAME} lacked information.

User Note: Category created based on open-ended responses to G61 (why unable to get

services).

| VALUE | VLABEL                | FREQUENCY | PERCENT | CUM_PCT |
|-------|-----------------------|-----------|---------|---------|
|       | .=LOGICAL SKIP        | 3,565     | 87.76   | 87.76   |
| .D    | .D=DON'T KNOW         | 24        | 0.59    | 88.36   |
| .R    | .R=REFUSED            | 1         | 0.02    | 88.38   |
| 0     | 0=NO                  | 370       | 9.11    | 97.49   |
| 2     | 2=LACK OF INFORMATION | 102       | 2.51    | 100.00  |

Variable Number: 203

N: 4062

Width: 8

Type: Num

Format: UNBLSRVC

Label: Unable to Get Services b/c Could Not Afford Services/Insurance Did Not

Cover

Universe: (G60=01)

Question Text: Unable to get services because {you/NAME} could not afford

services/insurance did not cover.

User Note: Category created based on open-ended responses to G61 (why unable to get

services).

| VALUE | VLABEL                      | FREQUENCY | PERCENT | CUM_PCT |
|-------|-----------------------------|-----------|---------|---------|
|       | .=LOGICAL SKIP              | 3,565     | 87.76   | 87.76   |
| .D    | .D=DON'T KNOW               | 24        | 0.59    | 88.36   |
| .R    | .R=REFUSED                  | 1         | 0.02    | 88.38   |
| 0     | 0=NO                        | 378       | 9.31    | 97.69   |
| 3     | 3=COULD NOT AFFORD SERVICES | 94        | 2.31    | 100.00  |

Variable Number: 204

N: 4062

Width: 8

Type: Num

Format: UNBLSRVC

Label: Unable to Get Services b/c Did Not Try to Get Services

Universe: (G60=01)

Question Text: Unable to get services because {you/NAME} did not try to get the services.

User Note: Category created based on open-ended responses to G61 (why unable to get

services).

| VALUE | VLABEL         | FREQUENCY | PERCENT | CUM_PCT |
|-------|----------------|-----------|---------|---------|
|       | .=LOGICAL SKIP | 3,565     | 87.76   | 87.76   |
| .D    | .D=DON'T KNOW  | 24        | 0.59    | 88.36   |
| .R    | .R=REFUSED     | 1         | 0.02    | 88.38   |
| 0     | 0=NO           | 460       | 11.32   | 99.70   |
| 4     | 4=DID NOT TRY  | 12        | 0.30    | 100.00  |

Variable Number: 205

N: 4062

Width: 8

Type: Num

Format: UNBLSRVC

Label: Unable to Get Services b/c Too Difficult or Confusing

Universe: (G60=01)

Question Text: Unable to get services because it was too difficult or confusing.

User Note: Category created based on open-ended responses to G61 (why unable to get

services).

| VALUE | VLABEL                    | FREQUENCY | PERCENT | CUM_PCT |
|-------|---------------------------|-----------|---------|---------|
|       | .=LOGICAL SKIP            | 3,565     | 87.76   | 87.76   |
| .D    | .D=DON'T KNOW             | 24        | 0.59    | 88.36   |
| .R    | .R=REFUSED                | 1         | 0.02    | 88.38   |
| 0     | 0=NO                      | 451       | 11.10   | 99.48   |
| 5     | 5=TOO DIFFICULT/CONFUSING | 21        | 0.52    | 100.00  |

Variable Number: 206

N: 4062

Width: 8

Type: Num

Format: UNBLSRVC

Label: Unable to Get Services b/c Problems With Services or Agency

Universe: (G60=01)

Question Text: Unable to get services because of problems with the service or agency.

User Note: Category created based on open-ended responses to G61 (why unable to get

services).

| VALUE | VLABEL                      | FREQUENCY | PERCENT | CUM_PCT |
|-------|-----------------------------|-----------|---------|---------|
|       | .=LOGICAL SKIP              | 3,565     | 87.76   | 87.76   |
| .D    | .D=DON'T KNOW               | 24        | 0.59    | 88.36   |
| .R    | .R=REFUSED                  | 1         | 0.02    | 88.38   |
| 0     | 0=NO                        | 408       | 10.04   | 98.42   |
| 6     | 6=PROBLEMS WITH SERVICES OR | 64        | 1.58    | 100.00  |
|       | AGENCY                      |           |         |         |

Variable Number: 207

N: 4062

Width: 8

Type: Num

Format: UNBLSRVC

Label: Unable to Get Services for Other Reasons

Universe: (G60=01)

Question Text: Unable to get services because of some other reason.

User Note: Category created based on open-ended responses to G61 (why unable to get

services).

| VALUE | VLABEL          | FREQUENCY | PERCENT | CUM_PCT |
|-------|-----------------|-----------|---------|---------|
|       | .=LOGICAL SKIP  | 3,565     | 87.76   | 87.76   |
| .D    | .D=DON'T KNOW   | 24        | 0.59    | 88.36   |
| .R    | .R=REFUSED      | 1         | 0.02    | 88.38   |
| 0     | 0=NO            | 348       | 8.57    | 96.95   |
| 7     | 7=OTHER REASONS | 124       | 3.05    | 100.00  |

Variable Name: R5 C EVRUSESVR

Variable Number: 208

N: 4062

Width: 8

Type: Num

Format: YESNO

Label: Ever Used State VR for Services

User Note: Indicates that sample member has received employment services or job

training from an State Vocational Rehabilitation Agency. Based on G9 and

G14.

Construct Specs: If G9 1-G9 10=1 or G14 1-G14 8=1, C EvrUseSVR=1. Else if any of

 $(G9_1-G9_10=d \text{ or } G14_1-G14_8=d) \text{ then } C\_EvrUseSVR=d.$  If any of  $(G9_1-G9_10=r \text{ or } G14_1-G14_8=r)$  and none are d, then  $C\_EvrUseSVR=r.$ 

Else C EvrUseSVR=0.

| VALUE | VLABEL        | FREQUENCY | PERCENT | CUM_PCT |
|-------|---------------|-----------|---------|---------|
| .D    | .D=DON'T KNOW | 29        | 0.71    | 0.71    |
| 0     | 0=NO          | 3,781     | 93.08   | 93.80   |
| 1     | 1=YES         | 252       | 6.20    | 100.00  |

Variable Name: R5\_C\_EVRUSEWEL

Variable Number: 209

N: 4062

Width: 8

Type: Num

Format: YESNO

Label: Ever Used State Welfare Services

User Note: Indicates that sample person has received employment services or job

training from a welfare agency. Based on G9 and G14.

Construct Specs: If G9\_1-G9\_10=2 or G14\_1-G14\_8=2, C\_EvrUSeWel=1. Else if any of

 $(G9_1-G9_10=d \text{ or } G14_1-G14_8=d) \text{ then } C_EvrUseWel=d. If any of } (G9_1-G9_10=r \text{ or } G14_1-G14_8=r) \text{ and none are } d, \text{ then } C_EvrUseWel=r. }$ 

Else C\_EvrUseWel=0.

| VALUE | VLABEL        | FREQUENCY | PERCENT | CUM_PCT |
|-------|---------------|-----------|---------|---------|
| .D    | .D=DON'T KNOW | 34        | 0.84    | 0.84    |
| 0     | 0=NO          | 4,019     | 98.94   | 99.78   |
| 1     | 1=YES         | 9         | 0.22    | 100.00  |

Variable Name: R5\_C\_EVRUSESMENH

Variable Number: 210

N: 4062

Width: 8

Type: Num

Format: YESNO

Label: Ever Used State Mental Health Services

User Note: Indicates that sample person has received employment services or job

training from a state mental health agency. Based on G9 and G14.

Construct Specs: If (G9\_1-G9\_10=3) or (G14\_1-G14\_8=3) or (G22=1) C\_EvrUseSMenH=1.

Else, if (G9\_1-G9\_10=d) or (G14\_1-G14\_8=d) or (G22=d),

 $C\_EvrUseSMenH=d. \ \ If \ (G9\_1-G9\_10=r) \ or \ (G14\_1-G14\_8=r) \ or \ (G22=r)$ 

and none are d, then C\_EvrUseSMenH=r. Else C\_EvrUseSMenH=0.

| VALUE | VLABEL        | FREQUENCY | PERCENT | CUM_PCT |
|-------|---------------|-----------|---------|---------|
| .D    | .D=DON'T KNOW | 45        | 1.11    | 1.11    |
| .R    | .R=REFUSED    | 1         | 0.02    | 1.13    |
| 0     | 0=NO          | 3,387     | 83.38   | 84.52   |
| 1     | 1=YES         | 629       | 15.48   | 100.00  |

Variable Name: R5\_C\_EVRUSEOSTAT

Variable Number: 211

N: 4062

Width: 8

Type: Num

Format: YESNO

Label: Ever Used Other State Services

User Note: Indicates that sample person has received employment services or job

training from another state agency. Based on G9 and G14.

Construct Specs: If (G9\_1-G9\_10=4 or 5) or (G14\_1-G9\_8=4 or 5), C\_EvrUSeOStat=1. If

any of (G9\_1-G9\_10=d or G14\_1-G14\_8=d), C\_EvrUseOStat=d. If any of (G9\_1-G9\_10=r or G14\_1-G14\_8=r) and none are d, then C\_EvrUseOStat=r.

Else C\_EvrUseOStat=0.

| VALUE | VLABEL        | FREQUENCY | PERCENT | CUM_PCT |
|-------|---------------|-----------|---------|---------|
| .D    | .D=DON'T KNOW | 32        | 0.79    | 0.79    |
| 0     | 0=NO          | 3,963     | 97.56   | 98.35   |
| 1     | 1=YES         | 67        | 1.65    | 100.00  |

Variable Name: R5\_C\_EVRUSEPRIV

Variable Number: 212

N: 4062

Width: 8

Type: Num

Format: YESNO

Label: Ever Used Private Business Services

User Note: Indicates that sample person has received employment services or job

training from a private business. Based on G7 and G13.

Construct Specs: If G7\_1-G7\_10=2 or G13\_1-G13\_8=2, C\_EvrUsePriv=1. Else if any of

(G7\_1-G7\_10=d or G13\_1-8=d), C\_EvrUsePriv=d. If any of (G7\_1-G7\_10=r or G13\_1-8=r), and none are d, C\_EvrUsePriv=d. Else

C\_EvrUsePriv=0.

| VALUE | VLABEL        | FREQUENCY | PERCENT | CUM_PCT |
|-------|---------------|-----------|---------|---------|
| .D    | .D=DON'T KNOW | 79        | 1.94    | 1.94    |
| 0     | 0=NO          | 3,841     | 94.56   | 96.50   |
| 1     | 1=YES         | 142       | 3.50    | 100.00  |

Variable Name: R5 C EVRUSEOTH

Variable Number: 213

N: 4062

Width: 8

Type: Num

Format: YESNO

Label: Ever Used Other Provider Type Services

User Note: Indicates that sample person has received employment services or job

training from an other non-state provider type. Based on G7 and G13.

Construct Specs: If G7\_1-G7\_10=3 or G13\_1-G13\_8=3, C\_EvrUseOth=1. Else, if any of

(G7 1-G7 10 d or G13 1-G13 8=d) then C EvrUseOth=d. If any of (G9 1-

G9\_10=r or G14\_1-G14\_8=r) and none=d, then C\_EvrUseOth=r. Else

C\_EvrUseOth=0.

| VALUE | VLABEL        | FREQUENCY | PERCENT | CUM_PCT |
|-------|---------------|-----------|---------|---------|
| .D    | .D=DON'T KNOW | 86        | 2.12    | 2.12    |
| 0     | 0=NO          | 3,886     | 95.67   | 97.78   |
| 1     | 1=YES         | 90        | 2.22    | 100.00  |

Variable Name: R5\_C\_EVRUSESCHOOL

Variable Number: 214

N: 4062

Width: 8

Type: Num

Format: YESNO

Label: Ever Used School Services

User Note: Indicates that sample person has received employment services or job

training from a school or university (Note that this category was created

based on responses to "some other type of place").

Construct Specs: If G7 1-G7 10=4 or G13 1-G13 8=4 or G18 1-G18 8=5,

C\_EvrUsedSchool=1. If G23=1, C\_EvrUsedSchool=1. If any of (G7\_1-G7\_10= d or G13\_1-G13\_8=d or G18\_1-G18\_8=d or G23=d) then

C EvrUseSchool=d. If any of (G7 1-G7 10=r or G13 1-G13 8=r or G18 1-

G18 8=r or G23=r) and none=d, then C EvrUseSchool=r. Else

C EvrUseSchool=0.

| VALUE | VLABEL        | FREQUENCY | PERCENT | CUM_PCT |
|-------|---------------|-----------|---------|---------|
| .D    | .D=DON'T KNOW | 91        | 2.24    | 2.24    |
| .R    | .R=REFUSED    | 3         | 0.07    | 2.31    |
| 0     | 0=NO          | 3,176     | 78.19   | 80.50   |
| 1     | 1=YES         | 792       | 19.50   | 100.00  |

Variable Name: R5\_C\_EVRUSEUNEMPLY

Variable Number: 215

N: 4062

Width: 8

Type: Num

Format: YESNO

Label: Ever Used Employ/ Unemploy Services

User Note: Indicates that sample person has received employment services or job

training from an unemployment agency (Note that this category was created

based on responses to "some other type of place").

Construct Specs: If G9 1-G9 8=6, EvrUsedUnemply=1. If G9 1-G9 8=d then

C\_EvrUseUnEmply=d. If G9\_1-G9\_10= r and none=d, then

 $C\_EvrUseUnEmply = r. \ Else \ C\_EvrUseUnEmply = 0.$ 

| VALUE | VLABEL        | FREQUENCY | PERCENT | CUM_PCT |
|-------|---------------|-----------|---------|---------|
| .D    | .D=DON'T KNOW | 81        | 1.99    | 1.99    |
| 0     | 0=NO          | 3,888     | 95.72   | 97.71   |
| 1     | 1=YES         | 93        | 2.29    | 100.00  |

Variable Name: R5\_C\_EVRUSECLINIC

Variable Number: 216

N: 4062

Width: 8

Type: Num

Format: YESNO

Label: Ever Used Clinic/Hospital/MD

User Note: Indicates that sample person has received medical services or therapy or

counseling from a clinic, hospital, or doctor's office. Based on responses to

G18 and G22.

Construct Specs: If G18 1-G18 8=1, 2, or 3 or G22 1-G22 8=2, 3, or 4, C EvrUsedClinic=1.

If any of (G18\_1-G18\_8= d or G22\_1-G22\_8=d) then C\_EvrUseClinic=d. If

any of  $(G18_1-G18_8=r \text{ or } G22_1-G22_8=r)$  and none=d, then

C\_EvrUseClinic=r. Else C\_EvrUseClinic=0.

| VALUE | VLABEL        | FREQUENCY | PERCENT | CUM_PCT |
|-------|---------------|-----------|---------|---------|
| .D    | .D=DON'T KNOW | 23        | 0.57    | 0.57    |
| .R    | .R=REFUSED    | 2         | 0.05    | 0.62    |
| 0     | 0=NO          | 2,685     | 66.10   | 66.72   |
| 1     | 1=YES         | 1,352     | 33.28   | 100.00  |

Variable Name: R5\_C\_EVRUSEREHAB

Variable Number: 217

N: 4062

Width: 8

Type: Num

Format: YESNO

Label: Ever Used Rehab Center

User Note: Indicates that sample person has received medical services or therapy or

counseling from a rehabilitation center (note this category was created based

on responses to "some other type of place" at G18 and G22).

Construct Specs: If G18 1-G18 8=10 or G22 1-G22 8=7, C EvrUsedRehab=1. If any of

(G18\_1-G18\_8= d or G22\_1-G22\_8=d) then C\_EvrUseRehab=d. If any of (G18\_1-G18\_8=r or G22\_1-G22\_8=r) and none=d, then C\_EvrUseRehab=r.

Else C EvrUseRehab=0.

| VALUE | VLABEL        | FREQUENCY | PERCENT | CUM_PCT |
|-------|---------------|-----------|---------|---------|
| .D    | .D=DON'T KNOW | 39        | 0.96    | 0.96    |
| .R    | .R=REFUSED    | 2         | 0.05    | 1.01    |
| 0     | 0=NO          | 3,872     | 95.32   | 96.33   |
| 1     | 1=YES         | 149       | 3.67    | 100.00  |

Variable Name: R5\_C\_EVRUSEOTHMED

Variable Number: 218

N: 4062

Width: 8

Type: Num

Format: YESNO

Label: Ever used Other Medical/Mental Health Provider

User Note: Indicates that sample person received medical services or therapy or

counseling from some other source. Based on response to G18 and G22 (includes categories added during back-coding responses to "other type of

place").

Construct Specs: If G18\_1-G18\_8=4, 6, 7, 8, 9, 11 or G22\_1-G22\_8=5, 6, 8

C\_EvrUsedOthMed=1. If any of (G18\_1-G18\_8= d or G22\_1-G22\_8=d) then C\_EvrUseOthMed=d. If any of (G18\_1-G18\_8=r or G22\_1-G22\_8=r)

and none=d, then C EvrUseOthMed=r. Else C EvrUseOthMed=0.

| VALUE | VLABEL        | FREQUENCY | PERCENT | CUM_PCT |
|-------|---------------|-----------|---------|---------|
| .D    | .D=DON'T KNOW | 32        | 0.79    | 0.79    |
| .R    | .R=REFUSED    | 2         | 0.05    | 0.84    |
| 0     | 0=NO          | 3,675     | 90.47   | 91.31   |
| 1     | 1=YES         | 353       | 8.69    | 100.00  |

Variable Name: R5\_C\_EMPPROVUNKWN

Variable Number: 219

N: 4062

Width: 8

Type: Num

Format: YESNO

Label: Employment/Training Provider Type Unknown

User Note: Indicates that the type of provider was unknown for sample members

receiving employment services, including training to learn new skills.

Construct Specs: If G7 or G9=d or r for all providers given at G2 (G2 1 Provider-

G2\_10\_Provider) or G13 or G14=d or r for all providers given at G11 (G11\_1\_Provider-G11\_8\_Provider), C\_EmpProvUnkwn=1. Else

C\_EmpProvUnkwn=0.

| VALUE | VLABEL | FREQUENCY | PERCENT | CUM_PCT |
|-------|--------|-----------|---------|---------|
| 0     | 0=NO   | 3,944     | 97.10   | 97.10   |
| 1     | 1=YES  | 118       | 2.90    | 100.00  |

Variable Name: R5\_C\_MEDPROVUNKWN

Variable Number: 220

N: 4062

Width: 8

Type: Num

Format: YESNO

Label: Medical/Mental Health Provider Type Unknown

User Note: Indicates that the type of provider was unknown for sample members

receiving medical services or therapy or counseling.

Construct Specs: If G18 =d or r for all providers given at G18 (G18 1 Provider-

G18\_8\_Provider) or G22=d or r for all providers given at G20 (G22\_1\_Provider-G22\_8\_Provider), C\_MedProvUnkwn=1). Else

 $C\_MedProvUnkwn=0.$ 

| VALUE | VLABEL | FREQUENCY | PERCENT | CUM_PCT |
|-------|--------|-----------|---------|---------|
| 0     | 0=NO   | 4,020     | 98.97   | 98.97   |
| 1     | 1=YES  | 42        | 1.03    | 100.00  |

Variable Name: R5\_C\_EVRUSEDSERV

Variable Number: 221

N: 4062

Width: 8

Type: Num

Format: YESNO

Label: Ever Used Any Service

User Note: Indicates that sample member has used one or more of the services indicated

at G1, G10, G15, and G19.

Construct Specs: If G1 or G10 or G15 or G19=1, C EvrUsedServ=1. Else, if G1 or G10 or

G15 or G19=d, C EvrUsedServ=d. If any of G1, G10, G15, or G19=r and

none are d, then C\_EvrUsedServ=r. Else C\_EvrUsedServ=0.

| VALUE | VLABEL        | FREQUENCY | PERCENT | CUM_PCT |
|-------|---------------|-----------|---------|---------|
| .D    | .D=DON'T KNOW | 61        | 1.50    | 1.50    |
| .R    | .R=REFUSED    | 13        | 0.32    | 1.82    |
| 0     | 0=NO          | 1,767     | 43.50   | 45.32   |
| 1     | 1=YES         | 2,221     | 54.68   | 100.00  |

Variable Name: R5\_C\_EVRUSEEMPLOY

Variable Number: 222

N: 4062

Width: 8

Type: Num

Format: YESNO

Label: Ever Used Employment Services

User Note: Indicates that sample person has used employment services from any

provider. Based on G1, G36 h, G36 I, or G36 k.

Construct Specs: If (G1=1) or (G10=1) or any (G36\_h\_1-G36\_h\_34=1 or G36\_i\_1-

G36\_i\_34=1 or G36\_j\_1-

G36\_j\_34=1 or G36\_k\_1-G36\_k\_34=1 or G36\_1\_1-G36\_1\_34=1),

C\_EvrUseEmploy=1. Else if (G1=d) or (G10=d) or any G36\_h\_1-G36\_h\_34 or G36\_i\_1-G36\_i\_34 or G36\_j\_1-G36\_j\_44 or G36\_k\_1-G36\_k\_34 or G36\_l\_1-G36\_l\_34=d), C\_EvrUseEmploy=d. If (G1=r) or (G10=r) or any of

G36\_h\_1-G36\_h-34 or G36\_i\_1-G36\_i\_34 or G36\_i\_34 or G36\_j\_1-G36\_j\_34 or G36\_k\_1-G36\_k\_34 or G36\_l\_1-G36\_l\_34=r and none are d,

C EvrUseEmploy=r. Else, C EvrUseEmploy=0.

| VALUE | VLABEL        | FREQUENCY | PERCENT | CUM_PCT |
|-------|---------------|-----------|---------|---------|
| .D    | .D=DON'T KNOW | 52        | 1.28    | 1.28    |
| .R    | .R=REFUSED    | 3         | 0.07    | 1.35    |
| 0     | 0=NO          | 3,212     | 79.07   | 80.43   |
| 1     | 1=YES         | 795       | 19.57   | 100.00  |

Min:

Max:

Variable Name: R5 C NUMPROV2014 PUB Variable Number: 223 N: 4062 Width: 8 Type: Num Format: NUM2004PUB Label: Number Providers Used in 2014 (Public) User Note: Number of providers sample person used for employment related services in 2014. Based on count of de-duplicated providers from list at G32, G33, and G35. Top coded at 4 for PUF. Construct Specs: If C\_NumProvEvUsed=0, d, or r, C\_NumProv2014=C\_NumProvEvUsed. Else, if C NumProvEvUsed = or > 1, C NumProv2014= Number providers from de-duplicated G32 list (G32ProviderName 1-G32ProviderName 34) where (G33 x=2 or G35 x=1) for each provider on G32 list. Eligible: 4062 Missing: 74 Base N: 3,988 Mean: 0.568 Standard Deviation: 0.898 Median: 0.00

0.00

4.00

Max:

| Variable Name:      | R5_C_NUMPROVEVUSED_PUB  |
|---------------------|---|
| Variable Number:    | 224   |
| N:                  | 4062  |
| Width:              | 8   |
| Type:               | Num   |
| Format:             | NUMEVRPUB   |
| Label:              | Number Providers Ever Used (Public)   |
| User Note:          | Top coded at 6 for PUF.   |
| Construct Specs:    | C_NumProvEvUsed=0. If G1=1 or G10=1 or G15=1 or G19=1 or G23=1, C_NumProvEvUsed=count of providers from de-duplicated list at G32 (G32ProviderName_1-G32ProviderName_34).  Else if G1=d or r or G10=d or r or G15= d or r or G19= d or G23= d or r, C_NumProvEvUsed=d or r. |
| Eligible:           | 4062  |
| Missing:            | 74  |
| Base N:             | 3,988   |
| Mean:               | 1.200   |
| Standard Deviation: | 1.514   |
| Median:             | 1.00  |
| Min:                | 0.00  |

6.00

Variable Name: R5 C USESVR2014

Variable Number: 225

N: 4062

Width: 8

Type: Num

Format: YESNO

Label: Used State VR for Services in 2014

User Note: Used services from an SVR in 2014.

Construct Specs: If (G9\_1-G9\_10=1 and corresponding position (G33\_x=2 or G35\_x=1)),

C\_UseSVR2014=1 OR IF (G14\_1-G14\_8=1 and (G33\_x=2 or G35\_x=1)), C\_UseSVR2014=1. Else if any corresponding G9, G14, G33, or G35=d or combo of d and r, then C\_UseSVR2014=d. Else if corresponding G9, G14,

G33, or G35=r, C\_UseSVR2014=r. Otherwise, C\_UseSVR2014=0.

| VALUE | VLABEL        | FREQUENCY | PERCENT | CUM_PCT |
|-------|---------------|-----------|---------|---------|
| .D    | .D=DON'T KNOW | 30        | 0.74    | 0.74    |
| 0     | 0=NO          | 3,954     | 97.34   | 98.08   |
| 1     | 1=YES         | 78        | 1.92    | 100.00  |

Variable Name: R5 C USEWEL2014

Variable Number: 226

N: 4062

Width: 8

Type: Num

Format: YESNO

Label: Used State Welfare Services in 2014

User Note: Used services from a welfare agency in 2014.

Construct Specs: If G9\_1-G9\_10=2 and corresponding position (G33\_x=2 or G35\_x=1)),

C\_UseWel2014=1 OR IF G14\_1-G14\_8=2, and (G33\_x=2 or G35\_x=1)), C\_UseWel2014=1. Else if any corresponding G9, G14, G33, or G35=d or combo of d and r, then C\_UseWel2014=d. Else if corresponding G9, G14,

G33, or G35=r, C\_UseWel2014=r. Otherwise, C\_UseWel2014=0.

| VALUE | VLABEL        | FREQUENCY | PERCENT | CUM_PCT |
|-------|---------------|-----------|---------|---------|
| .D    | .D=DON'T KNOW | 34        | 0.84    | 0.84    |
| 0     | 0=NO          | 4,025     | 99.09   | 99.93   |
| 1     | 1=YES         | 3         | 0.07    | 100.00  |

Variable Name: R5\_C\_USESMENH2014

Variable Number: 227

N: 4062

Width: 8

Type: Num

Format: YESNO

Label: Used State Mental Health Services in 2014

User Note: Used services from a state mental health provider in 2014.

Construct Specs: If G9\_1-G9\_10=3 and corresponding position (G33\_x=2 or G35\_x=1)),

C\_UseSMenH2014=1 OR IF (G14\_1-G14\_8=3 AND (G33\_x=2 or

G35\_x=1)) C\_UseSMenH2014=1 OR IF (G22\_1-G22\_8=1 AND (G33\_x=2 or G35\_x=1)), C\_UseSMenH2014=1. Else if any corresponding G9, G14, G33, or G35=d or combo of d and r, then C\_UseSMenH2014=r. Otherwise,

C UseSMenH2014=0.

| VALUE | VLABEL        | FREQUENCY | PERCENT | CUM_PCT |
|-------|---------------|-----------|---------|---------|
| .D    | .D=DON'T KNOW | 46        | 1.13    | 1.13    |
| .R    | .R=REFUSED    | 1         | 0.02    | 1.16    |
| 0     | 0=NO          | 3,676     | 90.50   | 91.65   |
| 1     | 1=YES         | 339       | 8.35    | 100.00  |

Variable Name: R5\_C\_USEOTHST2014

Variable Number: 228

N: 4062

Width: 8

Type: Num

Format: YESNO

Label: Used Other State Provider Services in 2014

User Note: Used services from an other state agency in 2014.

Construct Specs: If (G9\_1-G9\_10=4 or 5) and corresponding position (G33\_x=2 or G35\_x=1))

C\_UseOthSt2014=1 OR IF (G14\_1-G9\_8=4 or 5) and (G33\_x=2 or

G35 x=1), C UseOthSt2014=1. If any

corresponding G9, G14, G22, G33, G35 =d or combo of d and r then

C\_UseOthSt2014=d. Else if G9, G14, G22, G33, G35 =r then

C UseOthSt2014=r. Otherwise, C UseOthSt2014=0.

| VALUE | VLABEL        | FREQUENCY | PERCENT | CUM_PCT |
|-------|---------------|-----------|---------|---------|
| .D    | .D=DON'T KNOW | 32        | 0.79    | 0.79    |
| .R    | .R=REFUSED    | 1         | 0.02    | 0.81    |
| 0     | 0=NO          | 4,003     | 98.55   | 99.36   |
| 1     | 1=YES         | 26        | 0.64    | 100.00  |

Variable Name: R5 C USEPRIV2014

Variable Number: 229

N: 4062

Width: 8

Type: Num

Format: YESNO

Label: Used Private Business Services in 2014

User Note: Used services from a private business in 2014.

Construct Specs: If G7\_1-G7\_10=2 and corresponding position (G33\_x=2 or G35\_x=1)),

C\_UsePriv2014=1 OR IF G13\_1-G13\_8=2 and (G33\_x=2 or G35\_x=1)), C\_UsePriv2014=1. If any corresponding G7, G13, G22, G33, G35 =d or combo of d and r then C\_UsePriv2014=d. Else if G7, G13, G22, G33, G35 =r

then C\_UsePriv2014=r. Otherwise, C\_UsePriv2014=0.

| VALUE | VLABEL        | FREQUENCY | PERCENT | CUM_PCT |
|-------|---------------|-----------|---------|---------|
| .D    | .D=DON'T KNOW | 79        | 1.94    | 1.94    |
| 0     | 0=NO          | 3,927     | 96.68   | 98.62   |
| 1     | 1=YES         | 56        | 1.38    | 100.00  |

Variable Name: R5\_C\_USEOTHNONST2014

Variable Number: 230

N: 4062

Width: 8

Type: Num

Format: YESNO

Label: Used Other Non-State Services in 2014

User Note: Used services from an other non-state agency in 2014.

Construct Specs: If G7\_1-G7\_10=3 and corresponding position (G33\_x=2 or G35\_x=1)),

C\_UseOthNonSt2014=1 OR IF G13\_1-G13\_8=3 and (G33\_x=2 or

G35\_x=1)), C\_UseOthNonSt2014=1. If any corresponding G7, G13, G22, G33, G35 =d or combo of d and r then C\_UseOthNonSt2014=d. Elseif G7,

G13, G22, G33, G35 =r then C\_UseOthNonSt2014=r. Otherwise,

C UseOthNonSt2014=0.

| VALUE | VLABEL        | FREQUENCY | PERCENT | CUM_PCT |
|-------|---------------|-----------|---------|---------|
| .D    | .D=DON'T KNOW | 86        | 2.12    | 2.12    |
| 0     | 0=NO          | 3,944     | 97.10   | 99.21   |
| 1     | 1=YES         | 32        | 0.79    | 100.00  |

Variable Name: R5\_C\_USESCHOOL2014

Variable Number: 231

N: 4062

Width: 8

Type: Num

Format: YESNO

Label: Used School in 2014

User Note: Used services from a school or college in 2014.

Construct Specs: If (G7\_1-G7\_10=4 and corresponding position (G33\_x=2 or G35\_x=1)),

C\_UsedSchool2014=1 OR IF G13\_1-G13\_8=4 and corresponding position (G33\_x=2 or G35\_x=1)), C\_UsedSchool2014=1 OR IF G18\_1-G18\_8=5), and corresponding position (G33\_x=2 or G35\_x=1)), C\_UsedSchool2014=1. If any corresponding G7, G13, G18, G22, G33, G35 =d or combo of d and r

then C UseUnemp2014=d. Else if G7, G13, G18, G33, G35 =r then

C UseUnemp2014=r. Else C UseSchool2014=0.

| VALUE | VLABEL        | FREQUENCY | PERCENT | CUM_PCT |
|-------|---------------|-----------|---------|---------|
| .D    | .D=DON'T KNOW | 94        | 2.31    | 2.31    |
| .R    | .R=REFUSED    | 3         | 0.07    | 2.39    |
| 0     | 0=NO          | 3,899     | 95.99   | 98.38   |
| 1     | 1=YES         | 66        | 1.62    | 100.00  |

Variable Name: R5\_C\_USEUNEMP2014

Variable Number: 232

N: 4062

Width: 8

Type: Num

Format: YESNO

Label: Used Unemployment Services in 2014

User Note: Used services from an employment/unemployment office in 2014.

Construct Specs: If G9\_1-G9\_8=1 and corresponding position (G33\_x=2 or G35\_x=1)),

C\_UseUnemp2014=1. If any corresponding G9, G22, G33, G35 =d or combo of d and r then C UseUnemp2014=d. Else if G9, G22, G33, G35 =r

then C\_UseUnemp2014=r. Else, C\_UseUnemp2014=0.

| VALUE | VLABEL        | FREQUENCY | PERCENT | CUM_PCT |
|-------|---------------|-----------|---------|---------|
| .D    | .D=DON'T KNOW | 82        | 2.02    | 2.02    |
| 0     | 0=NO          | 3,951     | 97.27   | 99.29   |
| 1     | 1=YES         | 29        | 0.71    | 100.00  |

Variable Name: R5\_C\_USECLINIC2014

Variable Number: 233

N: 4062

Width: 8

Type: Num

Format: YESNO

Label: Used Clinic/Hospital/MD in 2014

User Note: Used services from a clinic/hospital/MD office in 2014.

Construct Specs: If (G18\_1=1, 2, or 3) and corresponding position (G33\_x=2 or G35\_x=1)),

C\_UseClinic2014=1 OR IF (G22\_1-G22\_8=2, 3, or 4), and (G33\_x=2 or G35\_x=1)), C\_UseClinic2014=1. If any corresponding G18, G22, G33, G35 =d or combo of d and r then C\_UseClinic2014=d. Else if G18, G33, G35 =r

then C\_UseClinic2014=r. Else C\_UseClinic2014=0.

| VALUE | VLABEL        | FREQUENCY | PERCENT | CUM_PCT |
|-------|---------------|-----------|---------|---------|
| .D    | .D=DON'T KNOW | 28        | 0.69    | 0.69    |
| .R    | .R=REFUSED    | 3         | 0.07    | 0.76    |
| 0     | 0=NO          | 3,127     | 76.98   | 77.74   |
| 1     | 1=YES         | 904       | 22.26   | 100.00  |

Variable Name: R5\_C\_USEREHAB2014

Variable Number: 234

N: 4062

Width: 8

Type: Num

Format: YESNO

Label: Used Rehab Center in 2014

User Note: Used services from a rehab center in 2014.

Construct Specs: If (G18\_1-G18\_8=10 and corresponding position (G33\_x=2 or G35\_x=1)),

C\_UsedRehab2014=1 OR IF (G22\_1-G22\_8=7) and (G33\_x=2 or

G35\_x=1)), C\_UsedRehab2014=1. If any corresponding G18, G22, G33, G35 =d or combo of d and r then C\_UsedRehab2014=d. Else if G18, G33,

G35 =r then C\_UsedRehab2014=r. Else C\_UseRehab2014=0.

| VALUE | VLABEL        | FREQUENCY | PERCENT | CUM_PCT |
|-------|---------------|-----------|---------|---------|
| .D    | .D=DON'T KNOW | 40        | 0.98    | 0.98    |
| .R    | .R=REFUSED    | 2         | 0.05    | 1.03    |
| 0     | 0=NO          | 3,955     | 97.37   | 98.40   |
| 1     | 1=YES         | 65        | 1.60    | 100.00  |

Variable Name: R5\_C\_USEOTHMED2014

Variable Number: 235

N: 4062

Width: 8

Type: Num

Format: YESNO

Label: Used other Medical/Mental Health Provider in 2014

User Note: Used services from an other medical or mental health provider in 2014.

Construct Specs: If (G18\_1-G18\_8=4, 6, 7, 8, 9, 11)) and corresponding position (G33\_x=2 or

G35\_x=1)), C\_UsedOthMed2014=1 OR IF (G22\_1-G22\_8=5, 6, or 8)), and (G33\_x=2 or G35\_x=1)),C\_UsedOthMed2014=1. If any corresponding G18, G22, G33, G35 =d or combo of d and r then C\_UsedOthMed2014=d. Else if G18, G33, G35 =r then C\_UsedOthMed2014=r. Else C\_UseOthMed2014=0.

| VALUE | VLABEL        | FREQUENCY | PERCENT | CUM_PCT |
|-------|---------------|-----------|---------|---------|
| .D    | .D=DON'T KNOW | 34        | 0.84    | 0.84    |
| .R    | .R=REFUSED    | 2         | 0.05    | 0.89    |
| 0     | 0=NO          | 3,849     | 94.76   | 95.64   |
| 1     | 1=YES         | 177       | 4.36    | 100.00  |

Variable Name: R5\_C\_EMPUNKWN2014

Variable Number: 236

N: 4062

Width: 8

Type: Num

Format: YESNO

Label: Unknown Employment/Training Provider in 2014

User Note: Indicates that the 2014 provider was unknown for sample members receiving

employment services, including training to learn new skills.

Construct Specs: If (G7 1-G7 10=d or r) and corresponding position (G33 x=2 or G35 x=1)),

C\_EmpUnkwn2014=1 OR IF (G9\_1-G9\_8=d or r) and (G33\_x=2 or

G35\_x=1)), C\_EmpUnkwn2014=1 OR IF (G13\_1-G13\_8 and (G33\_x=2 or G35\_x=1)) OF IF (G14\_1-G14\_8=d or r) and (G33\_x=2 or G35\_x=1) THEN

C EmpUnkwn2014=1. Else C EmpUnkwn2014=0.

| VALUE | VLABEL | FREQUENCY | PERCENT | CUM_PCT |
|-------|--------|-----------|---------|---------|
| 0     | 0=NO   | 4,026     | 99.11   | 99.11   |
| 1     | 1=YES  | 36        | 0.89    | 100.00  |

Variable Name: R5\_C\_MEDUNKWN2014

Variable Number: 237

N: 4062

Width: 8

Type: Num

Format: YESNO

Label: Unknown Medical/Mental Health Provider in 2014

User Note: Indicates that the 2014 provider was unknown for sample members receiving

medical services or therapy or counseling.

Construct Specs: If (G18 1-G18 8=d or r) and corresponding position (G33 x=2 or

G35 x=1)) THEN C MedUnkwn2014 OR IF or G22 1-G22 8=d or r) AND

(G33\_x=2 or G35\_x=1)) THEN C\_MedUnkwn2014=1. Else

 $C\_MedProvUnkwn=0.$ 

| VALUE | VLABEL | FREQUENCY | PERCENT | CUM_PCT |
|-------|--------|-----------|---------|---------|
| 0     | 0=NO   | 4,046     | 99.61   | 99.61   |
| 1     | 1=YES  | 16        | 0.39    | 100.00  |

Variable Name: R5\_C\_SERVUSE2014

Variable Number: 238

N: 4062

Width: 8

Type: Num

Format: YESNO

Label: Used Services in 2014

User Note: Used employment related supports and services in 2014.

Construct Specs: If (G33\_1=2 or G35\_1=1) for any provider on de-duped G32 list

(G32ProviderName\_1-G32ProviderName\_34), C\_ServUse2014. Else, if (G33\_1 and G35\_1=d or r for all providers), C\_ServUse2014 = d. Else, if

(G33\_1 and G35\_1=r for all providers), C\_ServUse2014 = r.

| VALUE | VLABEL        | FREQUENCY | PERCENT | CUM_PCT |
|-------|---------------|-----------|---------|---------|
| .D    | .D=DON'T KNOW | 61        | 1.50    | 1.50    |
| .R    | .R=REFUSED    | 13        | 0.32    | 1.82    |
| 0     | 0=NO          | 2,503     | 61.62   | 63.44   |
| 1     | 1=YES         | 1,485     | 36.56   | 100.00  |

Variable Name: R5\_C\_PHYTH2014

Variable Number: 239

N: 4062

Width: 8

Type: Num

Format: YESNO

Label: Received Physical Therapy in 2014

User Note: Indicates received physical therapy from any provider in 2014.

Construct Specs: If any G36\_a\_1-G36\_a\_34=1, C\_PhyTh2014=1. Else, if G36\_a\_1-

G36\_a\_34=d, C\_PhyTh2014=d. If G36\_a\_1-G36\_a\_34=r and none are d,

C\_PhyTh2014=r.

| VALUE | VLABEL         | FREQUENCY | PERCENT | CUM_PCT |
|-------|----------------|-----------|---------|---------|
|       | .=LOGICAL SKIP | 3,717     | 91.51   | 91.51   |
| .D    | .D=DON'T KNOW  | 9         | 0.22    | 91.73   |
| 1     | 1=YES          | 336       | 8.27    | 100.00  |

Variable Name: R5\_C\_OCCTHER2014

Variable Number: 240

N: 4062

Width: 8

Type: Num

Format: YESNO

Label: Received Occupational Therapy in 2014

User Note: Indicates received occupational therapy from any provider in 2014.

Construct Specs: If any G36\_b\_1-G36\_b\_34=1, C\_OccTher2014=1. Else, if G36\_b\_1-

G36\_b\_34=d, C\_OccTher2014=d. If G36\_b\_1-G36\_b\_34=r and none are d,

C\_OccTher2014=r.

| VALUE | VLABEL         | FREQUENCY | PERCENT | CUM_PCT |
|-------|----------------|-----------|---------|---------|
|       | .=LOGICAL SKIP | 3,790     | 93.30   | 93.30   |
| .D    | .D=DON'T KNOW  | 12        | 0.30    | 93.60   |
| 1     | 1=YES          | 260       | 6.40    | 100.00  |

Variable Name: R5\_C\_SPCHTHER2014

Variable Number: 241

N: 4062

Width: 8

Type: Num

Format: YESNO

Label: Received Speech Therapy in 2014

User Note: Indicates received speech therapy from any provider in 2014.

Construct Specs: If any G36\_c\_1-G36\_c\_34=1, C\_SpchTher2014=1. Else, if G36\_c\_1-

 $G36\_c\_34=d,\,C\_SpchTher2014=d.\ \ If\ G36\_c\_1-G36\_c\_34=r\ and\ none\ are\ d,$ 

C\_SpchTher2014=r.

| VALUE | VLABEL         | FREQUENCY | PERCENT | CUM_PCT |
|-------|----------------|-----------|---------|---------|
|       | .=LOGICAL SKIP | 3,969     | 97.71   | 97.71   |
| .D    | .D=DON'T KNOW  | 4         | 0.10    | 97.81   |
| 1     | 1=YES          | 89        | 2.19    | 100.00  |

Variable Name: R5\_C\_MEDPROC2014

Variable Number: 242

N: 4062

Width: 8

Type: Num

Format: YESNO

Label: Received Medical Procedure in 2014

User Note: Indicates received medical procedure from any provider in 2014.

Construct Specs: If any G36\_d\_1-G36\_d\_34=1, C\_MedProc2014=1. Else, if G36\_d\_1-

G36\_d\_34=d, C\_MedProc2014=d. If G36\_d\_1-G36\_d\_34=r and none are d,

C\_MedProc2014=r.

| VALUE | VLABEL         | FREQUENCY | PERCENT | CUM_PCT |
|-------|----------------|-----------|---------|---------|
|       | .=LOGICAL SKIP | 3,092     | 76.12   | 76.12   |
| .D    | .D=DON'T KNOW  | 14        | 0.34    | 76.46   |
| .R    | .R=REFUSED     | 1         | 0.02    | 76.49   |
| 1     | 1=YES          | 955       | 23.51   | 100.00  |

Variable Name: R5\_C\_EQUIP2014

Variable Number: 243

N: 4062

Width: 8

Type: Num

Format: YESNO

Label: Received Special Equipment in 2014

User Note: Indicates received special equipment or devices from any provider in 2014.

Construct Specs: If any G36\_e\_1-G36\_e\_34=1, C\_Equip2014=1. Else, if G36\_e\_1-

G36\_e\_34=d, C\_Equip2014=d. If G36\_e\_1-G36\_e\_34=r and none are d,

C\_Equip2014=r.

| VALUE | VLABEL         | FREQUENCY | PERCENT | CUM_PCT |
|-------|----------------|-----------|---------|---------|
|       | .=LOGICAL SKIP | 3,717     | 91.51   | 91.51   |
| .D    | .D=DON'T KNOW  | 7         | 0.17    | 91.68   |
| 1     | 1=YES          | 338       | 8.32    | 100.00  |

Variable Name: R5\_C\_COUN2014

Variable Number: 244

N: 4062

Width: 8

Type: Num

Format: YESNO

Label: Received Counseling in 2014

User Note: Indicates received counseling from any provider in 2014.

Construct Specs: If any G36\_f\_1-G36\_f\_34=1, C\_Coun2014=1. Else, if G36\_f\_1-

G36\_f\_34=d, C\_Coun2014=d. If G36\_f\_1-G36\_f\_34=r and none are d,

C\_Coun=r.

| VALUE | VLABEL         | FREQUENCY | PERCENT | CUM_PCT |
|-------|----------------|-----------|---------|---------|
|       | .=LOGICAL SKIP | 3,062     | 75.38   | 75.38   |
| .D    | .D=DON'T KNOW  | 8         | 0.20    | 75.58   |
| 1     | 1=YES          | 992       | 24.42   | 100.00  |

Variable Name: R5\_C\_GRPTH2014

Variable Number: 245

N: 4062

Width: 8

Type: Num

Format: YESNO

Label: Received Group Therapy in 2014

User Note: Indicates received group therapy from any provider in 2014.

Construct Specs: If any G36\_g\_1-G36\_g\_34=1, C\_GrpTh2014=1. Else, if G36\_g\_1-

G36\_g\_34=d, C\_GrpTh2014=d. If G36\_g\_1-G36\_g\_34=r and none are d,

C\_GrpTh2014=r.

| VALUE | VLABEL         | FREQUENCY | PERCENT | CUM_PCT |
|-------|----------------|-----------|---------|---------|
|       | .=LOGICAL SKIP | 3,698     | 91.04   | 91.04   |
| .D    | .D=DON'T KNOW  | 13        | 0.32    | 91.36   |
| 1     | 1=YES          | 351       | 8.64    | 100.00  |

Variable Name: R5\_C\_WRKAS2014

Variable Number: 246

N: 4062

Width: 8

Type: Num

Format: YESNO

Label: Received Work Assessment in 2014

User Note: Indicates received work assessment from any provider in 2014.

Construct Specs: If any G36\_h\_1-G36\_h\_34=1, C\_WrkAs2014=1. Else, if G36\_h\_1-

 $G36_h_34=d$ ,  $C_WrkAs2014=d$ . If  $G36_h_1-G36_h_34=r$  and none are d,

C\_WrkAs2014=r.

| VALUE | VLABEL         | FREQUENCY | PERCENT | CUM_PCT |
|-------|----------------|-----------|---------|---------|
|       | .=LOGICAL SKIP | 3,725     | 91.70   | 91.70   |
| .D    | .D=DON'T KNOW  | 33        | 0.81    | 92.52   |
| .R    | .R=REFUSED     | 1         | 0.02    | 92.54   |
| 1     | 1=YES          | 303       | 7.46    | 100.00  |

Variable Name: R5\_C\_FINDJOB2014

Variable Number: 247

N: 4062

Width: 8

Type: Num

Format: YESNO

Label: Received Help Finding Job in 2014

User Note: Indicates received help to find a job from any provider in 2014.

Construct Specs: If any G36\_i\_1-G36\_i\_34=1, C\_FindJob2014=1. Else, if G36\_i\_1-

G36\_i\_34=d, C\_FindJob2014=d. If G36\_i\_1-G36\_i\_34=r and none are d,

C FindJob2014=r.

| VALUE | VLABEL         | FREQUENCY | PERCENT | CUM_PCT |
|-------|----------------|-----------|---------|---------|
|       | .=LOGICAL SKIP | 3,801     | 93.57   | 93.57   |
| .D    | .D=DON'T KNOW  | 3         | 0.07    | 93.65   |
| 1     | 1=YES          | 258       | 6.35    | 100.00  |

Variable Name: R5\_C\_JOBTRN2014

Variable Number: 248

N: 4062

Width: 8

Type: Num

Format: YESNO

Label: Received Job Training in 2014

User Note: Indicates received training to learn a new job or skill from any provider in

2014.

Construct Specs: If any G36\_j\_1-G36\_j\_34=1, C\_JobTrn2014=1. Else, if G36\_j\_1-

G36\_j\_34=d, C\_JobTrn2014=d. If G36\_j\_1-G36\_j\_34=r and none are d,

C\_JobTrnn2014=r.

| VALUE | VLABEL         | FREQUENCY | PERCENT | CUM_PCT |
|-------|----------------|-----------|---------|---------|
|       | .=LOGICAL SKIP | 3,852     | 94.83   | 94.83   |
| .D    | .D=DON'T KNOW  | 4         | 0.10    | 94.93   |
| 1     | 1=YES          | 206       | 5.07    | 100.00  |

Variable Name: R5\_C\_JOBMOD2014

Variable Number: 249

N: 4062

Width: 8

Type: Num

Format: YESNO

Label: Received Advice for Modifying Job in 2014

User Note: Indicates received advice about modifying job from any provider in 2014.

Construct Specs: If any G36\_k\_1-G36\_k\_34=1, C\_JobMod2014=1. Else, if G36\_k\_1-

G36\_k\_34=d, C\_JobMod2014=d. If G36\_k\_1-G36\_k\_34=r and none are d,

C JobMod2014=r.

| VALUE | VLABEL         | FREQUENCY | PERCENT | CUM_PCT |
|-------|----------------|-----------|---------|---------|
|       | .=LOGICAL SKIP | 3,825     | 94.17   | 94.17   |
| .D    | .D=DON'T KNOW  | 20        | 0.49    | 94.66   |
| 1     | 1=YES          | 217       | 5.34    | 100.00  |

Variable Name: R5\_C\_JOBCCH2014

Variable Number: 250

N: 4062

Width: 8

Type: Num

Format: YESNO

Label: Received Job Coaching in 2014

User Note: Indicates received job coaching from any provider in 2014.

Construct Specs: If any G36\_1\_1-G36\_1\_34=1,C\_JobCch2014=1. Else, if G36\_1\_1-

G36\_1\_34=d, C\_JobCch2014=d. If G36\_1\_1-G36\_1\_34=r and none are d,

C\_JobCch2014=r.

| VALUE | VLABEL         | FREQUENCY | PERCENT | CUM_PCT |
|-------|----------------|-----------|---------|---------|
|       | .=LOGICAL SKIP | 3,792     | 93.35   | 93.35   |
| .D    | .D=DON'T KNOW  | 8         | 0.20    | 93.55   |
| 1     | 1=YES          | 262       | 6.45    | 100.00  |

Variable Name: R5\_C\_OTHERSERV2014

Variable Number: 251

N: 4062

Width: 8

Type: Num

Format: YESNO

Label: Received Other Service in 2014

User Note: Indicates received other services from any provider in 2014.

Construct Specs: If any G36\_m\_1-G36\_m\_34=1, C\_OtherServ2014=1. Else, if G36\_m\_1-

G36\_m\_34=d, C\_OtherServ2014=d. If G36\_m\_1-G36\_m\_34=r and none are

d, C\_OtherServ2014=r.

| VALUE | VLABEL         | FREQUENCY | PERCENT | CUM_PCT |
|-------|----------------|-----------|---------|---------|
|       | .=LOGICAL SKIP | 3,983     | 98.06   | 98.06   |
| .D    | .D=DON'T KNOW  | 5         | 0.12    | 98.18   |
| 1     | 1=YES          | 74        | 1.82    | 100.00  |

Variable Name: R5\_C\_PROVTYPE2014\_01\_1

Variable Number: 252

N: 4062

Width: 8

Type: Num

Format: PROVTYPE

Label: 2014 Provider Type (Type=SVR, first provider)

User Note: Indicates that an SVR was a provider in 2014 (first SVR mentioned).

Construct Specs: if G9\_1-G9\_10=1 or G14\_1-G14\_8=1, and corresponding G33\_x=2 or

G35\_x=1, C\_ProvType2014\_01=1 for each SVR listed.

| VALUE | VLABEL         | FREQUENCY | PERCENT | CUM_PCT |
|-------|----------------|-----------|---------|---------|
|       | .=LOGICAL SKIP | 3,984     | 98.08   | 98.08   |
| 1     | 1=SVR          | 78        | 1.92    | 100.00  |

Variable Name: R5\_C\_PROVTYPE2014\_03\_1

Variable Number: 253

N: 4062

Width: 8

Type: Num

Format: PROVTYPE

Label: 2014 Provider Type (Type=Mental Health, first provider)

User Note: Indicates that a Mental Health agency was a provider in 2014 (first Mental

Health Agency mentioned).

Construct Specs: If G9\_1-G9\_10=3 or G14\_1-G14\_8=3 or G22\_1-G22\_8=1 and

corresponding G33\_x=2 or G35\_x=1, C\_ProvType2014\_03=1 for each

Mental Health Agency listed.

| VALUE | VLABEL          | FREQUENCY | PERCENT | CUM_PCT |
|-------|-----------------|-----------|---------|---------|
|       | .=LOGICAL SKIP  | 3,689     | 90.82   | 90.82   |
| 3     | 3=MENTAL HEALTH | 373       | 9.18    | 100.00  |

Variable Name: R5\_C\_PROVTYPE2014\_04\_1

Variable Number: 254

N: 4062

Width: 8

Type: Num

Format: PROVTYPE

Label: 2014 Provider Type (Type=Other, first provider)

User Note: Indicates that a welfare agency, other non-state, or unemploy office was a

provider in 2014 (first welfare, other state or non-state, or unemployment

office mentioned).

Construct Specs: If (G7 1-G7 10=3) or (G13 1-G13 8=3) or (G9 1-G9 10=2, 4, 5, or 6) or

(G14\_1-G14\_8=2, 3, 4, 5, or 6) and corresponding G33\_x=2 or G35=1, C-

ProvType2014 04=1 for each welfare, other state or non-state, or

unemployment office listed.

| VALUE | VLABEL         | FREQUENCY | PERCENT | CUM_PCT |
|-------|----------------|-----------|---------|---------|
|       | .=LOGICAL SKIP | 3,973     | 97.81   | 97.81   |
| 4     | 4=OTHER STATE  | 89        | 2.19    | 100.00  |

Variable Name: R5\_C\_PROVTYPE2014\_05\_1

Variable Number: 255

N: 4062

Width: 8

Type: Num

Format: PROVTYPE

Label: 2014 Provider Type (Type=Private, first provider)

User Note: Indicates that a private business was a provider in 2014 (first private business

mentioned).

Construct Specs: If G13\_1-G13\_8=2 and corresponding G33\_x=2 or G35\_x=1,

C ProvType2014 05=1 for each private business listed.

| VALUE | VLABEL             | FREQUENCY | PERCENT | CUM_PCT |
|-------|--------------------|-----------|---------|---------|
|       | .=LOGICAL SKIP     | 4,006     | 98.62   | 98.62   |
| 5     | 5=PRIVATE BUSINESS | 56        | 1.38    | 100.00  |

Variable Name: R5\_C\_PROVTYPE2014\_07\_1

Variable Number: 256

N: 4062

Width: 8

Type: Num

Format: PROVTYPE

Label: 2014 Provider Type (Type=School, first provider)

User Note: Indicates that a school was a provider in 2014 (first school mentioned).

Construct Specs: If G13\_1-G13\_8=4 or G18\_1-G18\_8=5 and corresponding G33\_x=2 or

G35\_x=1, C\_ProvType2014\_07=1 for each school provider listed.

| VALUE | VLABEL         | FREQUENCY | PERCENT | CUM_PCT |
|-------|----------------|-----------|---------|---------|
|       | .=LOGICAL SKIP | 3,996     | 98.38   | 98.38   |
| 7     | 7=SCHOOL       | 66        | 1.62    | 100.00  |

Variable Name: R5\_C\_PROVTYPE2014\_10\_1

Variable Number: 257

N: 4062

Width: 8

Type: Num

Format: PROVTYPE

Label: 2014 Provider Type (Type=Clinic/Hosp/MD, first provider)

User Note: Indicates that a clinic/hospital/MD was a provider in 2014 (first

clinic/hospital/MD mentioned).

Construct Specs: If (G18 1-G18 8=1, 2 or 3) or (G22 1-G22 8=2, 3, or 4) and corresponding

G33 x=2 or G35 x=1, C ProvType2014 10=1 for each clinic/hospital/MD

listed.

| VALUE | VLABEL            | FREQUENCY | PERCENT | CUM_PCT |
|-------|-------------------|-----------|---------|---------|
|       | .=LOGICAL SKIP    | 3,158     | 77.74   | 77.74   |
| 10    | 10=CLINIC/HOSP/MD | 904       | 22.26   | 100.00  |

Variable Name: R5\_C\_PROVTYPE2014\_10\_2

Variable Number: 258

N: 4062

Width: 8

Type: Num

Format: PROVTYPE

Label: 2014 Provider Type (Type=Clinic/Hosp/MD, second provider)

User Note: Indicates that a clinic/hospital/MD was a provider in 2014 (second

clinic/hospital/MD mentioned).

Construct Specs: See C\_ProvType2014\_10\_1.

| VALUE | VLABEL            | FREQUENCY | PERCENT | CUM_PCT |
|-------|-------------------|-----------|---------|---------|
|       | .=LOGICAL SKIP    | 3,821     | 94.07   | 94.07   |
| 10    | 10=CLINIC/HOSP/MD | 241       | 5.93    | 100.00  |

Variable Name: R5\_C\_PROVTYPE2014\_10\_3

Variable Number: 259

N: 4062

Width: 8

Type: Num

Format: PROVTYPE

Label: 2014 Provider Type (Type=Clinic/Hosp/MD, third provider)

User Note: Indicates that a clinic/hospital/MD was a provider in 2014 (third

clinic/hospital/MD mentioned).

Construct Specs: See C\_ProvType2014\_10\_1.

| VALUE | VLABEL            | FREQUENCY | PERCENT | CUM_PCT |
|-------|-------------------|-----------|---------|---------|
|       | .=LOGICAL SKIP    | 3,983     | 98.06   | 98.06   |
| 10    | 10=CLINIC/HOSP/MD | 79        | 1.94    | 100.00  |

Variable Name: R5\_C\_PROVTYPE2014\_11\_1

Variable Number: 260

N: 4062

Width: 8

Type: Num

Format: PROVTYPE

Label: 2014 Provider Type (Type=Rehab, first provider)

User Note: Indicates that a rehabilitation treatment center was a provider in 2014 (first

rehab center mentioned).

Construct Specs: If G18\_1-G18\_8=10 or G22\_1-G22\_8=7 and corresponding G33\_x=2 or

G35 x=1, C ProvType2014 11=1 for each rehabilitation treatment center

listed.

| VALUE | VLABEL          | FREQUENCY | PERCENT | CUM_PCT |
|-------|-----------------|-----------|---------|---------|
|       | .=LOGICAL SKIP  | 3,997     | 98.40   | 98.40   |
| 11    | 11=REHAB CENTER | 65        | 1.60    | 100.00  |

Variable Name: R5\_C\_PROVTYPE2014\_12\_1

Variable Number: 261

N: 4062

Width: 8

Type: Num

Format: PROVTYPE

Label: 2014 Provider Type (Type=Other Medical, first provider)

User Note: Indicates that an other Medical provider was a provider in 2014 (first other

medical or mental health provider mentioned).

Construct Specs: If (G18 1-G18 8=4, 6, 7, 8, 9, or 11) or (G22 1-G22 8=5 or 6) and

corresponding G33 x=2 or G35 x=1, C ProvType2014 12=1 for each other

medical and mental health provider mentioned.

| VALUE | VLABEL                         | FREQUENCY | PERCENT | CUM_PCT |
|-------|--------------------------------|-----------|---------|---------|
|       | .=LOGICAL SKIP                 | 3,892     | 95.81   | 95.81   |
| 12    | 12=OTHER MEDICAL/MENTAL HEALTH | 170       | 4.19    | 100.00  |
|       | PROVIDER                       |           |         |         |

Variable Name: R5\_C\_PHYTH2014\_01\_1

Variable Number: 262

N: 4062

Width: 8

Type: Num

Format: YESNO

Label: Recvd Physical Therapy in 2014 (Type=SVR, first provider)

User Note: Indicates received physical therapy in 2014 from first SVR provider

mentioned.

Construct Specs: If C\_ProvType2014\_01\_1 =1 and corresponding G36\_a=1,

C\_PhyTh2014\_01\_1=1.

| VALUE | VLABEL         | FREQUENCY | PERCENT | CUM_PCT |
|-------|----------------|-----------|---------|---------|
|       | .=LOGICAL SKIP | 3,984     | 98.08   | 98.08   |
| 0     | 0=NO           | 75        | 1.85    | 99.93   |
| 1     | 1=YES          | 3         | 0.07    | 100.00  |

Variable Name: R5\_C\_OCCTH2014\_01\_1

Variable Number: 263

N: 4062

Width: 8

Type: Num

Format: YESNO

Label: Recvd Occupational Therapy in 2014 (Type=SVR, first provider)

User Note: Indicates received occupational therapy in 2014 from first SVR provider

mentioned.

Construct Specs: If C\_ProvType2014\_01\_1 =1 and corresponding G36\_b=1,

C\_OccTh2014\_01\_1=1.

| VALUE | VLABEL         | FREQUENCY | PERCENT | CUM_PCT |
|-------|----------------|-----------|---------|---------|
|       | .=LOGICAL SKIP | 3,984     | 98.08   | 98.08   |
| 0     | 0=NO           | 69        | 1.70    | 99.78   |
| 1     | 1=YES          | 9         | 0.22    | 100.00  |

Variable Name: R5\_C\_SPCHTH2014\_01\_1

Variable Number: 264

N: 4062

Width: 8

Type: Num

Format: YESNO

Label: Recvd Speech Therapy in 2014 (Type=SVR, first provider)

User Note: Indicates received speech therapy in 2014 from first SVR provider

mentioned.

Construct Specs: If C\_ProvType2014\_01\_1 =1 and corresponding G36\_c=1,

C\_SpchTh2014\_01\_1=1.

| VALUE | VLABEL         | FREQUENCY | PERCENT | CUM_PCT |
|-------|----------------|-----------|---------|---------|
|       | .=LOGICAL SKIP | 3,984     | 98.08   | 98.08   |
| .D    | .D=DON'T KNOW  | 1         | 0.02    | 98.10   |
| 0     | 0=NO           | 75        | 1.85    | 99.95   |
| 1     | 1=YES          | 2         | 0.05    | 100.00  |

Variable Name: R5\_C\_MED2014\_01\_1

Variable Number: 265

N: 4062

Width: 8

Type: Num

Format: YESNO

Label: Recvd Medical Procedure in 2014 (Type=SVR, first provider)

User Note: Indicates received medical procedure in 2014 from first SVR provider

mentioned.

Construct Specs: If C\_ProvType2014\_01\_1 =1 and corresponding G36\_d=1,

C\_Med2014\_01\_1=1.

| VALUE | VLABEL         | FREQUENCY | PERCENT | CUM_PCT |
|-------|----------------|-----------|---------|---------|
|       | .=LOGICAL SKIP | 3,984     | 98.08   | 98.08   |
| 0     | 0=NO           | 72        | 1.77    | 99.85   |
| 1     | 1=YES          | 6         | 0.15    | 100.00  |

Variable Name: R5\_C\_EQUIP2014\_01\_1

Variable Number: 266

N: 4062

Width: 8

Type: Num

Format: YESNO

Label: Recvd Special Equipment in 2014 (Type=SVR, first provider)

User Note: Indicates received special equipment in 2014 from first SVR provider

mentioned.

Construct Specs: If C\_ProvType2014\_01\_1 =1 and corresponding G36\_e=1,

C\_Equip2014\_01\_1=1.

| VALUE | VLABEL         | FREQUENCY | PERCENT | CUM_PCT |
|-------|----------------|-----------|---------|---------|
|       | .=LOGICAL SKIP | 3,984     | 98.08   | 98.08   |
| .D    | .D=DON'T KNOW  | 1         | 0.02    | 98.10   |
| 0     | 0=NO           | 69        | 1.70    | 99.80   |
| 1     | 1=YES          | 8         | 0.20    | 100.00  |

Variable Name: R5\_C\_COUN2014\_01\_1

Variable Number: 267

N: 4062

Width: 8

Type: Num

Format: YESNO

Label: Recvd Counseling in 2014 (Type=SVR, first provider)

User Note: Indicates received personal counseling in 2014 from first SVR provider

mentioned.

Construct Specs: If C\_ProvType2014\_01\_1 =1 and corresponding G36\_f=1,

C\_Coun2014\_01\_1=1.

| VALUE | VLABEL         | FREQUENCY | PERCENT | CUM_PCT |
|-------|----------------|-----------|---------|---------|
|       | .=LOGICAL SKIP | 3,984     | 98.08   | 98.08   |
| .D    | .D=DON'T KNOW  | 1         | 0.02    | 98.10   |
| 0     | 0=NO           | 63        | 1.55    | 99.66   |
| 1     | 1=YES          | 14        | 0.34    | 100.00  |

Variable Name: R5\_C\_GRPTH2014\_01\_1

Variable Number: 268

N: 4062

Width: 8

Type: Num

Format: YESNO

Label: Recvd Group Therapy in 2014 (Type=SVR, first provider)

User Note: Indicates received group therapy in 2014 from first SVR provider mentioned.

Construct Specs: If C\_ProvType2014\_01\_1 =1 and corresponding G36\_g=1,

C\_GrpTh2014\_01\_1=1.

| VALUE | VLABEL         | FREQUENCY | PERCENT | CUM_PCT |
|-------|----------------|-----------|---------|---------|
|       | .=LOGICAL SKIP | 3,984     | 98.08   | 98.08   |
| .D    | .D=DON'T KNOW  | 2         | 0.05    | 98.13   |
| 0     | 0=NO           | 73        | 1.80    | 99.93   |
| 1     | 1=YES          | 3         | 0.07    | 100.00  |

Variable Name: R5\_C\_WRKAS2014\_01\_1

Variable Number: 269

N: 4062

Width: 8

Type: Num

Format: YESNO

Label: Recvd Work Assessment in 2014 (Type=SVR, first provider)

User Note: Indicates received work assessment in 2014 from first SVR provider

mentioned.

Construct Specs: If C\_ProvType2014\_01\_1 =1 and corresponding G36\_h=1,

C\_WRKAS2014\_01\_1.

| VALUE | VLABEL         | FREQUENCY | PERCENT | CUM_PCT |
|-------|----------------|-----------|---------|---------|
|       | .=LOGICAL SKIP | 3,984     | 98.08   | 98.08   |
| .D    | .D=DON'T KNOW  | 1         | 0.02    | 98.10   |
| 0     | 0=NO           | 20        | 0.49    | 98.60   |
| 1     | 1=YES          | 57        | 1.40    | 100.00  |

Variable Name: R5\_C\_FNDJOB2014\_01\_1

Variable Number: 270

N: 4062

Width: 8

Type: Num

Format: YESNO

Label: Recvd Help Finding Job in 2014 (Type=SVR, first provider)

User Note: Indicates received help to find a job in 2014 from first SVR provider

mentioned.

Construct Specs: If C\_ProvType2014\_01\_1 = 1 and corresponding G36\_i=1,

C\_FNDJOB2014\_01\_1.

| VALUE | VLABEL           | FREQUENCY | PERCENT | CUM_PCT |
|-------|------------------|-----------|---------|---------|
|       | .=LOGICAL SKIP   | 3,984     | 98.08   | 98.08   |
| 0     | 0=NO             | 29        | 0.71    | 98.79   |
| 1     | 1=YES            | 48        | 1.18    | 99.98   |
| 2     | 2=NOT APPLICABLE | 1         | 0.02    | 100.00  |

Variable Name: R5\_C\_JOBTRN2014\_01\_1

Variable Number: 271

N: 4062

Width: 8

Type: Num

Format: YESNO

Label: Recvd Job Training in 2014 (Type=SVR, first provider)

User Note: Indicates received job training in 2014 from first SVR provider mentioned.

Construct Specs: If C\_ProvType2014\_01\_1 = 1 and corresponding G36\_j=1,

C\_JOBTRN2014\_01\_1.

| VALUE | VLABEL           | FREQUENCY | PERCENT | CUM_PCT |
|-------|------------------|-----------|---------|---------|
|       | .=LOGICAL SKIP   | 3,984     | 98.08   | 98.08   |
| 0     | 0=NO             | 51        | 1.26    | 99.34   |
| 1     | 1=YES            | 26        | 0.64    | 99.98   |
| 2     | 2=NOT APPLICABLE | 1         | 0.02    | 100.00  |

Variable Name: R5\_C\_JOBMD2014\_01\_1

Variable Number: 272

N: 4062

Width: 8

Type: Num

Format: YESNO

Label: Recvd Advice for Modifying Job in 2014 (Type=SVR, first provider)

User Note: Indicates received advice about modifying work place in 2014 from first SVR

provider mentioned.

Construct Specs: If C\_ProvType2014\_01\_1 =1 and corresponding G36\_k=1,

C\_JOBMD2014\_01\_1.

| VALUE | VLABEL         | FREQUENCY | PERCENT | CUM_PCT |
|-------|----------------|-----------|---------|---------|
|       | .=LOGICAL SKIP | 3,984     | 98.08   | 98.08   |
| .D    | .D=DON'T KNOW  | 1         | 0.02    | 98.10   |
| 0     | 0=NO           | 51        | 1.26    | 99.36   |
| 1     | 1=YES          | 26        | 0.64    | 100.00  |

Variable Name: R5\_C\_JOBCCH2014\_01\_1

Variable Number: 273

N: 4062

Width: 8

Type: Num

Format: YESNO

Label: Recvd Job Coaching in 2014 (Type=SVR, first provider)

User Note: Indicates received job coaching in 2014 from first SVR provider mentioned.

Construct Specs: If C\_ProvType2014\_01\_1 = 1 and corresponding G36\_1=1,

C\_JOBCCH2014\_01\_01\_1.

| VALUE | VLABEL           | FREQUENCY | PERCENT | CUM_PCT |
|-------|------------------|-----------|---------|---------|
|       | .=LOGICAL SKIP   | 3,984     | 98.08   | 98.08   |
| 0     | 0=NO             | 42        | 1.03    | 99.11   |
| 1     | 1=YES            | 35        | 0.86    | 99.98   |
| 2     | 2=NOT APPLICABLE | 1         | 0.02    | 100.00  |

Variable Name: R5\_C\_OTHR2014\_01\_1

Variable Number: 274

N: 4062

Width: 8

Type: Num

Format: YESNO

Label: Recvd Other Service in 2014 (Type=SVR, first provider)

User Note: Indicates received something else in 2014 from first SVR provider

mentioned.

Construct Specs: If C\_ProvType2014\_01\_1 =1 and corresponding G36\_m=1,

C\_OTHR2014\_01\_1.

| VALUE | VLABEL         | FREQUENCY | PERCENT | CUM_PCT |
|-------|----------------|-----------|---------|---------|
|       | .=LOGICAL SKIP | 3,984     | 98.08   | 98.08   |
| 0     | 0=NO           | 73        | 1.80    | 99.88   |
| 1     | 1=YES          | 5         | 0.12    | 100.00  |

Variable Name: R5\_C\_PHYTH2014\_03\_1

Variable Number: 275

N: 4062

Width: 8

Type: Num

Format: YESNO

Label: Recvd Physical Therapy in 2014 (Type=Mental Health, first provider)

User Note: Indicates received physical therapy in 2014 from first Mental Health Agency

provider mentioned.

Construct Specs: If C\_ProvType2014\_03\_1 =1 and corresponding G36\_a=1,

C\_PhyTh2014\_03\_1=1.

| VALUE | VLABEL           | FREQUENCY | PERCENT | CUM_PCT |
|-------|------------------|-----------|---------|---------|
|       | .=LOGICAL SKIP   | 3,689     | 90.82   | 90.82   |
| .D    | .D=DON'T KNOW    | 1         | 0.02    | 90.84   |
| 0     | 0=NO             | 358       | 8.81    | 99.66   |
| 1     | 1=YES            | 13        | 0.32    | 99.98   |
| 2     | 2=NOT APPLICABLE | 1         | 0.02    | 100.00  |

Variable Name: R5\_C\_OCCTH2014\_03\_1

Variable Number: 276

N: 4062

Width: 8

Type: Num

Format: YESNO

Label: Recvd Occupational Therapy in 2014 (Type=Mental Health, first provider)

User Note: Indicates received occupational therapy in 2014 from first Mental Health

Agency provider mentioned.

Construct Specs: If C\_ProvType2014\_03\_1 =1 and corresponding G36\_b=1,

C\_OccTh2014\_03\_1=1.

| VALUE | VLABEL         | FREQUENCY | PERCENT | CUM_PCT |
|-------|----------------|-----------|---------|---------|
|       | .=LOGICAL SKIP | 3,689     | 90.82   | 90.82   |
| .D    | .D=DON'T KNOW  | 3         | 0.07    | 90.89   |
| 0     | 0=NO           | 325       | 8.00    | 98.89   |
| 1     | 1=YES          | 45        | 1.11    | 100.00  |

Variable Name: R5\_C\_SPCHTH2014\_03\_1

Variable Number: 277

N: 4062

Width: 8

Type: Num

Format: YESNO

Label: Recvd Speech Therapy in 2014 (Type=Mental Health, first provider)

User Note: Indicates received speech therapy in 2014 from first Mental Health Agency

provider mentioned.

Construct Specs: If C\_ProvType2014\_03\_1 =1 and corresponding G36\_c=1,

C\_SpchTh2014\_03\_1=1.

| VALUE | VLABEL         | FREQUENCY | PERCENT | CUM_PCT |
|-------|----------------|-----------|---------|---------|
|       | .=LOGICAL SKIP | 3,689     | 90.82   | 90.82   |
| .D    | .D=DON'T KNOW  | 1         | 0.02    | 90.84   |
| 0     | 0=NO           | 370       | 9.11    | 99.95   |
| 1     | 1=YES          | 2         | 0.05    | 100.00  |

Variable Name: R5\_C\_MED2014\_03\_1

Variable Number: 278

N: 4062

Width: 8

Type: Num

Format: YESNO

Label: Recvd Medical Procedure in 2014 (Type=Mental Health, first provider)

User Note: Indicates received medical procedure in 2014 from first Mental Health

Agency provider mentioned.

Construct Specs: If C\_ProvType2014\_03\_1 =1 and corresponding G36\_d=1,

C\_Med2014\_03\_1=1.

| VALUE | VLABEL         | FREQUENCY | PERCENT | CUM_PCT |
|-------|----------------|-----------|---------|---------|
|       | .=LOGICAL SKIP | 3,689     | 90.82   | 90.82   |
| .D    | .D=DON'T KNOW  | 7         | 0.17    | 90.99   |
| 0     | 0=NO           | 189       | 4.65    | 95.64   |
| 1     | 1=YES          | 177       | 4.36    | 100.00  |

Variable Name: R5\_C\_EQUIP2014\_03\_1

Variable Number: 279

N: 4062

Width: 8

Type: Num

Format: YESNO

Label: Recvd Special Equipment in 2014 (Type=Mental Health, first provider)

User Note: Indicates received special equipment in 2014 from first Mental Health

Agency provider mentioned.

Construct Specs: If C\_ProvType2014\_03\_1 =1 and corresponding G36\_e=1,

C\_Equip2014\_03\_1=1.

| VALUE | VLABEL         | FREQUENCY | PERCENT | CUM_PCT |
|-------|----------------|-----------|---------|---------|
|       | .=LOGICAL SKIP | 3,689     | 90.82   | 90.82   |
| 0     | 0=NO           | 367       | 9.03    | 99.85   |
| 1     | 1=YES          | 6         | 0.15    | 100.00  |

Variable Name: R5\_C\_COUN2014\_03\_1

Variable Number: 280

N: 4062

Width: 8

Type: Num

Format: YESNO

Label: Recvd Counseling in 2014 (Type=Mental Health, first provider)

User Note: Indicates received personal counseling in 2014 from first Mental Health

Agency provider mentioned.

Construct Specs: If C\_ProvType2014\_03\_1 = 1 and corresponding G36\_f=1,

C\_Coun2014\_03\_1=1.

| VALUE | VLABEL         | FREQUENCY | PERCENT | CUM_PCT |
|-------|----------------|-----------|---------|---------|
|       | .=LOGICAL SKIP | 3,689     | 90.82   | 90.82   |
| .D    | .D=DON'T KNOW  | 2         | 0.05    | 90.87   |
| 0     | 0=NO           | 25        | 0.62    | 91.48   |
| 1     | 1=YES          | 346       | 8.52    | 100.00  |

Variable Name: R5\_C\_GRPTH2014\_03\_1

Variable Number: 281

N: 4062

Width: 8

Type: Num

Format: YESNO

Label: Recvd Group Therapy in 2014 (Type=Mental Health, first provider)

User Note: Indicates received group therapy in 2014 from first Mental Health Agency

provider mentioned.

Construct Specs: If C\_ProvType2014\_03\_1 =1 and corresponding G36\_g=1,

C\_GrpTh2014\_03\_1=1.

| VALUE | VLABEL         | FREQUENCY | PERCENT | CUM_PCT |
|-------|----------------|-----------|---------|---------|
|       | .=LOGICAL SKIP | 3,689     | 90.82   | 90.82   |
| .D    | .D=DON'T KNOW  | 2         | 0.05    | 90.87   |
| 0     | 0=NO           | 252       | 6.20    | 97.07   |
| 1     | 1=YES          | 119       | 2.93    | 100.00  |

Variable Name: R5\_C\_WRKAS2014\_03\_1

Variable Number: 282

N: 4062

Width: 8

Type: Num

Format: YESNO

Label: Recvd Work Assessment in 2014 (Type=Mental Health, first provider)

User Note: Indicates received work assessment in 2014 from first Mental Health

Agency provider mentioned.

Construct Specs: If C\_ProvType2014\_03\_1 =1 and corresponding G36\_h=1,

C\_WRKAS2014\_03\_1.

| VALUE | VLABEL         | FREQUENCY | PERCENT | CUM_PCT |
|-------|----------------|-----------|---------|---------|
|       | .=LOGICAL SKIP | 3,689     | 90.82   | 90.82   |
| .D    | .D=DON'T KNOW  | 3         | 0.07    | 90.89   |
| 0     | 0=NO           | 325       | 8.00    | 98.89   |
| 1     | 1=YES          | 45        | 1.11    | 100.00  |

Variable Name: R5\_C\_FNDJOB2014\_03\_1

Variable Number: 283

N: 4062

Width: 8

Type: Num

Format: YESNO

Label: Recvd Help Finding Job in 2014 (Type=Mental Health, first provider)

User Note: Indicates received help to find a job in 2014 from first Mental Health Agency

provider mentioned.

Construct Specs: If C\_ProvType2014\_03\_1 = 1 and corresponding G36\_i=1,

C\_FNDJOB2014\_03\_1.

| VALUE | VLABEL         | FREQUENCY | PERCENT | CUM_PCT |
|-------|----------------|-----------|---------|---------|
|       | .=LOGICAL SKIP | 3,689     | 90.82   | 90.82   |
| 0     | 0=NO           | 330       | 8.12    | 98.94   |
| 1     | 1=YES          | 43        | 1.06    | 100.00  |

Variable Name: R5\_C\_JOBTRN2014\_03\_1

Variable Number: 284

N: 4062

Width: 8

Type: Num

Format: YESNO

Label: Recvd Job Training in 2014 (Type=Mental Health, first provider)

User Note: Indicates received job training in 2014 from first Mental Health Agency

provider mentioned.

Construct Specs: If C\_ProvType2014\_03\_1 = 1 and corresponding G36\_j=1,

C\_JOBTRN2014\_03\_1.

| VALUE | VLABEL         | FREQUENCY | PERCENT | CUM_PCT |
|-------|----------------|-----------|---------|---------|
|       | .=LOGICAL SKIP | 3,689     | 90.82   | 90.82   |
| .D    | .D=DON'T KNOW  | 1         | 0.02    | 90.84   |
| 0     | 0=NO           | 351       | 8.64    | 99.48   |
| 1     | 1=YES          | 21        | 0.52    | 100.00  |

Variable Name: R5\_C\_JOBMD2014\_03\_1

Variable Number: 285

N: 4062

Width: 8

Type: Num

Format: YESNO

Label: Recvd Advice for Modifying Job in 2014 (Type=Mental Health, first

provider)

User Note: Indicates received advice about modifying work place in 2014 from first

Mental Health Agency provider mentioned.

Construct Specs: If C ProvType2014 03 1 =1 and corresponding G36 k=1,

C\_JOBMD2014\_03\_1.

| VALUE | VLABEL           | FREQUENCY | PERCENT | CUM_PCT |
|-------|------------------|-----------|---------|---------|
|       | .=LOGICAL SKIP   | 3,689     | 90.82   | 90.82   |
| .D    | .D=DON'T KNOW    | 4         | 0.10    | 90.92   |
| 0     | 0=NO             | 329       | 8.10    | 99.02   |
| 1     | 1=YES            | 38        | 0.94    | 99.95   |
| 2     | 2=NOT APPLICABLE | 2         | 0.05    | 100.00  |

Variable Name: R5\_C\_JOBCCH2014\_03\_1

Variable Number: 286

N: 4062

Width: 8

Type: Num

Format: YESNO

Label: Recvd Job Coaching in 2014 (Type=Mental Health, first provider)

User Note: Indicates received job coaching in 2014 from first Mental Health Agency

provider mentioned.

Construct Specs: If C\_ProvType2014\_03\_1 = 1 and corresponding G36\_l=1,

C\_JOBCCH2014\_03\_03\_1.

| VALUE | VLABEL           | FREQUENCY | PERCENT | CUM_PCT |
|-------|------------------|-----------|---------|---------|
|       | .=LOGICAL SKIP   | 3,689     | 90.82   | 90.82   |
| .D    | .D=DON'T KNOW    | 2         | 0.05    | 90.87   |
| 0     | 0=NO             | 329       | 8.10    | 98.97   |
| 1     | 1=YES            | 40        | 0.98    | 99.95   |
| 2     | 2=NOT APPLICABLE | 2         | 0.05    | 100.00  |

Variable Name: R5\_C\_OTHR2014\_03\_1

Variable Number: 287

N: 4062

Width: 8

Type: Num

Format: YESNO

Label: Recvd Other Service in 2014 (Type=Mental Health, first provider)

User Note: Indicates received something else in 2014 from first Mental Health Agency

provider mentioned.

Construct Specs: If C\_ProvType2014\_03\_1 =1 and corresponding G36\_m=1,

C\_OTHR2014\_03\_1.

| VALUE | VLABEL         | FREQUENCY | PERCENT | CUM_PCT |
|-------|----------------|-----------|---------|---------|
|       | .=LOGICAL SKIP | 3,689     | 90.82   | 90.82   |
| 0     | 0=NO           | 350       | 8.62    | 99.43   |
| 1     | 1=YES          | 23        | 0.57    | 100.00  |

Variable Name: R5\_C\_PHYTH2014\_04\_1

Variable Number: 288

N: 4062

Width: 8

Type: Num

Format: YESNO

Label: Recvd Physical Therapy in 2014 (Type=Other, first provider)

User Note: Indicates received physical therapy in 2014 from first welfare, other state or

non-state, or unemployment office provider mentioned.

Construct Specs: If C\_ProvType2014\_04\_1 =1 and corresponding G36\_a=1,

C PhyTh2014 04 1=1.

| VALUE | VLABEL           | FREQUENCY | PERCENT | CUM_PCT |
|-------|------------------|-----------|---------|---------|
|       | .=LOGICAL SKIP   | 3,973     | 97.81   | 97.81   |
| 0     | 0=NO             | 82        | 2.02    | 99.83   |
| 1     | 1=YES            | 6         | 0.15    | 99.98   |
| 2     | 2=NOT APPLICABLE | 1         | 0.02    | 100.00  |

Variable Name: R5\_C\_OCCTH2014\_04\_1

Variable Number: 289

N: 4062

Width: 8

Type: Num

Format: YESNO

Label: Recvd Occupational Therapy in 2014 (Type=Other, first provider)

User Note: Indicates received occupational therapy in 2014 from first welfare, other state

or non-state, or unemployment office provider mentioned.

Construct Specs: If C\_ProvType2014\_04\_1 =1 and corresponding G36\_b=1,

C OccTh2014 04 1=1.

| VALUE | VLABEL           | FREQUENCY | PERCENT | CUM_PCT |
|-------|------------------|-----------|---------|---------|
|       | .=LOGICAL SKIP   | 3,973     | 97.81   | 97.81   |
| 0     | 0=NO             | 68        | 1.67    | 99.48   |
| 1     | 1=YES            | 19        | 0.47    | 99.95   |
| 2     | 2=NOT APPLICABLE | 2         | 0.05    | 100.00  |

Variable Name: R5\_C\_SPCHTH2014\_04\_1

Variable Number: 290

N: 4062

Width: 8

Type: Num

Format: YESNO

Label: Recvd Speech Therapy in 2014 (Type=Other, first provider)

User Note: Indicates received speech therapy in 2014 from first welfare, other state or

non-state, or unemployment office provider mentioned.

Construct Specs: If C\_ProvType2014\_04\_1 =1 and corresponding G36\_c=1,

C\_SpchTh2014\_04\_1=1.

| VALUE | VLABEL           | FREQUENCY | PERCENT | CUM_PCT |
|-------|------------------|-----------|---------|---------|
|       | .=LOGICAL SKIP   | 3,973     | 97.81   | 97.81   |
| .D    | .D=DON'T KNOW    | 1         | 0.02    | 97.83   |
| 0     | 0=NO             | 79        | 1.94    | 99.78   |
| 1     | 1=YES            | 7         | 0.17    | 99.95   |
| 2     | 2=NOT APPLICABLE | 2         | 0.05    | 100.00  |

Variable Name: R5\_C\_MED2014\_04\_1

Variable Number: 291

N: 4062

Width: 8

Type: Num

Format: YESNO

Label: Recvd Medical Procedure in 2014 (Type=Other, first provider)

User Note: Indicates received medical procedure in 2014 from first welfare, other state

or non-state, or unemployment office provider mentioned.

Construct Specs: If C\_ProvType2014\_04\_1 =1 and corresponding G36\_d=1,

C\_Med2014\_04\_1=1.

| VALUE | VLABEL           | FREQUENCY | PERCENT | CUM_PCT |
|-------|------------------|-----------|---------|---------|
|       | .=LOGICAL SKIP   | 3,973     | 97.81   | 97.81   |
| .D    | .D=DON'T KNOW    | 1         | 0.02    | 97.83   |
| 0     | 0=NO             | 75        | 1.85    | 99.68   |
| 1     | 1=YES            | 12        | 0.30    | 99.98   |
| 2     | 2=NOT APPLICABLE | 1         | 0.02    | 100.00  |

Variable Name: R5\_C\_EQUIP2014\_04\_1

Variable Number: 292

N: 4062

Width: 8

Type: Num

Format: YESNO

Label: Recvd Special Equipment in 2014 (Type=Other, first provider)

User Note: Indicates received special equipment in 2014 from first welfare, other state or

non-state, or unemployment office provider mentioned.

Construct Specs: If C\_ProvType2014\_04\_1 =1 and corresponding G36\_e=1,

C\_Equip2014\_04\_1=1.

| VALUE | VLABEL           | FREQUENCY | PERCENT | CUM_PCT |
|-------|------------------|-----------|---------|---------|
|       | .=LOGICAL SKIP   | 3,973     | 97.81   | 97.81   |
| 0     | 0=NO             | 80        | 1.97    | 99.78   |
| 1     | 1=YES            | 8         | 0.20    | 99.98   |
| 2     | 2=NOT APPLICABLE | 1         | 0.02    | 100.00  |

Variable Name: R5\_C\_COUN2014\_04\_1

Variable Number: 293

N: 4062

Width: 8

Type: Num

Format: YESNO

Label: Recvd Counseling in 2014 (Type=Other, first provider)

User Note: Indicates received personal counseling in 2014 from first welfare, other state

or non-state, or unemployment office provider mentioned.

Construct Specs: If C\_ProvType2014\_04\_1 = 1 and corresponding G36\_f=1,

C\_Coun2014\_04\_1=1.

| VALUE | VLABEL           | FREQUENCY | PERCENT | CUM_PCT |
|-------|------------------|-----------|---------|---------|
|       | .=LOGICAL SKIP   | 3,973     | 97.81   | 97.81   |
| .D    | .D=DON'T KNOW    | 2         | 0.05    | 97.86   |
| 0     | 0=NO             | 61        | 1.50    | 99.36   |
| 1     | 1=YES            | 25        | 0.62    | 99.98   |
| 2     | 2=NOT APPLICABLE | 1         | 0.02    | 100.00  |

Variable Name: R5\_C\_GRPTH2014\_04\_1

Variable Number: 294

N: 4062

Width: 8

Type: Num

Format: YESNO

Label: Recvd Group Therapy in 2014 (Type=Other, first provider)

User Note: Indicates received group therapy in 2014 from first welfare, other state or

non-state, or unemployment office provider mentioned.

Construct Specs: If C\_ProvType2014\_04\_1 =1 and corresponding G36\_g=1,

C\_GrpTh2014\_04\_1=1.

| VALUE | VLABEL           | FREQUENCY | PERCENT | CUM_PCT |
|-------|------------------|-----------|---------|---------|
|       | .=LOGICAL SKIP   | 3,973     | 97.81   | 97.81   |
| .D    | .D=DON'T KNOW    | 1         | 0.02    | 97.83   |
| 0     | 0=NO             | 70        | 1.72    | 99.56   |
| 1     | 1=YES            | 17        | 0.42    | 99.98   |
| 2     | 2=NOT APPLICABLE | 1         | 0.02    | 100.00  |

Variable Name: R5\_C\_WRKAS2014\_04\_1

Variable Number: 295

N: 4062

Width: 8

Type: Num

Format: YESNO

Label: Recvd Work Assessment in 2014 (Type=Other, first provider)

User Note: Indicates received work assessment in 2014 from first welfare, other state or

non-state, unemployment office provider mentioned.

Construct Specs: If C\_ProvType2014\_04\_1 =1 and corresponding G36\_h=1,

C\_WRKAS2014\_04\_1.

| VALUE | VLABEL           | FREQUENCY | PERCENT | CUM_PCT |
|-------|------------------|-----------|---------|---------|
|       | .=LOGICAL SKIP   | 3,973     | 97.81   | 97.81   |
| .D    | .D=DON'T KNOW    | 4         | 0.10    | 97.91   |
| 0     | 0=NO             | 24        | 0.59    | 98.50   |
| 1     | 1=YES            | 60        | 1.48    | 99.98   |
| 2     | 2=NOT APPLICABLE | 1         | 0.02    | 100.00  |

Variable Name: R5\_C\_FNDJOB2014\_04\_1

Variable Number: 296

N: 4062

Width: 8

Type: Num

Format: YESNO

Label: Recvd Help Finding Job in 2014 (Type=Other, first provider)

User Note: Indicates received help to find a job in 2014 from first welfare, other state or

non-state, unemployment office provider mentioned.

Construct Specs: If C\_ProvType2014\_04\_1 = 1 and corresponding G36\_i=1,

C\_FNDJOB2014\_04\_1.

| VALUE | VLABEL           | FREQUENCY | PERCENT | CUM_PCT |
|-------|------------------|-----------|---------|---------|
|       | .=LOGICAL SKIP   | 3,973     | 97.81   | 97.81   |
| 0     | 0=NO             | 21        | 0.52    | 98.33   |
| 1     | 1=YES            | 66        | 1.62    | 99.95   |
| 2     | 2=NOT APPLICABLE | 2         | 0.05    | 100.00  |

Variable Name: R5\_C\_JOBTRN2014\_04\_1

Variable Number: 297

N: 4062

Width: 8

Type: Num

Format: YESNO

Label: Recvd Job Training in 2014 (Type=Other, first provider)

User Note: Indicates received job training in 2014 from first welfare, other state or non-

state, unemployment office provider mentioned.

Construct Specs: If C\_ProvType2014\_04\_1 = 1 and corresponding G36\_j=1,

C\_JOBTRN2014\_04\_1.

| VALUE | VLABEL           | FREQUENCY | PERCENT | CUM_PCT |
|-------|------------------|-----------|---------|---------|
|       | .=LOGICAL SKIP   | 3,973     | 97.81   | 97.81   |
| 0     | 0=NO             | 47        | 1.16    | 98.97   |
| 1     | 1=YES            | 41        | 1.01    | 99.98   |
| 2     | 2=NOT APPLICABLE | 1         | 0.02    | 100.00  |

Variable Name: R5\_C\_JOBMD2014\_04\_1

Variable Number: 298

N: 4062

Width: 8

Type: Num

Format: YESNO

Label: Recvd Advice for Modifying Job in 2014 (Type=Other, first provider)

User Note: Indicates received advice about modifying work place in 2014 from first

welfare, other state or non-state, unemployment office provider mentioned.

Construct Specs: If C\_ProvType2014\_04\_1 =1 and corresponding G36\_k=1,

C\_JOBMD2014\_04\_1.

| VALUE | VLABEL           | FREQUENCY | PERCENT | CUM_PCT |
|-------|------------------|-----------|---------|---------|
|       | .=LOGICAL SKIP   | 3,973     | 97.81   | 97.81   |
| .D    | .D=DON'T KNOW    | 2         | 0.05    | 97.86   |
| 0     | 0=NO             | 48        | 1.18    | 99.04   |
| 1     | 1=YES            | 37        | 0.91    | 99.95   |
| 2     | 2=NOT APPLICABLE | 2         | 0.05    | 100.00  |

Variable Name: R5\_C\_JOBCCH2014\_04\_1

Variable Number: 299

N: 4062

Width: 8

Type: Num

Format: YESNO

Label: Recvd Job Coaching in 2014 (Type=Other, first provider)

User Note: Indicates received job coaching in 2014 from first welfare, other state or non-

state, unemployment office provider mentioned.

Construct Specs: If C\_ProvType2014\_04\_1 = 1 and corresponding G36\_1=1,

C\_JOBCCH2014\_04\_04\_1.

| VALUE | VLABEL         | FREQUENCY | PERCENT | CUM_PCT |
|-------|----------------|-----------|---------|---------|
|       | .=LOGICAL SKIP | 3,973     | 97.81   | 97.81   |
| .D    | .D=DON'T KNOW  | 2         | 0.05    | 97.86   |
| 0     | 0=NO           | 36        | 0.89    | 98.74   |
| 1     | 1=YES          | 51        | 1.26    | 100.00  |

Variable Name: R5\_C\_OTHR2014\_04\_1

Variable Number: 300

N: 4062

Width: 8

Type: Num

Format: YESNO

Label: Recvd Other Service in 2014 (Type=Other, first provider)

User Note: Indicates received something else in 2014 from first welfare, other state or

non-state, unemployment office provider mentioned.

Construct Specs: If C\_ProvType2014\_04\_1 =1 and corresponding G36\_m=1,

C\_OTHR2014\_04\_1.

| VALUE | VLABEL         | FREQUENCY | PERCENT | CUM_PCT |
|-------|----------------|-----------|---------|---------|
|       | .=LOGICAL SKIP | 3,973     | 97.81   | 97.81   |
| 0     | 0=NO           | 86        | 2.12    | 99.93   |
| 1     | 1=YES          | 3         | 0.07    | 100.00  |

Variable Name: R5\_C\_PHYTH2014\_05\_1

Variable Number: 301

N: 4062

Width: 8

Type: Num

Format: YESNO

Label: Recvd Physical Therapy in 2014 (Type=Private, first provider)

User Note: Indicates received physical therapy in 2014 from first private business

provider mentioned.

Construct Specs: If C\_ProvType2014\_05\_1 =1 and corresponding G36\_a=1,

C\_PhyTh2014\_05\_1=1.

| VALUE | VLABEL           | FREQUENCY | PERCENT | CUM_PCT |
|-------|------------------|-----------|---------|---------|
|       | .=LOGICAL SKIP   | 4,006     | 98.62   | 98.62   |
| 0     | 0=NO             | 54        | 1.33    | 99.95   |
| 1     | 1=YES            | 1         | 0.02    | 99.98   |
| 2     | 2=NOT APPLICABLE | 1         | 0.02    | 100.00  |

Variable Name: R5\_C\_OCCTH2014\_05\_1

Variable Number: 302

N: 4062

Width: 8

Type: Num

Format: YESNO

Label: Recvd Occupational Therapy in 2014 (Type=Private, first provider)

User Note: Indicates received occupational therapy in 2014 from first private business

provider mentioned.

Construct Specs: If C\_ProvType2014\_05\_1 =1 and corresponding G36\_b=1,

C\_OccTh2014\_05\_1=1.

| VALUE | VLABEL           | FREQUENCY | PERCENT | CUM_PCT |
|-------|------------------|-----------|---------|---------|
|       | .=LOGICAL SKIP   | 4,006     | 98.62   | 98.62   |
| .D    | .D=DON'T KNOW    | 1         | 0.02    | 98.65   |
| 0     | 0=NO             | 45        | 1.11    | 99.75   |
| 1     | 1=YES            | 9         | 0.22    | 99.98   |
| 2     | 2=NOT APPLICABLE | 1         | 0.02    | 100.00  |

Variable Name: R5\_C\_SPCHTH2014\_05\_1

Variable Number: 303

N: 4062

Width: 8

Type: Num

Format: YESNO

Label: Recvd Speech Therapy in 2014 (Type=Private, first provider)

User Note: Indicates received speech therapy in 2014 from first private business provider

mentioned.

Construct Specs: If C\_ProvType2014\_05\_1 =1 and corresponding G36\_c=1,

C\_SpchTh2014\_05\_1=1.

| VALUE | VLABEL           | FREQUENCY | PERCENT | CUM_PCT |
|-------|------------------|-----------|---------|---------|
|       | .=LOGICAL SKIP   | 4,006     | 98.62   | 98.62   |
| 0     | 0=NO             | 53        | 1.30    | 99.93   |
| 1     | 1=YES            | 2         | 0.05    | 99.98   |
| 2     | 2=NOT APPLICABLE | 1         | 0.02    | 100.00  |

Variable Name: R5\_C\_MED2014\_05\_1

Variable Number: 304

N: 4062

Width: 8

Type: Num

Format: YESNO

Label: Recvd Medical Procedure in 2014 (Type=Private, first provider)

User Note: Indicates received medical procedure in 2014 from first private business

provider mentioned.

Construct Specs: If C\_ProvType2014\_05\_1 =1 and corresponding G36\_d=1,

C\_Med2014\_05\_1=1.

| VALUE | VLABEL           | FREQUENCY | PERCENT | CUM_PCT |
|-------|------------------|-----------|---------|---------|
|       | .=LOGICAL SKIP   | 4,006     | 98.62   | 98.62   |
| .D    | .D=DON'T KNOW    | 1         | 0.02    | 98.65   |
| 0     | 0=NO             | 46        | 1.13    | 99.78   |
| 1     | 1=YES            | 8         | 0.20    | 99.98   |
| 2     | 2=NOT APPLICABLE | 1         | 0.02    | 100.00  |

Variable Name: R5\_C\_EQUIP2014\_05\_1

Variable Number: 305

N: 4062

Width: 8

Type: Num

Format: YESNO

Label: Recvd Special Equipment in 2014 (Type=Private, first provider)

User Note: Indicates received special equipment in 2014 from first private business

provider mentioned.

Construct Specs: If C\_ProvType2014\_05\_1 =1 and corresponding G36\_e=1,

C\_Equip2014\_05\_1=1.

| VALUE | VLABEL           | FREQUENCY | PERCENT | CUM_PCT |
|-------|------------------|-----------|---------|---------|
|       | .=LOGICAL SKIP   | 4,006     | 98.62   | 98.62   |
| 0     | 0=NO             | 50        | 1.23    | 99.85   |
| 1     | 1=YES            | 5         | 0.12    | 99.98   |
| 2     | 2=NOT APPLICABLE | 1         | 0.02    | 100.00  |

Variable Name: R5\_C\_COUN2014\_05\_1

Variable Number: 306

N: 4062

Width: 8

Type: Num

Format: YESNO

Label: Recvd Counseling in 2014 (Type=Private, first provider)

User Note: Indicates received personal counseling in 2014 from first private business

provider mentioned.

Construct Specs: If C\_ProvType2014\_05\_1 =1 and corresponding G36\_f=1,

C Coun2014 05 1=1.

| VALUE | VLABEL           | FREQUENCY | PERCENT | CUM_PCT |
|-------|------------------|-----------|---------|---------|
|       | .=LOGICAL SKIP   | 4,006     | 98.62   | 98.62   |
| 0     | 0=NO             | 38        | 0.94    | 99.56   |
| 1     | 1=YES            | 17        | 0.42    | 99.98   |
| 2     | 2=NOT APPLICABLE | 1         | 0.02    | 100.00  |

Variable Name: R5\_C\_GRPTH2014\_05\_1

Variable Number: 307

N: 4062

Width: 8

Type: Num

Format: YESNO

Label: Recvd Group Therapy in 2014 (Type=Private, first provider)

User Note: Indicates received group therapy in 2014 from first private business provider

mentioned.

Construct Specs: If C\_ProvType2014\_05\_1 =1 and corresponding G36\_g=1,

C\_GrpTh2014\_05\_1=1.

| VALUE | VLABEL         | FREQUENCY | PERCENT | CUM_PCT |
|-------|----------------|-----------|---------|---------|
|       | .=LOGICAL SKIP | 4,006     | 98.62   | 98.62   |
| 0     | 0=NO           | 43        | 1.06    | 99.68   |
| 1     | 1=YES          | 13        | 0.32    | 100.00  |

Variable Name: R5\_C\_WRKAS2014\_05\_1

Variable Number: 308

N: 4062

Width: 8

Type: Num

Format: YESNO

Label: Recvd Work Assessment in 2014 (Type=Private, first provider)

User Note: Indicates received work assessment in 2014 from first private business

provider mentioned.

Construct Specs: If C\_ProvType2014\_05\_1 =1 and corresponding G36\_h=1,

C\_WRKAS2014\_05\_1.

| VALUE | VLABEL           | FREQUENCY | PERCENT | CUM_PCT |
|-------|------------------|-----------|---------|---------|
|       | .=LOGICAL SKIP   | 4,006     | 98.62   | 98.62   |
| .D    | .D=DON'T KNOW    | 2         | 0.05    | 98.67   |
| 0     | 0=NO             | 13        | 0.32    | 98.99   |
| 1     | 1=YES            | 40        | 0.98    | 99.98   |
| 2     | 2=NOT APPLICABLE | 1         | 0.02    | 100.00  |

Variable Name: R5\_C\_FNDJOB2014\_05\_1

Variable Number: 309

N: 4062

Width: 8

Type: Num

Format: YESNO

Label: Recvd Help Finding Job in 2014 (Type=Private, first provider)

User Note: Indicates received help to find a job in 2014 from first private business

provider mentioned.

Construct Specs: If C\_ProvType2014\_05\_1 = 1 and corresponding G36\_i=1,

C\_FNDJOB2014\_05\_1.

| VALUE | VLABEL           | FREQUENCY | PERCENT | CUM_PCT |
|-------|------------------|-----------|---------|---------|
|       | .=LOGICAL SKIP   | 4,006     | 98.62   | 98.62   |
| 0     | 0=NO             | 19        | 0.47    | 99.09   |
| 1     | 1=YES            | 36        | 0.89    | 99.98   |
| 2     | 2=NOT APPLICABLE | 1         | 0.02    | 100.00  |

Variable Name: R5\_C\_JOBTRN2014\_05\_1

Variable Number: 310

N: 4062

Width: 8

Type: Num

Format: YESNO

Label: Recvd Job Training in 2014 (Type=Private, first provider)

User Note: Indicates received job training in 2014 from first private business provider

mentioned.

Construct Specs: If C\_ProvType2014\_05\_1 = 1 and corresponding G36\_j=1,

C\_JOBTRN2014\_05\_1.

| VALUE | VLABEL           | FREQUENCY | PERCENT | CUM_PCT |
|-------|------------------|-----------|---------|---------|
|       | .=LOGICAL SKIP   | 4,006     | 98.62   | 98.62   |
| 0     | 0=NO             | 22        | 0.54    | 99.16   |
| 1     | 1=YES            | 33        | 0.81    | 99.98   |
| 2     | 2=NOT APPLICABLE | 1         | 0.02    | 100.00  |

Variable Name: R5\_C\_JOBMD2014\_05\_1

Variable Number: 311

N: 4062

Width: 8

Type: Num

Format: YESNO

Label: Recvd Advice for Modifying Job in 2014 (Type=Private, first provider)

User Note: Indicates received advice about modifying work place in 2014 from first

private business provider mentioned.

Construct Specs: If C\_ProvType2014\_05\_1 =1 and corresponding G36\_k=1,

C\_JOBMD2014\_05\_1.

| VALUE | VLABEL           | FREQUENCY | PERCENT | CUM_PCT |
|-------|------------------|-----------|---------|---------|
|       | .=LOGICAL SKIP   | 4,006     | 98.62   | 98.62   |
| .D    | .D=DON'T KNOW    | 2         | 0.05    | 98.67   |
| 0     | 0=NO             | 26        | 0.64    | 99.31   |
| 1     | 1=YES            | 27        | 0.66    | 99.98   |
| 2     | 2=NOT APPLICABLE | 1         | 0.02    | 100.00  |

Variable Name: R5\_C\_JOBCCH2014\_05\_1

Variable Number: 312

N: 4062

Width: 8

Type: Num

Format: YESNO

Label: Recvd Job Coaching in 2014 (Type=Private, first provider)

User Note: Indicates received job coaching in 2014 from first private business provider

mentioned.

Construct Specs: If C\_ProvType2014\_05\_1 =1 and corresponding G36\_l=1,

C\_JOBCCH2014\_05\_05\_1.

| VALUE | VLABEL           | FREQUENCY | PERCENT | CUM_PCT |
|-------|------------------|-----------|---------|---------|
|       | .=LOGICAL SKIP   | 4,006     | 98.62   | 98.62   |
| 0     | 0=NO             | 14        | 0.34    | 98.97   |
| 1     | 1=YES            | 41        | 1.01    | 99.98   |
| 2     | 2=NOT APPLICABLE | 1         | 0.02    | 100.00  |

Variable Name: R5\_C\_OTHR2014\_05\_1

Variable Number: 313

N: 4062

Width: 8

Type: Num

Format: YESNO

Label: Recvd Other Service in 2014 (Type=Private, first provider)

User Note: Indicates received something else in 2014 from first private business provider

mentioned.

Construct Specs: If C\_ProvType2014\_05\_1 =1 and corresponding G36\_m=1,

C\_OTHR2014\_05\_1.

| VALUE | VLABEL         | FREQUENCY | PERCENT | CUM_PCT |
|-------|----------------|-----------|---------|---------|
|       | .=LOGICAL SKIP | 4,006     | 98.62   | 98.62   |
| .D    | .D=DON'T KNOW  | 1         | 0.02    | 98.65   |
| 0     | 0=NO           | 53        | 1.30    | 99.95   |
| 1     | 1=YES          | 2         | 0.05    | 100.00  |

Variable Name: R5\_C\_PHYTH2014\_07\_1

Variable Number: 314

N: 4062

Width: 8

Type: Num

Format: YESNO

Label: Recvd Physical Therapy in 2014 (Type=School, first provider)

User Note: Indicates received physical therapy in 2014 from first school provider

mentioned.

Construct Specs: If C\_ProvType2014\_07\_1 =1 and corresponding G36\_a=1,

C\_PhyTh2014\_07\_1=1.

| VALUE | VLABEL           | FREQUENCY | PERCENT | CUM_PCT |
|-------|------------------|-----------|---------|---------|
|       | .=LOGICAL SKIP   | 3,996     | 98.38   | 98.38   |
| 0     | 0=NO             | 59        | 1.45    | 99.83   |
| 1     | 1=YES            | 6         | 0.15    | 99.98   |
| 2     | 2=NOT APPLICABLE | 1         | 0.02    | 100.00  |

Variable Name: R5\_C\_OCCTH2014\_07\_1

Variable Number: 315

N: 4062

Width: 8

Type: Num

Format: YESNO

Label: Recvd Occupational Therapy in 2014 (Type=School, first provider)

User Note: Indicates received occupational therapy in 2014 from first school provider

mentioned.

Construct Specs: If C\_ProvType2014\_07\_1 =1 and corresponding G36\_b=1,

C\_OccTh2014\_07\_1=1.

| VALUE | VLABEL           | FREQUENCY | PERCENT | CUM_PCT |
|-------|------------------|-----------|---------|---------|
|       | .=LOGICAL SKIP   | 3,996     | 98.38   | 98.38   |
| 0     | 0=NO             | 51        | 1.26    | 99.63   |
| 1     | 1=YES            | 13        | 0.32    | 99.95   |
| 2     | 2=NOT APPLICABLE | 2         | 0.05    | 100.00  |

Variable Name: R5\_C\_SPCHTH2014\_07\_1

Variable Number: 316

N: 4062

Width: 8

Type: Num

Format: YESNO

Label: Recvd Speech Therapy in 2014 (Type=School, first provider)

User Note: Indicates received speech therapy in 2014 from first school provider

mentioned.

Construct Specs: If C\_ProvType2014\_07\_1 =1 and corresponding G36\_c=1,

C\_SpchTh2014\_07\_1=1.

| VALUE | VLABEL           | FREQUENCY | PERCENT | CUM_PCT |
|-------|------------------|-----------|---------|---------|
|       | .=LOGICAL SKIP   | 3,996     | 98.38   | 98.38   |
| 0     | 0=NO             | 49        | 1.21    | 99.58   |
| 1     | 1=YES            | 16        | 0.39    | 99.98   |
| 2     | 2=NOT APPLICABLE | 1         | 0.02    | 100.00  |

Variable Name: R5\_C\_MED2014\_07\_1

Variable Number: 317

N: 4062

Width: 8

Type: Num

Format: YESNO

Label: Recvd Medical Procedure in 2014 (Type=School, first provider)

User Note: Indicates received medical procedure in 2014 from first school provider

mentioned.

Construct Specs: If C\_ProvType2014\_07\_1 =1 and corresponding G36\_d=1,

C\_Med2014\_07\_1=1.

| VALUE | VLABEL           | FREQUENCY | PERCENT | CUM_PCT |
|-------|------------------|-----------|---------|---------|
|       | .=LOGICAL SKIP   | 3,996     | 98.38   | 98.38   |
| 0     | 0=NO             | 57        | 1.40    | 99.78   |
| 1     | 1=YES            | 8         | 0.20    | 99.98   |
| 2     | 2=NOT APPLICABLE | 1         | 0.02    | 100.00  |

Variable Name: R5\_C\_EQUIP2014\_07\_1

Variable Number: 318

N: 4062

Width: 8

Type: Num

Format: YESNO

Label: Recvd Special Equipment in 2014 (Type=School, first provider)

User Note: Indicates received special equipment in 2014 from first school provider

mentioned.

Construct Specs: If C\_ProvType2014\_07\_1 =1 and corresponding G36\_e=1,

C\_Equip2014\_07\_1=1.

| VALUE | VLABEL         | FREQUENCY | PERCENT | CUM_PCT |
|-------|----------------|-----------|---------|---------|
|       | .=LOGICAL SKIP | 3,996     | 98.38   | 98.38   |
| .D    | .D=DON'T KNOW  | 2         | 0.05    | 98.42   |
| 0     | 0=NO           | 58        | 1.43    | 99.85   |
| 1     | 1=YES          | 6         | 0.15    | 100.00  |

Variable Name: R5\_C\_COUN2014\_07\_1

Variable Number: 319

N: 4062

Width: 8

Type: Num

Format: YESNO

Label: Recvd Counseling in 2014 (Type=School, first provider)

User Note: Indicates received personal counseling in 2014 from first school provider

mentioned.

Construct Specs: If C\_ProvType2014\_07\_1 = 1 and corresponding G36\_f=1,

C\_Coun2014\_07\_1=1.

| VALUE | VLABEL           | FREQUENCY | PERCENT | CUM_PCT |
|-------|------------------|-----------|---------|---------|
|       | .=LOGICAL SKIP   | 3,996     | 98.38   | 98.38   |
| .D    | .D=DON'T KNOW    | 1         | 0.02    | 98.40   |
| 0     | 0=NO             | 51        | 1.26    | 99.66   |
| 1     | 1=YES            | 13        | 0.32    | 99.98   |
| 2     | 2=NOT APPLICABLE | 1         | 0.02    | 100.00  |

Variable Name: R5\_C\_GRPTH2014\_07\_1

Variable Number: 320

N: 4062

Width: 8

Type: Num

Format: YESNO

Label: Recvd Group Therapy in 2014 (Type=School, first provider)

User Note: Indicates received group therapy in 2014 from first school provider

mentioned.

Construct Specs: If C\_ProvType2014\_07\_1 =1 and corresponding G36\_g=1,

C\_GrpTh2014\_07\_1=1.

| VALUE | VLABEL           | FREQUENCY | PERCENT | CUM_PCT |
|-------|------------------|-----------|---------|---------|
|       | .=LOGICAL SKIP   | 3,996     | 98.38   | 98.38   |
| .D    | .D=DON'T KNOW    | 1         | 0.02    | 98.40   |
| 0     | 0=NO             | 61        | 1.50    | 99.90   |
| 1     | 1=YES            | 3         | 0.07    | 99.98   |
| 2     | 2=NOT APPLICABLE | 1         | 0.02    | 100.00  |

Variable Name: R5\_C\_WRKAS2014\_07\_1

Variable Number: 321

N: 4062

Width: 8

Type: Num

Format: YESNO

Label: Recvd Work Assessment in 2014 (Type=School, first provider)

User Note: Indicates received work assessment in 2014 from first school provider

mentioned.

Construct Specs: If C\_ProvType2014\_07\_1 =1 and corresponding G36\_h=1,

C\_WRKAS2014\_07\_1.

| VALUE | VLABEL           | FREQUENCY | PERCENT | CUM_PCT |
|-------|------------------|-----------|---------|---------|
|       | .=LOGICAL SKIP   | 3,996     | 98.38   | 98.38   |
| .D    | .D=DON'T KNOW    | 3         | 0.07    | 98.45   |
| 0     | 0=NO             | 45        | 1.11    | 99.56   |
| 1     | 1=YES            | 17        | 0.42    | 99.98   |
| 2     | 2=NOT APPLICABLE | 1         | 0.02    | 100.00  |

Variable Name: R5\_C\_FNDJOB2014\_07\_1

Variable Number: 322

N: 4062

Width: 8

Type: Num

Format: YESNO

Label: Recvd Help Finding Job in 2014 (Type=School, first provider)

User Note: Indicates received help to find a job in 2014 from first school provider

mentioned.

Construct Specs: If C\_ProvType2014\_07\_1 = 1 and corresponding G36\_i=1,

C\_FNDJOB2014\_07\_1.

| VALUE | VLABEL           | FREQUENCY | PERCENT | CUM_PCT |
|-------|------------------|-----------|---------|---------|
|       | .=LOGICAL SKIP   | 3,996     | 98.38   | 98.38   |
| 0     | 0=NO             | 50        | 1.23    | 99.61   |
| 1     | 1=YES            | 15        | 0.37    | 99.98   |
| 2     | 2=NOT APPLICABLE | 1         | 0.02    | 100.00  |

Variable Name: R5\_C\_JOBTRN2014\_07\_1

Variable Number: 323

N: 4062

Width: 8

Type: Num

Format: YESNO

Label: Recvd Job Training in 2014 (Type=School, first provider)

User Note: Indicates received job training in 2014 from first school provider mentioned.

Construct Specs: If C\_ProvType2014\_07\_1 = 1 and corresponding G36\_j=1,

C\_JOBTRN2014\_07\_1.

| VALUE | VLABEL           | FREQUENCY | PERCENT | CUM_PCT |
|-------|------------------|-----------|---------|---------|
|       | .=LOGICAL SKIP   | 3,996     | 98.38   | 98.38   |
| 0     | 0=NO             | 15        | 0.37    | 98.74   |
| 1     | 1=YES            | 50        | 1.23    | 99.98   |
| 2     | 2=NOT APPLICABLE | 1         | 0.02    | 100.00  |

Variable Name: R5\_C\_JOBMD2014\_07\_1

Variable Number: 324

N: 4062

Width: 8

Type: Num

Format: YESNO

Label: Recvd Advice for Modifying Job in 2014 (Type=School, first provider)

User Note: Indicates received advice about modifying work place in 2014 from first

school provider mentioned.

Construct Specs: If C\_ProvType2014\_07\_1 =1 and corresponding G36\_k=1,

C\_JOBMD2014\_07\_1.

| VALUE | VLABEL           | FREQUENCY | PERCENT | CUM_PCT |
|-------|------------------|-----------|---------|---------|
|       | .=LOGICAL SKIP   | 3,996     | 98.38   | 98.38   |
| .D    | .D=DON'T KNOW    | 2         | 0.05    | 98.42   |
| 0     | 0=NO             | 48        | 1.18    | 99.61   |
| 1     | 1=YES            | 15        | 0.37    | 99.98   |
| 2     | 2=NOT APPLICABLE | 1         | 0.02    | 100.00  |

Variable Name: R5\_C\_JOBCCH2014\_07\_1

Variable Number: 325

N: 4062

Width: 8

Type: Num

Format: YESNO

Label: Recvd Job Coaching in 2014 (Type=School, first provider)

User Note: Indicates received job coaching in 2014 from first school provider mentioned.

Construct Specs: If C\_ProvType2014\_07\_1 =1 and corresponding G36\_l=1,

C\_JOBCCH2014\_07\_07\_1.

| VALUE | VLABEL           | FREQUENCY | PERCENT | CUM_PCT |
|-------|------------------|-----------|---------|---------|
|       | .=LOGICAL SKIP   | 3,996     | 98.38   | 98.38   |
| 0     | 0=NO             | 34        | 0.84    | 99.21   |
| 1     | 1=YES            | 31        | 0.76    | 99.98   |
| 2     | 2=NOT APPLICABLE | 1         | 0.02    | 100.00  |

Variable Name: R5\_C\_OTHR2014\_07\_1

Variable Number: 326

N: 4062

Width: 8

Type: Num

Format: YESNO

Label: Recvd Other Service in 2014 (Type=School, first provider)

User Note: Indicates received something else in 2014 from first school provider

mentioned.

Construct Specs: If C\_ProvType2014\_07\_1 =1 and corresponding G36\_m=1,

C\_OTHR2014\_07\_1.

| VALUE | VLABEL         | FREQUENCY | PERCENT | CUM_PCT |
|-------|----------------|-----------|---------|---------|
|       | .=LOGICAL SKIP | 3,996     | 98.38   | 98.38   |
| 0     | 0=NO           | 59        | 1.45    | 99.83   |
| 1     | 1=YES          | 7         | 0.17    | 100.00  |

Variable Name: R5\_C\_PHYTH2014\_10\_1

Variable Number: 327

N: 4062

Width: 8

Type: Num

Format: YESNO

Label: Recvd Physical Therapy in 2014 (Type=Clinic/Hosp/MD, first provider)

User Note: Indicates received physical therapy in 2014 from first clinic/hospital/MD

provider mentioned.

Construct Specs: If C\_ProvType2014\_10\_1 =1 and corresponding G36\_a=1,

C\_PhyTh2014\_10\_1=1.

| VALUE | VLABEL           | FREQUENCY | PERCENT | CUM_PCT |
|-------|------------------|-----------|---------|---------|
|       | .=LOGICAL SKIP   | 3,158     | 77.74   | 77.74   |
| .D    | .D=DON'T KNOW    | 6         | 0.15    | 77.89   |
| 0     | 0=NO             | 695       | 17.11   | 95.00   |
| 1     | 1=YES            | 199       | 4.90    | 99.90   |
| 2     | 2=NOT APPLICABLE | 4         | 0.10    | 100.00  |

Variable Name: R5\_C\_OCCTH2014\_10\_1

Variable Number: 328

N: 4062

Width: 8

Type: Num

Format: YESNO

Label: Recvd Occupational Therapy in 2014 (Type=Clinic/Hosp/MD, first

provider)

User Note: Indicates received occupational therapy in 2014 from first clinic/hospital/MD

provider mentioned.

Construct Specs: If C\_ProvType2014\_10\_1 =1 and corresponding G36\_b=1,

C\_OccTh2014\_10\_1=1.

| VALUE | VLABEL           | FREQUENCY | PERCENT | CUM_PCT |
|-------|------------------|-----------|---------|---------|
|       | .=LOGICAL SKIP   | 3,158     | 77.74   | 77.74   |
| .D    | .D=DON'T KNOW    | 5         | 0.12    | 77.87   |
| 0     | 0=NO             | 791       | 19.47   | 97.34   |
| 1     | 1=YES            | 103       | 2.54    | 99.88   |
| 2     | 2=NOT APPLICABLE | 5         | 0.12    | 100.00  |
|       |                  |           |         |         |

Variable Name: R5\_C\_SPCHTH2014\_10\_1

Variable Number: 329

N: 4062

Width: 8

Type: Num

Format: YESNO

Label: Recvd Speech Therapy in 2014 (Type=Clinic/Hosp/MD, first provider)

User Note: Indicates received speech therapy in 2014 from first clinic/hospital/MD

provider mentioned.

Construct Specs: If C\_ProvType2014\_10\_1 =1 and corresponding G36\_c=1,

C\_SpchTh2014\_10\_1=1.

| VALUE | VLABEL           | FREQUENCY | PERCENT | CUM_PCT |
|-------|------------------|-----------|---------|---------|
|       | .=LOGICAL SKIP   | 3,158     | 77.74   | 77.74   |
| .D    | .D=DON'T KNOW    | 3         | 0.07    | 77.82   |
| 0     | 0=NO             | 866       | 21.32   | 99.14   |
| 1     | 1=YES            | 30        | 0.74    | 99.88   |
| 2     | 2=NOT APPLICABLE | 5         | 0.12    | 100.00  |

Variable Name: R5\_C\_MED2014\_10\_1

Variable Number: 330

N: 4062

Width: 8

Type: Num

Format: YESNO

Label: Recvd Medical Procedure in 2014 (Type=Clinic/Hosp/MD, first provider)

User Note: Indicates received medical procedure in 2014 from first clinic/hospital/MD

provider mentioned.

Construct Specs: If C\_ProvType2014\_10\_1 =1 and corresponding G36\_d=1,

C\_Med2014\_10\_1=1.

| VALUE | VLABEL           | FREQUENCY | PERCENT | CUM_PCT |
|-------|------------------|-----------|---------|---------|
|       | .=LOGICAL SKIP   | 3,158     | 77.74   | 77.74   |
| .D    | .D=DON'T KNOW    | 5         | 0.12    | 77.87   |
| 0     | 0=NO             | 205       | 5.05    | 82.91   |
| 1     | 1=YES            | 691       | 17.01   | 99.93   |
| 2     | 2=NOT APPLICABLE | 3         | 0.07    | 100.00  |

Variable Name: R5\_C\_EQUIP2014\_10\_1

Variable Number: 331

N: 4062

Width: 8

Type: Num

Format: YESNO

Label: Recvd Special Equipment in 2014 (Type=Clinic/Hosp/MD, first provider)

User Note: Indicates received special equipment in 2014 from first clinic/hospital/MD

provider mentioned.

Construct Specs: If C\_ProvType2014\_10\_1 =1 and corresponding G36\_e=1,

C\_Equip2014\_10\_1=1.

| VALUE | VLABEL           | FREQUENCY | PERCENT | CUM_PCT |
|-------|------------------|-----------|---------|---------|
|       | .=LOGICAL SKIP   | 3,158     | 77.74   | 77.74   |
| .D    | .D=DON'T KNOW    | 3         | 0.07    | 77.82   |
| 0     | 0=NO             | 694       | 17.09   | 94.90   |
| 1     | 1=YES            | 205       | 5.05    | 99.95   |
| 2     | 2=NOT APPLICABLE | 2         | 0.05    | 100.00  |

Variable Name: R5\_C\_COUN2014\_10\_1

Variable Number: 332

N: 4062

Width: 8

Type: Num

Format: YESNO

Label: Recvd Counseling in 2014 (Type=Clinic/Hosp/MD, first provider)

User Note: Indicates received personal counseling in 2014 from first clinic/hospital/MD

provider mentioned.

Construct Specs: If C\_ProvType2014\_10\_1 = 1 and corresponding G36\_f=1,

C\_Coun2014\_10\_1=1.

| VALUE | VLABEL           | FREQUENCY | PERCENT | CUM_PCT |
|-------|------------------|-----------|---------|---------|
| •     | .=LOGICAL SKIP   | 3,158     | 77.74   | 77.74   |
| .D    | .D=DON'T KNOW    | 3         | 0.07    | 77.82   |
| 0     | 0=NO             | 406       | 10.00   | 87.81   |
| 1     | 1=YES            | 493       | 12.14   | 99.95   |
| 2     | 2=NOT APPLICABLE | 2         | 0.05    | 100.00  |

Variable Name: R5\_C\_GRPTH2014\_10\_1

Variable Number: 333

N: 4062

Width: 8

Type: Num

Format: YESNO

Label: Recvd Group Therapy in 2014 (Type=Clinic/Hosp/MD, first provider)

User Note: Indicates received group therapy in 2014 from first clinic/hospital/MD

provider mentioned.

Construct Specs: If C\_ProvType2014\_10\_1 =1 and corresponding G36\_g=1,

C\_GrpTh2014\_10\_1=1.

| VALUE | VLABEL           | FREQUENCY | PERCENT | CUM_PCT |
|-------|------------------|-----------|---------|---------|
|       | .=LOGICAL SKIP   | 3,158     | 77.74   | 77.74   |
| .D    | .D=DON'T KNOW    | 3         | 0.07    | 77.82   |
| 0     | 0=NO             | 766       | 18.86   | 96.68   |
| 1     | 1=YES            | 132       | 3.25    | 99.93   |
| 2     | 2=NOT APPLICABLE | 3         | 0.07    | 100.00  |

Variable Name: R5\_C\_WRKAS2014\_10\_1

Variable Number: 334

N: 4062

Width: 8

Type: Num

Format: YESNO

Label: Recvd Work Assessment in 2014 (Type=Clinic/Hosp/MD, first provider)

User Note: Indicates received work assessment in 2014 from first clinic/hospital/MD

provider mentioned.

Construct Specs: If C\_ProvType2014\_10\_1 =1 and corresponding G36\_h=1,

C\_WRKAS2014\_10\_1.

| VALUE | VLABEL           | FREQUENCY | PERCENT | CUM_PCT |
|-------|------------------|-----------|---------|---------|
|       | .=LOGICAL SKIP   | 3,158     | 77.74   | 77.74   |
| .D    | .D=DON'T KNOW    | 11        | 0.27    | 78.02   |
| 0     | 0=NO             | 830       | 20.43   | 98.45   |
| 1     | 1=YES            | 59        | 1.45    | 99.90   |
| 2     | 2=NOT APPLICABLE | 4         | 0.10    | 100.00  |

Variable Name: R5\_C\_FNDJOB2014\_10\_1

Variable Number: 335

N: 4062

Width: 8

Type: Num

Format: YESNO

Label: Recvd Help Finding Job in 2014 (Type=Clinic/Hosp/MD, first provider)

User Note: Indicates received help to find a job in 2014 from first clinic/hospital/MD

provider mentioned.

Construct Specs: If C\_ProvType2014\_10\_1 = 1 and corresponding G36\_i=1,

C\_FNDJOB2014\_10\_1.

| VALUE | VLABEL           | FREQUENCY | PERCENT | CUM_PCT |
|-------|------------------|-----------|---------|---------|
|       | .=LOGICAL SKIP   | 3,158     | 77.74   | 77.74   |
| .D    | .D=DON'T KNOW    | 2         | 0.05    | 77.79   |
| 0     | 0=NO             | 870       | 21.42   | 99.21   |
| 1     | 1=YES            | 26        | 0.64    | 99.85   |
| 2     | 2=NOT APPLICABLE | 6         | 0.15    | 100.00  |

Variable Name: R5\_C\_JOBTRN2014\_10\_1

Variable Number: 336

N: 4062

Width: 8

Type: Num

Format: YESNO

Label: Recvd Job Training in 2014 (Type=Clinic/Hosp/MD, first provider)

User Note: Indicates received job training in 2014 from first clinic/hospital/MD provider

mentioned.

Construct Specs: If C\_ProvType2014\_10\_1 = 1 and corresponding G36\_j=1,

C\_JOBTRN2014\_10\_1.

| VALUE | VLABEL           | FREQUENCY | PERCENT | CUM_PCT |
|-------|------------------|-----------|---------|---------|
|       | .=LOGICAL SKIP   | 3,158     | 77.74   | 77.74   |
| .D    | .D=DON'T KNOW    | 2         | 0.05    | 77.79   |
| 0     | 0=NO             | 880       | 21.66   | 99.46   |
| 1     | 1=YES            | 16        | 0.39    | 99.85   |
| 2     | 2=NOT APPLICABLE | 6         | 0.15    | 100.00  |

Variable Name: R5\_C\_JOBMD2014\_10\_1

Variable Number: 337

N: 4062

Width: 8

Type: Num

Format: YESNO

Label: Recvd Advice for Modifying Job in 2014 (Type=Clinic/Hosp/MD, first

provider)

User Note: Indicates received advice about modifying work place in 2014 from first

clinic/hospital/MD provider mentioned.

Construct Specs: If C ProvType2014 10 1 = 1 and corresponding G36 k=1,

C\_JOBMD2014\_10\_1.

| VALUE | VLABEL           | FREQUENCY | PERCENT | CUM_PCT |
|-------|------------------|-----------|---------|---------|
|       | .=LOGICAL SKIP   | 3,158     | 77.74   | 77.74   |
| .D    | .D=DON'T KNOW    | 6         | 0.15    | 77.89   |
| 0     | 0=NO             | 837       | 20.61   | 98.50   |
| 1     | 1=YES            | 53        | 1.30    | 99.80   |
| 2     | 2=NOT APPLICABLE | 8         | 0.20    | 100.00  |

Variable Name: R5\_C\_JOBCCH2014\_10\_1

Variable Number: 338

N: 4062

Width: 8

Type: Num

Format: YESNO

Label: Recvd Job Coaching in 2014 (Type=Clinic/Hosp/MD, first provider)

User Note: Indicates received job coaching in 2014 from first clinic/hospital/MD

provider mentioned.

Construct Specs: If C\_ProvType2014\_10\_1 = 1 and corresponding G36\_1=1,

C\_JOBCCH2014\_10\_10\_1.

| VALUE | VLABEL           | FREQUENCY | PERCENT | CUM_PCT |
|-------|------------------|-----------|---------|---------|
|       | .=LOGICAL SKIP   | 3,158     | 77.74   | 77.74   |
| .D    | .D=DON'T KNOW    | 1         | 0.02    | 77.77   |
| 0     | 0=NO             | 865       | 21.29   | 99.06   |
| 1     | 1=YES            | 28        | 0.69    | 99.75   |
| 2     | 2=NOT APPLICABLE | 10        | 0.25    | 100.00  |

Variable Name: R5\_C\_OTHR2014\_10\_1

Variable Number: 339

N: 4062

Width: 8

Type: Num

Format: YESNO

Label: Recvd Other Service in 2014 (Type=Clinic/Hosp/MD, first provider)

User Note: Indicates received something else in 2014 from first clinic/hospital/MD

provider mentioned.

Construct Specs: If C\_ProvType2014\_10\_1 =1 and corresponding G36\_m=1,

C\_OTHR2014\_10\_1.

| VALUE | VLABEL           | FREQUENCY | PERCENT | CUM_PCT |
|-------|------------------|-----------|---------|---------|
|       | .=LOGICAL SKIP   | 3,158     | 77.74   | 77.74   |
| .D    | .D=DON'T KNOW    | 2         | 0.05    | 77.79   |
| 0     | 0=NO             | 884       | 21.76   | 99.56   |
| 1     | 1=YES            | 17        | 0.42    | 99.98   |
| 2     | 2=NOT APPLICABLE | 1         | 0.02    | 100.00  |

Variable Name: R5\_C\_PHYTH2014\_10\_2

Variable Number: 340

N: 4062

Width: 8

Type: Num

Format: YESNO

Label: Recvd Physical Therapy in 2014 (Type=Clinic/Hosp/MD, second provider)

User Note: Indicates received physical therapy in 2014 from second clinic/hospital/MD

provider mentioned..

Construct Specs: If C\_ProvType2014\_10\_2 = 1 and corresponding G36\_a=1,

C\_PhyTh2014\_10\_2=1.

| VALUE | VLABEL         | FREQUENCY | PERCENT | CUM_PCT |
|-------|----------------|-----------|---------|---------|
|       | .=LOGICAL SKIP | 3,821     | 94.07   | 94.07   |
| .D    | .D=DON'T KNOW  | 1         | 0.02    | 94.09   |
| 0     | 0=NO           | 198       | 4.87    | 98.97   |
| 1     | 1=YES          | 42        | 1.03    | 100.00  |

Variable Name: R5\_C\_OCCTH2014\_10\_2

Variable Number: 341

N: 4062

Width: 8

Type: Num

Format: YESNO

Label: Recvd Occupational Therapy in 2014 (Type=Clinic/Hosp/MD, second

provider)

User Note: Indicates received occupational therapy in 2014 from second

clinic/hospital/MD provider mentioned.

Construct Specs: If C ProvType2014 10 2 = 1 and corresponding G36 b=1,

C\_OccTh2014\_10\_2=1.

| VALUE | VLABEL           | FREQUENCY | PERCENT | CUM_PCT |
|-------|------------------|-----------|---------|---------|
|       | .=LOGICAL SKIP   | 3,821     | 94.07   | 94.07   |
| .D    | .D=DON'T KNOW    | 1         | 0.02    | 94.09   |
| 0     | 0=NO             | 215       | 5.29    | 99.38   |
| 1     | 1=YES            | 23        | 0.57    | 99.95   |
| 2     | 2=NOT APPLICABLE | 2         | 0.05    | 100.00  |

Variable Name: R5\_C\_SPCHTH2014\_10\_2

Variable Number: 342

N: 4062

Width: 8

Type: Num

Format: YESNO

Label: Recvd Speech Therapy in 2014 (Type=Clinic/Hosp/MD, second provider)

User Note: Indicates received speech therapy in 2014 from second clinic/hospital/MD

provider mentioned.

Construct Specs: If C\_ProvType2014\_10\_2 =1 and corresponding G36\_c=1,

C\_SpchTh2014\_10\_2=1.

| VALUE | VLABEL           | FREQUENCY | PERCENT | CUM_PCT |
|-------|------------------|-----------|---------|---------|
|       | .=LOGICAL SKIP   | 3,821     | 94.07   | 94.07   |
| 0     | 0=NO             | 237       | 5.83    | 99.90   |
| 1     | 1=YES            | 2         | 0.05    | 99.95   |
| 2     | 2=NOT APPLICABLE | 2         | 0.05    | 100.00  |

Variable Name: R5\_C\_MED2014\_10\_2

Variable Number: 343

N: 4062

Width: 8

Type: Num

Format: YESNO

Label: Recvd Medical Procedure in 2014 (Type=Clinic/Hosp/MD, second provider)

User Note: Indicates received medical procedure in 2014 from second

clinic/hospital/MD provider mentioned.

Construct Specs: If C\_ProvType2014\_10\_2 =1 and corresponding G36\_d=1,

C\_Med2014\_10\_2=1.

| VALUE | VLABEL         | FREQUENCY | PERCENT | CUM_PCT |
|-------|----------------|-----------|---------|---------|
|       | .=LOGICAL SKIP | 3,821     | 94.07   | 94.07   |
| 0     | 0=NO           | 46        | 1.13    | 95.20   |
| 1     | 1=YES          | 195       | 4.80    | 100.00  |

Variable Name: R5\_C\_EQUIP2014\_10\_2

Variable Number: 344

N: 4062

Width: 8

Type: Num

Format: YESNO

Label: Recvd Special Equipment in 2014 (Type=Clinic/Hosp/MD, second provider)

User Note: Indicates received special equipment in 2014 from second clinic/hospital/MD

provider mentioned.

Construct Specs: If C\_ProvType2014\_10\_2 =1 and corresponding G36\_e=1,

C\_Equip2014\_10\_2=1.

| VALUE | VLABEL           | FREQUENCY | PERCENT | CUM_PCT |
|-------|------------------|-----------|---------|---------|
|       | .=LOGICAL SKIP   | 3,821     | 94.07   | 94.07   |
| 0     | 0=NO             | 190       | 4.68    | 98.74   |
| 1     | 1=YES            | 50        | 1.23    | 99.98   |
| 2     | 2=NOT APPLICABLE | 1         | 0.02    | 100.00  |

Variable Name: R5\_C\_COUN2014\_10\_2

Variable Number: 345

N: 4062

Width: 8

Type: Num

Format: YESNO

Label: Recvd Counseling in 2014 (Type=Clinic/Hosp/MD, second provider)

User Note: Indicates received personal counseling in 2014 from second

clinic/hospital/MD provider mentioned.

Construct Specs: If C\_ProvType2014\_10\_2 = 1 and corresponding G36\_f=1,

C\_Coun2014\_10\_2=1.

| VALUE | VLABEL           | FREQUENCY | PERCENT | CUM_PCT |
|-------|------------------|-----------|---------|---------|
|       | .=LOGICAL SKIP   | 3,821     | 94.07   | 94.07   |
| .D    | .D=DON'T KNOW    | 2         | 0.05    | 94.12   |
| 0     | 0=NO             | 125       | 3.08    | 97.19   |
| 1     | 1=YES            | 113       | 2.78    | 99.98   |
| 2     | 2=NOT APPLICABLE | 1         | 0.02    | 100.00  |

Variable Name: R5\_C\_GRPTH2014\_10\_2

Variable Number: 346

N: 4062

Width: 8

Type: Num

Format: YESNO

Label: Recvd Group Therapy in 2014 (Type=Clinic/Hosp/MD, second provider)

User Note: Indicates received group therapy in 2014 from second clinic/hospital/MD

provider mentioned.

Construct Specs: If C\_ProvType2014\_10\_2 =1 and corresponding G36\_g=1,

C\_GrpTh2014\_10\_2=1.

| VALUE | VLABEL           | FREQUENCY | PERCENT | CUM_PCT |
|-------|------------------|-----------|---------|---------|
|       | .=LOGICAL SKIP   | 3,821     | 94.07   | 94.07   |
| 0     | 0=NO             | 213       | 5.24    | 99.31   |
| 1     | 1=YES            | 27        | 0.66    | 99.98   |
| 2     | 2=NOT APPLICABLE | 1         | 0.02    | 100.00  |

Variable Name: R5\_C\_WRKAS2014\_10\_2

Variable Number: 347

N: 4062

Width: 8

Type: Num

Format: YESNO

Label: Recvd Work Assessment in 2014 (Type=Clinic/Hosp/MD, second provider)

User Note: Indicates received work assessment in 2014 from second clinic/hospital/MD

provider mentioned.

Construct Specs: If C\_ProvType2014\_20\_2 = 1 and corresponding G36\_h=1,

C\_WRKAS2014\_20\_2.

| VALUE | VLABEL           | FREQUENCY | PERCENT | CUM_PCT |
|-------|------------------|-----------|---------|---------|
|       | .=LOGICAL SKIP   | 3,821     | 94.07   | 94.07   |
| .D    | .D=DON'T KNOW    | 3         | 0.07    | 94.14   |
| 0     | 0=NO             | 222       | 5.47    | 99.61   |
| 1     | 1=YES            | 14        | 0.34    | 99.95   |
| 2     | 2=NOT APPLICABLE | 2         | 0.05    | 100.00  |

Variable Name: R5\_C\_FNDJOB2014\_10\_2

Variable Number: 348

N: 4062

Width: 8

Type: Num

Format: YESNO

Label: Recvd Help Finding Job in 2014 (Type=Clinic/Hosp/MD, second provider)

User Note: Indicates received help to find a job in 2014 from second clinic/hospital/MD

provider mentioned.

Construct Specs: If C\_ProvType2014\_10\_2 = 1 and corresponding G36\_i=1,

C\_FNDJOB2014\_10\_2.

| VALUE | VLABEL           | FREQUENCY | PERCENT | CUM_PCT |
|-------|------------------|-----------|---------|---------|
|       | .=LOGICAL SKIP   | 3,821     | 94.07   | 94.07   |
| .D    | .D=DON'T KNOW    | 1         | 0.02    | 94.09   |
| 0     | 0=NO             | 232       | 5.71    | 99.80   |
| 1     | 1=YES            | 4         | 0.10    | 99.90   |
| 2     | 2=NOT APPLICABLE | 4         | 0.10    | 100.00  |

Variable Name: R5\_C\_JOBTRN2014\_10\_2

Variable Number: 349

N: 4062

Width: 8

Type: Num

Format: YESNO

Label: Recvd Job Training in 2014 (Type=Clinic/Hosp/MD, second provider)

User Note: Indicates received job training in 2014 from second clinic/hospital/MD

provider mentioned.

Construct Specs: If C\_ProvType2014\_10\_2 = 1 and corresponding G36\_j=1,

C\_JOBTRN2014\_10\_2.

| VALUE | VLABEL           | FREQUENCY | PERCENT | CUM_PCT |
|-------|------------------|-----------|---------|---------|
|       | .=LOGICAL SKIP   | 3,821     | 94.07   | 94.07   |
| 0     | 0=NO             | 238       | 5.86    | 99.93   |
| 1     | 1=YES            | 2         | 0.05    | 99.98   |
| 2     | 2=NOT APPLICABLE | 1         | 0.02    | 100.00  |

Variable Name: R5\_C\_JOBMD2014\_10\_2

Variable Number: 350

N: 4062

Width: 8

Type: Num

Format: YESNO

Label: Recvd Advice for Modifying Job in 2014 (Type=Clinic/Hosp/MD, second

provider)

User Note: Indicates received advice about modifying work place in 2014 from second

clinic/hospital/MD provider mentioned.

Construct Specs: If C\_ProvType2014\_10\_2 =1 and corresponding G36\_k=1,

C\_JOBMD2014\_10\_2.

| VALUE | VLABEL           | FREQUENCY | PERCENT | CUM_PCT |
|-------|------------------|-----------|---------|---------|
|       | .=LOGICAL SKIP   | 3,821     | 94.07   | 94.07   |
| .D    | .D=DON'T KNOW    | 1         | 0.02    | 94.09   |
| 0     | 0=NO             | 221       | 5.44    | 99.53   |
| 1     | 1=YES            | 18        | 0.44    | 99.98   |
| 2     | 2=NOT APPLICABLE | 1         | 0.02    | 100.00  |

Variable Name: R5\_C\_JOBCCH2014\_10\_2

Variable Number: 351

N: 4062

Width: 8

Type: Num

Format: YESNO

Label: Recvd Job Coaching in 2014 (Type=Clinic/Hosp/MD, second provider)

User Note: Indicates received job coaching in 2014 from second clinic/hospital/MD

provider mentioned.

Construct Specs: If C\_ProvType2014\_10\_2 = 1 and corresponding G36\_l=1,

C\_JOBCCH2014\_10\_2.

| VALUE | VLABEL           | FREQUENCY | PERCENT | CUM_PCT |
|-------|------------------|-----------|---------|---------|
|       | .=LOGICAL SKIP   | 3,821     | 94.07   | 94.07   |
| .D    | .D=DON'T KNOW    | 1         | 0.02    | 94.09   |
| 0     | 0=NO             | 235       | 5.79    | 99.88   |
| 1     | 1=YES            | 4         | 0.10    | 99.98   |
| 2     | 2=NOT APPLICABLE | 1         | 0.02    | 100.00  |

Variable Name: R5\_C\_OTHR2014\_10\_2

Variable Number: 352

N: 4062

Width: 8

Type: Num

Format: YESNO

Label: Recvd Other Service in 2014 (Type=Clinic/Hosp/MD, second provider)

User Note: Indicates received something else in 2014 from second clinic/hospital/MD

provider mentioned.

Construct Specs: If C\_ProvType2014\_10\_2 =1 and corresponding G36\_m=1,

C\_OTHR2014\_10\_2.

| VALUE | VLABEL         | FREQUENCY | PERCENT | CUM_PCT |
|-------|----------------|-----------|---------|---------|
|       | .=LOGICAL SKIP | 3,821     | 94.07   | 94.07   |
| .D    | .D=DON'T KNOW  | 1         | 0.02    | 94.09   |
| 0     | 0=NO           | 236       | 5.81    | 99.90   |
| 1     | 1=YES          | 4         | 0.10    | 100.00  |

Variable Name: R5\_C\_PHYTH2014\_10\_3

Variable Number: 353

N: 4062

Width: 8

Type: Num

Format: YESNO

Label: Recvd Physical Therapy in 2014 (Type=Clinic/Hosp/MD, third provider)

User Note: Indicates received physical therapy in 2014 from third clinic/hospital/MD

provider mentioned..

Construct Specs: If C\_ProvType2014\_10\_3 =1 and corresponding G36\_a=1,

C\_PhyTh2014\_10\_3=1.

| VALUE | VLABEL           | FREQUENCY | PERCENT | CUM_PCT |
|-------|------------------|-----------|---------|---------|
|       | .=LOGICAL SKIP   | 3,983     | 98.06   | 98.06   |
| 0     | 0=NO             | 67        | 1.65    | 99.70   |
| 1     | 1=YES            | 11        | 0.27    | 99.98   |
| 2     | 2=NOT APPLICABLE | 1         | 0.02    | 100.00  |

Variable Name: R5\_C\_OCCTH2014\_10\_3

Variable Number: 354

N: 4062

Width: 8

Type: Num

Format: YESNO

Label: Recvd Occupational Therapy in 2014 (Type=Clinic/Hosp/MD, third

provider)

User Note: Indicates received occupational therapy in 2014 from third

clinic/hospital/MD provider mentioned.

Construct Specs: If C ProvType2014 10 3 =1 and corresponding G36 b=1,

C\_OccTh2014\_10\_3=1.

| VALUE | VLABEL         | FREQUENCY | PERCENT | CUM_PCT |
|-------|----------------|-----------|---------|---------|
|       | .=LOGICAL SKIP | 3,983     | 98.06   | 98.06   |
| 0     | 0=NO           | 74        | 1.82    | 99.88   |
| 1     | 1=YES          | 5         | 0.12    | 100.00  |

Variable Name: R5\_C\_SPCHTH2014\_10\_3

Variable Number: 355

N: 4062

Width: 8

Type: Num

Format: YESNO

Label: Recvd Speech Therapy in 2014 (Type=Clinic/Hosp/MD, third provider)

User Note: Indicates received speech therapy in 2014 from third clinic/hospital/MD

provider mentioned.

Construct Specs: If C\_ProvType2014\_10\_3 =1 and corresponding G36\_c=1,

C\_SpchTh2014\_10\_3=1.

| VALUE | VLABEL         | FREQUENCY | PERCENT | CUM_PCT |
|-------|----------------|-----------|---------|---------|
|       | .=LOGICAL SKIP | 3,983     | 98.06   | 98.06   |
| 0     | 0=NO           | 77        | 1.90    | 99.95   |
| 1     | 1=YES          | 2         | 0.05    | 100.00  |

Variable Name: R5\_C\_MED2014\_10\_3

Variable Number: 356

N: 4062

Width: 8

Type: Num

Format: YESNO

Label: Recvd Medical Procedure in 2014 (Type=Clinic/Hosp/MD, third provider)

User Note: Indicates received medical procedure in 2014 from third clinic/hospital/MD

provider mentioned.

Construct Specs: If C\_ProvType2014\_10\_3 =1 and corresponding G36\_d=1,

C\_Med2014\_10\_3=1.

| VALUE | VLABEL         | FREQUENCY | PERCENT | CUM_PCT |
|-------|----------------|-----------|---------|---------|
|       | .=LOGICAL SKIP | 3,983     | 98.06   | 98.06   |
| .D    | .D=DON'T KNOW  | 2         | 0.05    | 98.10   |
| 0     | 0=NO           | 17        | 0.42    | 98.52   |
| 1     | 1=YES          | 60        | 1.48    | 100.00  |

Variable Name: R5\_C\_EQUIP2014\_10\_3

Variable Number: 357

N: 4062

Width: 8

Type: Num

Format: YESNO

Label: Recvd Special Equipment in 2014 (Type=Clinic/Hosp/MD, third provider)

User Note: Indicates received special equipment in 2014 from third clinic/hospital/MD

provider mentioned.

Construct Specs: If C\_ProvType2014\_10\_3 =1 and corresponding G36\_e=1,

C\_Equip2014\_10\_3=1.

| VALUE | VLABEL         | FREQUENCY | PERCENT | CUM_PCT |
|-------|----------------|-----------|---------|---------|
|       | .=LOGICAL SKIP | 3,983     | 98.06   | 98.06   |
| 0     | 0=NO           | 64        | 1.58    | 99.63   |
| 1     | 1=YES          | 15        | 0.37    | 100.00  |

Variable Name: R5\_C\_COUN2014\_10\_3

Variable Number: 358

N: 4062

Width: 8

Type: Num

Format: YESNO

Label: Recvd Counseling in 2014 (Type=Clinic/Hosp/MD, third provider)

User Note: Indicates received personal counseling in 2014 from third clinic/hospital/MD

provider mentioned.

Construct Specs: If C\_ProvType2014\_10\_3 =1 and corresponding G36\_f=1,

C Coun2014 10 3=1.

| VALUE | VLABEL         | FREQUENCY | PERCENT | CUM_PCT |
|-------|----------------|-----------|---------|---------|
|       | .=LOGICAL SKIP | 3,983     | 98.06   | 98.06   |
| .D    | .D=DON'T KNOW  | 1         | 0.02    | 98.08   |
| 0     | 0=NO           | 43        | 1.06    | 99.14   |
| 1     | 1=YES          | 35        | 0.86    | 100.00  |

Variable Name: R5\_C\_GRPTH2014\_10\_3

Variable Number: 359

N: 4062

Width: 8

Type: Num

Format: YESNO

Label: Recvd Group Therapy in 2014 (Type=Clinic/Hosp/MD, third provider)

User Note: Indicates received group therapy in 2014 from third clinic/hospital/MD

provider mentioned.

Construct Specs: If C\_ProvType2014\_10\_3 =1 and corresponding G36\_g=1,

C\_GrpTh2014\_10\_3=1.

| VALUE | VLABEL         | FREQUENCY | PERCENT | CUM_PCT |
|-------|----------------|-----------|---------|---------|
|       | .=LOGICAL SKIP | 3,983     | 98.06   | 98.06   |
| 0     | 0=NO           | 70        | 1.72    | 99.78   |
| 1     | 1=YES          | 9         | 0.22    | 100.00  |

Variable Name: R5\_C\_WRKAS2014\_10\_3

Variable Number: 360

N: 4062

Width: 8

Type: Num

Format: YESNO

Label: Recvd Work Assessment in 2014 (Type=Clinic/Hosp/MD, third provider)

User Note: Indicates received work assessment in 2014 from third clinic/hospital/MD

provider mentioned.

Construct Specs: If C\_ProvType2014\_10\_3 =1 and corresponding G36\_h=1,

C\_WRKAS2014\_10\_3.

| VALUE | VLABEL           | FREQUENCY | PERCENT | CUM_PCT |
|-------|------------------|-----------|---------|---------|
|       | .=LOGICAL SKIP   | 3,983     | 98.06   | 98.06   |
| .D    | .D=DON'T KNOW    | 1         | 0.02    | 98.08   |
| 0     | 0=NO             | 66        | 1.62    | 99.70   |
| 1     | 1=YES            | 11        | 0.27    | 99.98   |
| 2     | 2=NOT APPLICABLE | 1         | 0.02    | 100.00  |

Variable Name: R5\_C\_FNDJOB2014\_10\_3

Variable Number: 361

N: 4062

Width: 8

Type: Num

Format: YESNO

Label: Recvd Help Finding Job in 2014 (Type=Clinic/Hosp/MD, third provider)

User Note: Indicates received help to find a job in 2014 from third clinic/hospital/MD

provider mentioned.

Construct Specs: If C\_ProvType2014\_10\_3 =1 and corresponding G36\_i=1,

C\_FNDJOB2014\_10\_3.

| VALUE | VLABEL           | FREQUENCY | PERCENT | CUM_PCT |
|-------|------------------|-----------|---------|---------|
|       | .=LOGICAL SKIP   | 3,983     | 98.06   | 98.06   |
| 0     | 0=NO             | 76        | 1.87    | 99.93   |
| 1     | 1=YES            | 2         | 0.05    | 99.98   |
| 2     | 2=NOT APPLICABLE | 1         | 0.02    | 100.00  |

Variable Name: R5\_C\_JOBTRN2014\_10\_3

Variable Number: 362

N: 4062

Width: 8

Type: Num

Format: YESNO

Label: Recvd Job Training in 2014 (Type=Clinic/Hosp/MD, third provider)

User Note: Indicates received job training in 2014 from third clinic/hospital/MD provider

mentioned.

Construct Specs: If C\_ProvType2014\_10\_3 =1 and corresponding G36\_j=1,

C\_JOBTRN2014\_10\_3.

| VALUE | VLABEL           | FREQUENCY | PERCENT | CUM_PCT |
|-------|------------------|-----------|---------|---------|
|       | .=LOGICAL SKIP   | 3,983     | 98.06   | 98.06   |
| 0     | 0=NO             | 75        | 1.85    | 99.90   |
| 1     | 1=YES            | 3         | 0.07    | 99.98   |
| 2     | 2=NOT APPLICABLE | 1         | 0.02    | 100.00  |

Variable Name: R5\_C\_JOBMD2014\_10\_3

Variable Number: 363

N: 4062

Width: 8

Type: Num

Format: YESNO

Label: Recvd Advice for Modifying Job in 2014 (Type=Clinic/Hosp/MD, third

provider)

User Note: Indicates received advice about modifying work place in 2014 from third

clinic/hospital/MD provider mentioned.

Construct Specs: If C ProvType2014 10 3 =1 and corresponding G36 k=1,

C\_JOBMD2014\_10\_3.

| VALUE | VLABEL           | FREQUENCY | PERCENT | CUM_PCT |
|-------|------------------|-----------|---------|---------|
|       | .=LOGICAL SKIP   | 3,983     | 98.06   | 98.06   |
| 0     | 0=NO             | 69        | 1.70    | 99.75   |
| 1     | 1=YES            | 8         | 0.20    | 99.95   |
| 2     | 2=NOT APPLICABLE | 2         | 0.05    | 100.00  |

Variable Name: R5\_C\_JOBCCH2014\_10\_3

Variable Number: 364

N: 4062

Width: 8

Type: Num

Format: YESNO

Label: Recvd Job Coaching in 2014 (Type=Clinic/Hosp/MD, third provider)

User Note: Indicates received job coaching in 2014 from third clinic/hospital/MD

provider mentioned.

Construct Specs: If C\_ProvType2014\_10\_3 =1 and corresponding G36\_l=1,

C\_JOBCCH2014\_10\_30\_2.

| VALUE | VLABEL           | FREQUENCY | PERCENT | CUM_PCT |
|-------|------------------|-----------|---------|---------|
|       | .=LOGICAL SKIP   | 3,983     | 98.06   | 98.06   |
| 0     | 0=NO             | 75        | 1.85    | 99.90   |
| 1     | 1=YES            | 3         | 0.07    | 99.98   |
| 2     | 2=NOT APPLICABLE | 1         | 0.02    | 100.00  |

Variable Name: R5\_C\_OTHR2014\_10\_3

Variable Number: 365

N: 4062

Width: 8

Type: Num

Format: YESNO

Label: Recvd Other Service in 2014 (Type=Clinic/Hosp/MD, third provider)

User Note: Indicates received something else in 2014 from third clinic/hospital/MD

provider mentioned.

Construct Specs: If C\_ProvType2014\_10\_3 =1 and corresponding G36\_m=1,

C\_OTHR2014\_10\_3.

| VALUE | VLABEL         | FREQUENCY | PERCENT | CUM_PCT |
|-------|----------------|-----------|---------|---------|
|       | .=LOGICAL SKIP | 3,983     | 98.06   | 98.06   |
| 0     | 0=NO           | 78        | 1.92    | 99.98   |
| 1     | 1=YES          | 1         | 0.02    | 100.00  |

Variable Name: R5\_C\_PHYTH2014\_11\_1

Variable Number: 366

N: 4062

Width: 8

Type: Num

Format: YESNO

Label: Recvd Physical Therapy in 2014 (Type=Rehab, first provider)

User Note: Indicates received physical therapy in 2014 from first rehabilitation treatment

center provider mentioned.

Construct Specs: If C\_ProvType2014\_11\_1 = 1 and corresponding G36\_a=1,

C\_PhyTh2014\_11\_1=1.

| VALUE | VLABEL         | FREQUENCY | PERCENT | CUM_PCT |
|-------|----------------|-----------|---------|---------|
|       | .=LOGICAL SKIP | 3,997     | 98.40   | 98.40   |
| 0     | 0=NO           | 48        | 1.18    | 99.58   |
| 1     | 1=YES          | 17        | 0.42    | 100.00  |

Variable Name: R5\_C\_OCCTH2014\_11\_1

Variable Number: 367

N: 4062

Width: 8

Type: Num

Format: YESNO

Label: Recvd Occupational Therapy in 2014 (Type=Rehab, first provider)

User Note: Indicates received occupational therapy in 2014 from first rehabilitation

treatment center provider mentioned.

Construct Specs: If C\_ProvType2014\_11\_1 =1 and corresponding G36\_b=1,

C\_OccTh2014\_11\_1=1.

| VALUE | VLABEL         | FREQUENCY | PERCENT | CUM_PCT |
|-------|----------------|-----------|---------|---------|
|       | .=LOGICAL SKIP | 3,997     | 98.40   | 98.40   |
| .D    | .D=DON'T KNOW  | 1         | 0.02    | 98.42   |
| 0     | 0=NO           | 49        | 1.21    | 99.63   |
| 1     | 1=YES          | 15        | 0.37    | 100.00  |

Variable Name: R5\_C\_SPCHTH2014\_11\_1

Variable Number: 368

N: 4062

Width: 8

Type: Num

Format: YESNO

Label: Recvd Speech Therapy in 2014 (Type=Rehab, first provider)

User Note: Indicates received speech therapy in 2014 from first rehabilitation treatment

center provider mentioned.

Construct Specs: If C\_ProvType2014\_11\_1 = 1 and corresponding G36\_c=1,

C\_SpchTh2014\_11\_1=1.

| VALUE | VLABEL         | FREQUENCY | PERCENT | CUM_PCT |
|-------|----------------|-----------|---------|---------|
|       | .=LOGICAL SKIP | 3,997     | 98.40   | 98.40   |
| 0     | 0=NO           | 59        | 1.45    | 99.85   |
| 1     | 1=YES          | 6         | 0.15    | 100.00  |

Variable Name: R5\_C\_MED2014\_11\_1

Variable Number: 369

N: 4062

Width: 8

Type: Num

Format: YESNO

Label: Recvd Medical Procedure in 2014 (Type=Rehab, first provider)

User Note: Indicates received medical procedure in 2014 from first rehabilitation

treatment center provider mentioned.

Construct Specs: If C\_ProvType2014\_11\_1 =1 and corresponding G36\_d=1,

C\_Med2014\_11\_1=1.

| VALUE | VLABEL         | FREQUENCY | PERCENT | CUM_PCT |
|-------|----------------|-----------|---------|---------|
|       | .=LOGICAL SKIP | 3,997     | 98.40   | 98.40   |
| 0     | 0=NO           | 36        | 0.89    | 99.29   |
| 1     | 1=YES          | 29        | 0.71    | 100.00  |

Variable Name: R5\_C\_EQUIP2014\_11\_1

Variable Number: 370

N: 4062

Width: 8

Type: Num

Format: YESNO

Label: Recvd Special Equipment in 2014 (Type=Rehab, first provider)

User Note: Indicates received special equipment in 2014 from first rehabilitation

treatment center provider mentioned.

Construct Specs: If C\_ProvType2014\_11\_1 =1 and corresponding G36\_e=1,

C\_Equip2014\_11\_1=1.

| VALUE | VLABEL         | FREQUENCY | PERCENT | CUM_PCT |
|-------|----------------|-----------|---------|---------|
|       | .=LOGICAL SKIP | 3,997     | 98.40   | 98.40   |
| 0     | 0=NO           | 54        | 1.33    | 99.73   |
| 1     | 1=YES          | 11        | 0.27    | 100.00  |

Variable Name: R5\_C\_COUN2014\_11\_1

Variable Number: 371

N: 4062

Width: 8

Type: Num

Format: YESNO

Label: Recvd Counseling in 2014 (Type=Rehab, first provider)

User Note: Indicates received personal counseling in 2014 from first rehabilitation

treatment center provider mentioned.

Construct Specs: If C\_ProvType2014\_11\_1 = 1 and corresponding G36\_f=1,

C\_Coun2014\_11\_1=1.

| VALUE | VLABEL         | FREQUENCY | PERCENT | CUM_PCT |
|-------|----------------|-----------|---------|---------|
|       | .=LOGICAL SKIP | 3,997     | 98.40   | 98.40   |
| 0     | 0=NO           | 20        | 0.49    | 98.89   |
| 1     | 1=YES          | 45        | 1.11    | 100.00  |

Variable Name: R5\_C\_GRPTH2014\_11\_1

Variable Number: 372

N: 4062

Width: 8

Type: Num

Format: YESNO

Label: Recvd Group Therapy in 2014 (Type=Rehab, first provider)

User Note: Indicates received group therapy in 2014 from first rehabilitation treatment

center provider mentioned.

Construct Specs: If C\_ProvType2014\_11\_1 =1 and corresponding G36\_g=1,

C\_GrpTh2014\_11\_1=1.

| VALUE | VLABEL         | FREQUENCY | PERCENT | CUM_PCT |
|-------|----------------|-----------|---------|---------|
|       | .=LOGICAL SKIP | 3,997     | 98.40   | 98.40   |
| 0     | 0=NO           | 41        | 1.01    | 99.41   |
| 1     | 1=YES          | 24        | 0.59    | 100.00  |

Variable Name: R5\_C\_WRKAS2014\_11\_1

Variable Number: 373

N: 4062

Width: 8

Type: Num

Format: YESNO

Label: Recvd Work Assessment in 2014 (Type=Rehab, first provider)

User Note: Indicates received work assessment in 2014 from first rehabilitation

treatment center provider mentioned.

Construct Specs: If C\_ProvType2014\_11\_1 = 1 and corresponding G36\_h=1,

C\_WRKAS2014\_11\_1.

| VALUE | VLABEL         | FREQUENCY | PERCENT | CUM_PCT |
|-------|----------------|-----------|---------|---------|
|       | .=LOGICAL SKIP | 3,997     | 98.40   | 98.40   |
| .D    | .D=DON'T KNOW  | 1         | 0.02    | 98.42   |
| 0     | 0=NO           | 55        | 1.35    | 99.78   |
| 1     | 1=YES          | 9         | 0.22    | 100.00  |

Variable Name: R5\_C\_FNDJOB2014\_11\_1

Variable Number: 374

N: 4062

Width: 8

Type: Num

Format: YESNO

Label: Recvd Help Finding Job in 2014 (Type=Rehab, first provider)

User Note: Indicates received help to find a job in 2014 from first rehabilitation

treatment center provider mentioned.

Construct Specs: If C\_ProvType2014\_11\_1 = 1 and corresponding G36\_i=1,

C\_FNDJOB2014\_11\_1.

| VALUE | VLABEL         | FREQUENCY | PERCENT | CUM_PCT |
|-------|----------------|-----------|---------|---------|
|       | .=LOGICAL SKIP | 3,997     | 98.40   | 98.40   |
| 0     | 0=NO           | 58        | 1.43    | 99.83   |
| 1     | 1=YES          | 7         | 0.17    | 100.00  |

Variable Name: R5\_C\_JOBTRN2014\_11\_1

Variable Number: 375

N: 4062

Width: 8

Type: Num

Format: YESNO

Label: Recvd Job Training in 2014 (Type=Rehab, first provider)

User Note: Indicates received job training in 2014 from first rehabilitation treatment

center provider mentioned.

Construct Specs: If C\_ProvType2014\_11\_1 = 1 and corresponding G36\_j=1,

C\_JOBTRN2014\_11\_1.

| VALUE | VLABEL         | FREQUENCY | PERCENT | CUM_PCT |
|-------|----------------|-----------|---------|---------|
|       | .=LOGICAL SKIP | 3,997     | 98.40   | 98.40   |
| 0     | 0=NO           | 61        | 1.50    | 99.90   |
| 1     | 1=YES          | 4         | 0.10    | 100.00  |

Variable Name: R5\_C\_JOBMD2014\_11\_1

Variable Number: 376

N: 4062

Width: 8

Type: Num

Format: YESNO

Label: Recvd Advice for Modifying Job in 2014 (Type=Rehab, first provider)

User Note: Indicates received advice about modifying work place in 2014 from first

rehabilitation treatment center provider mentioned.

Construct Specs: If C\_ProvType2014\_11\_1 =1 and corresponding G36\_k=1,

C\_JOBMD2014\_11\_1.

| VALUE | VLABEL         | FREQUENCY | PERCENT | CUM_PCT |
|-------|----------------|-----------|---------|---------|
|       | .=LOGICAL SKIP | 3,997     | 98.40   | 98.40   |
| 0     | 0=NO           | 60        | 1.48    | 99.88   |
| 1     | 1=YES          | 5         | 0.12    | 100.00  |

Variable Name: R5\_C\_JOBCCH2014\_11\_1

Variable Number: 377

N: 4062

Width: 8

Type: Num

Format: YESNO

Label: Recvd Job Coaching in 2014 (Type=Rehab, first provider)

User Note: Indicates received job coaching in 2014 from first rehabilitation treatment

center provider mentioned.

Construct Specs: If C\_ProvType2014\_11\_1 = 1 and corresponding G36\_1=1,

C\_JOBCCH2014\_11\_11\_1.

| VALUE | VLABEL         | FREQUENCY | PERCENT | CUM_PCT |
|-------|----------------|-----------|---------|---------|
|       | .=LOGICAL SKIP | 3,997     | 98.40   | 98.40   |
| 0     | 0=NO           | 56        | 1.38    | 99.78   |
| 1     | 1=YES          | 9         | 0.22    | 100.00  |

Variable Name: R5\_C\_OTHR2014\_11\_1

Variable Number: 378

N: 4062

Width: 8

Type: Num

Format: YESNO

Label: Recvd Other Service in 2014 (Type=Rehab, first provider)

User Note: Indicates received something else in 2014 from first rehabilitation treatment

center provider mentioned.

Construct Specs: If C\_ProvType2014\_11\_1 =1 and corresponding G36\_m=1,

C\_OTHR2014\_11\_1.

| VALUE | VLABEL         | FREQUENCY | PERCENT | CUM_PCT |
|-------|----------------|-----------|---------|---------|
|       | .=LOGICAL SKIP | 3,997     | 98.40   | 98.40   |
| 0     | 0=NO           | 62        | 1.53    | 99.93   |
| 1     | 1=YES          | 3         | 0.07    | 100.00  |

Variable Name: R5\_C\_PHYTH2014\_12\_1

Variable Number: 379

N: 4062

Width: 8

Type: Num

Format: YESNO

Label: Recvd Physical Therapy in 2014 (Type=Other Medical, first provider)

User Note: Indicates received physical therapy in 2014 from first other medical or mental

health provider mentioned.

Construct Specs: If C\_ProvType2014\_12\_1 =1 and corresponding G36\_a=1,

C\_PhyTh2014\_12\_1=1.

| VALUE | VLABEL           | FREQUENCY | PERCENT | CUM_PCT |
|-------|------------------|-----------|---------|---------|
|       | .=LOGICAL SKIP   | 3,892     | 95.81   | 95.81   |
| .D    | .D=DON'T KNOW    | 1         | 0.02    | 95.84   |
| 0     | 0=NO             | 103       | 2.54    | 98.38   |
| 1     | 1=YES            | 63        | 1.55    | 99.93   |
| 2     | 2=NOT APPLICABLE | 3         | 0.07    | 100.00  |

Variable Name: R5\_C\_OCCTH2014\_12\_1

Variable Number: 380

N: 4062

Width: 8

Type: Num

Format: YESNO

Label: Recvd Occupational Therapy in 2014 (Type=Other Medical, first provider)

User Note: Indicates received occupational therapy in 2014 from first other medical or

mental health provider mentioned.

Construct Specs: If C\_ProvType2014\_12\_1 =1 and corresponding G36\_b=1,

C\_OccTh2014\_12\_1=1.

| VALUE | VLABEL           | FREQUENCY | PERCENT | CUM_PCT |
|-------|------------------|-----------|---------|---------|
|       | .=LOGICAL SKIP   | 3,892     | 95.81   | 95.81   |
| .D    | .D=DON'T KNOW    | 3         | 0.07    | 95.89   |
| 0     | 0=NO             | 131       | 3.23    | 99.11   |
| 1     | 1=YES            | 34        | 0.84    | 99.95   |
| 2     | 2=NOT APPLICABLE | 2         | 0.05    | 100.00  |

Variable Name: R5\_C\_SPCHTH2014\_12\_1

Variable Number: 381

N: 4062

Width: 8

Type: Num

Format: YESNO

Label: Recvd Speech Therapy in 2014 (Type=Other Medical, first provider)

User Note: Indicates received speech therapy in 2014 from first other medical or mental

health provider provider mentioned.

Construct Specs: If C\_ProvType2014\_12\_1 =1 and corresponding G36\_c=1,

C\_SpchTh2014\_12\_1=1.

| VALUE | VLABEL           | FREQUENCY | PERCENT | CUM_PCT |
|-------|------------------|-----------|---------|---------|
|       | .=LOGICAL SKIP   | 3,892     | 95.81   | 95.81   |
| 0     | 0=NO             | 148       | 3.64    | 99.46   |
| 1     | 1=YES            | 19        | 0.47    | 99.93   |
| 2     | 2=NOT APPLICABLE | 3         | 0.07    | 100.00  |

Variable Name: R5\_C\_MED2014\_12\_1

Variable Number: 382

N: 4062

Width: 8

Type: Num

Format: YESNO

Label: Recvd Medical Procedure in 2014 (Type=Other Medical, first provider)

User Note: Indicates received medical procedure in 2014 from first other medical or

mental health provider mentioned.

Construct Specs: If C\_ProvType2014\_12\_1 =1 and corresponding G36\_d=1,

C\_Med2014\_12\_1=1.

| VALUE | VLABEL           | FREQUENCY | PERCENT | CUM_PCT |
|-------|------------------|-----------|---------|---------|
|       | .=LOGICAL SKIP   | 3,892     | 95.81   | 95.81   |
| 0     | 0=NO             | 101       | 2.49    | 98.30   |
| 1     | 1=YES            | 68        | 1.67    | 99.98   |
| 2     | 2=NOT APPLICABLE | 1         | 0.02    | 100.00  |

Variable Name: R5\_C\_EQUIP2014\_12\_1

Variable Number: 383

N: 4062

Width: 8

Type: Num

Format: YESNO

Label: Recvd Special Equipment in 2014 (Type=Other Medical, first provider)

User Note: Indicates received special equipment in 2014 from first other medical

provider mentioned.

Construct Specs: If C\_ProvType2014\_12\_1 =1 and corresponding G36\_e=1,

C\_Equip2014\_12\_1=1.

| VALUE | VLABEL           | FREQUENCY | PERCENT | CUM_PCT |
|-------|------------------|-----------|---------|---------|
|       | .=LOGICAL SKIP   | 3,892     | 95.81   | 95.81   |
| .D    | .D=DON'T KNOW    | 1         | 0.02    | 95.84   |
| 0     | 0=NO             | 100       | 2.46    | 98.30   |
| 1     | 1=YES            | 68        | 1.67    | 99.98   |
| 2     | 2=NOT APPLICABLE | 1         | 0.02    | 100.00  |

Variable Name: R5\_C\_COUN2014\_12\_1

Variable Number: 384

N: 4062

Width: 8

Type: Num

Format: YESNO

Label: Recvd Counseling in 2014 (Type=Other Medical, first provider)

User Note: Indicates received personal counseling in 2014 from first other medical or

mental health provider mentioned.

Construct Specs: If C\_ProvType2014\_12\_1 = 1 and corresponding G36\_f=1,

C\_Coun2014\_12\_1=1.

| VALUE | VLABEL           | FREQUENCY | PERCENT | CUM_PCT |
|-------|------------------|-----------|---------|---------|
|       | .=LOGICAL SKIP   | 3,892     | 95.81   | 95.81   |
| .D    | .D=DON'T KNOW    | 2         | 0.05    | 95.86   |
| 0     | 0=NO             | 102       | 2.51    | 98.38   |
| 1     | 1=YES            | 65        | 1.60    | 99.98   |
| 2     | 2=NOT APPLICABLE | 1         | 0.02    | 100.00  |

Variable Name: R5\_C\_GRPTH2014\_12\_1

Variable Number: 385

N: 4062

Width: 8

Type: Num

Format: YESNO

Label: Recvd Group Therapy in 2014 (Type=Other Medical, first provider)

User Note: Indicates received group therapy in 2014 from first other medical or mental

health provider mentioned.

Construct Specs: If C\_ProvType2014\_12\_1 =1 and corresponding G36\_g=1,

C\_GrpTh2014\_12\_1=1.

| VALUE | VLABEL           | FREQUENCY | PERCENT | CUM_PCT |
|-------|------------------|-----------|---------|---------|
|       | .=LOGICAL SKIP   | 3,892     | 95.81   | 95.81   |
| 0     | 0=NO             | 146       | 3.59    | 99.41   |
| 1     | 1=YES            | 23        | 0.57    | 99.98   |
| 2     | 2=NOT APPLICABLE | 1         | 0.02    | 100.00  |

Variable Name: R5\_C\_WRKAS2014\_12\_1

Variable Number: 386

N: 4062

Width: 8

Type: Num

Format: YESNO

Label: Recvd Work Assessment in 2014 (Type=Other Medical, first provider)

User Note: Indicates received work assessment in 2014 from first other medical or

mental health provider mentioned.

Construct Specs: If C\_ProvType2014\_12\_1 =1 and corresponding G36\_h=1,

C\_WRKAS2014\_12\_1.

| VALUE | VLABEL           | FREQUENCY | PERCENT | CUM_PCT |
|-------|------------------|-----------|---------|---------|
|       | .=LOGICAL SKIP   | 3,892     | 95.81   | 95.81   |
| .D    | .D=DON'T KNOW    | 7         | 0.17    | 95.99   |
| .R    | .R=REFUSED       | 1         | 0.02    | 96.01   |
| 0     | 0=NO             | 154       | 3.79    | 99.80   |
| 1     | 1=YES            | 7         | 0.17    | 99.98   |
| 2     | 2=NOT APPLICABLE | 1         | 0.02    | 100.00  |

Variable Name: R5\_C\_FNDJOB2014\_12\_1

Variable Number: 387

N: 4062

Width: 8

Type: Num

Format: YESNO

Label: Recvd Help Finding Job in 2014 (Type=Other Medical, first provider)

User Note: Indicates received help to find a job in 2014 from first other medical or

mental health provider mentioned.

Construct Specs: If C\_ProvType2014\_12\_1 = 1 and corresponding G36\_i=1,

C\_FNDJOB2014\_12\_1.

| VALUE | VLABEL           | FREQUENCY | PERCENT | CUM_PCT |
|-------|------------------|-----------|---------|---------|
|       | .=LOGICAL SKIP   | 3,892     | 95.81   | 95.81   |
| 0     | 0=NO             | 160       | 3.94    | 99.75   |
| 1     | 1=YES            | 8         | 0.20    | 99.95   |
| 2     | 2=NOT APPLICABLE | 2         | 0.05    | 100.00  |

Variable Name: R5\_C\_JOBTRN2014\_12\_1

Variable Number: 388

N: 4062

Width: 8

Type: Num

Format: YESNO

Label: Recvd Job Training in 2014 (Type=Other Medical, first provider)

User Note: Indicates received job training in 2014 from first other medical or mental

health provider mentioned.

Construct Specs: If C\_ProvType2014\_12\_1 = 1 and corresponding G36\_j=1,

C\_JOBTRN2014\_12\_1.

| VALUE | VLABEL           | FREQUENCY | PERCENT | CUM_PCT |
|-------|------------------|-----------|---------|---------|
|       | .=LOGICAL SKIP   | 3,892     | 95.81   | 95.81   |
| 0     | 0=NO             | 160       | 3.94    | 99.75   |
| 1     | 1=YES            | 9         | 0.22    | 99.98   |
| 2     | 2=NOT APPLICABLE | 1         | 0.02    | 100.00  |

Variable Name: R5\_C\_JOBMD2014\_12\_1

Variable Number: 389

N: 4062

Width: 8

Type: Num

Format: YESNO

Label: Recvd Advice for Modifying Job in 2014 (Type=Other Medical, first

provider)

User Note: Indicates received advice about modifying work place in 2014 from first

other medical or mental health provider mentioned.

Construct Specs: If C\_ProvType2014\_12\_1 =1 and corresponding G36\_k=1,

C\_JOBMD2014\_12\_1.

| VALUE | VLABEL           | FREQUENCY | PERCENT | CUM_PCT |
|-------|------------------|-----------|---------|---------|
|       | .=LOGICAL SKIP   | 3,892     | 95.81   | 95.81   |
| 0     | 0=NO             | 157       | 3.87    | 99.68   |
| 1     | 1=YES            | 11        | 0.27    | 99.95   |
| 2     | 2=NOT APPLICABLE | 2         | 0.05    | 100.00  |

Variable Name: R5\_C\_JOBCCH2014\_12\_1

Variable Number: 390

N: 4062

Width: 8

Type: Num

Format: YESNO

Label: Recvd Job Coaching in 2014 (Type=Other Medical, first provider)

User Note: Indicates received job coaching in 2014 from first other medical or mental

health provider mentioned.

Construct Specs: If C\_ProvType2014\_12\_1 =1 and corresponding G36\_1=1,

C\_JOBCCH2014\_12\_12\_1.

| VALUE | VLABEL           | FREQUENCY | PERCENT | CUM_PCT |
|-------|------------------|-----------|---------|---------|
|       | .=LOGICAL SKIP   | 3,892     | 95.81   | 95.81   |
| .D    | .D=DON'T KNOW    | 2         | 0.05    | 95.86   |
| 0     | 0=NO             | 150       | 3.69    | 99.56   |
| 1     | 1=YES            | 17        | 0.42    | 99.98   |
| 2     | 2=NOT APPLICABLE | 1         | 0.02    | 100.00  |

Variable Name: R5\_C\_OTHR2014\_12\_1

Variable Number: 391

N: 4062

Width: 8

Type: Num

Format: YESNO

Label: Recvd Other Service in 2014 (Type=Other Medical, first provider)

User Note: Indicates received something else in 2014 from first other medical or mental

health provider mentioned.

Construct Specs: If C\_ProvType2014\_12\_1 =1 and corresponding G36\_m=1,

C\_OTHR2014\_12\_1.

| VALUE | VLABEL         | FREQUENCY | PERCENT | CUM_PCT |
|-------|----------------|-----------|---------|---------|
|       | .=LOGICAL SKIP | 3,892     | 95.81   | 95.81   |
| 0     | 0=NO           | 163       | 4.01    | 99.83   |
| 1     | 1=YES          | 7         | 0.17    | 100.00  |

Variable Name: R5\_C\_PROVUSE2014\_01\_1

Variable Number: 392

N: 4062

Width: 8

Type: Num

Format: HOWUSE

Label: Usefulness of Services (Type=SVR, first provider)

User Note: Indicates usefulness of services received in 2014 from first SVR mentioned.

Construct Specs: If C\_ProvType2014\_01\_1, C\_PROVUSE2014\_01\_1 = corresponding G40.

| VALUE | VLABEL              | FREQUENCY | PERCENT | CUM_PCT |
|-------|---------------------|-----------|---------|---------|
|       | .=LOGICAL SKIP      | 3,984     | 98.08   | 98.08   |
| 1     | 1=VERY USEFUL       | 31        | 0.76    | 98.84   |
| 2     | 2=SOMEWHAT USEFUL   | 26        | 0.64    | 99.48   |
| 3     | 3=NOT VERY USEFUL   | 11        | 0.27    | 99.75   |
| 4     | 4=NOT AT ALL USEFUL | 10        | 0.25    | 100.00  |

Variable Name: R5 C NUMPROVCONT 03 1 PUB

Variable Number: 393

N: 4062

Width: 8

Type: Num

Format: NUMPROVPUB

Label: Number Provider Contacts per Year in 2014 (Type=Mental Health, first

provider) (Public)

User Note: Indicates number provider contacts in 2014 from first Mental Health Agency

mentioned.

Construct Specs: If C\_ProvType2014\_03\_1=1 and corresponding G37=1, and G37\_T2014 ne

d or r, C\_NUMPROVCONT\_03\_1 =G37\_T2014. If G37=2, and G37\_Tweek ne d or r, C\_NUMPROVCONT\_03\_1 =12\*(G37\_Tweek\*4.35). If G37=3, and G37\_Tmonthsd or r, C\_NUMPROVCONT\_03\_1 =G37\_Tmonth\*12. Else if G37=d or r, C\_NUMPROVCONT\_03\_1 =G37\_If G37\_T2014=d or G37\_Tweek=d or G37\_Tmonths=d, C\_NUMPROVCONT\_03\_1 =d. If G37\_T2014=r or G37\_Tweek=r or G37\_Tmonths=r, and none=d,

C NUMPROVCONT 03 1=r.

Eligible: 4062

Missing: 3,707

Base N: 355

Mean: 41.022

Standard Deviation: 44.892

Median: 24.00

Min: 1.00

Max: 156.00

Variable Name: R5\_C\_PROVUSE2014\_03\_1

Variable Number: 394

N: 4062

Width: 8

Type: Num

Format: HOWUSE

Label: Usefulness of Services (Type=Mental Health, first provider)

User Note: Indicates usefulness of services received in 2014 from first Mental Health

Agency mentioned.

Construct Specs: If C\_ProvType2014\_03\_1, C\_PROVUSE2014\_03\_1 = corresponding G40.

| VALUE | VLABEL              | FREQUENCY | PERCENT | CUM_PCT |
|-------|---------------------|-----------|---------|---------|
|       | .=LOGICAL SKIP      | 3,689     | 90.82   | 90.82   |
| .D    | .D=DON'T KNOW       | 1         | 0.02    | 90.84   |
| .R    | .R=REFUSED          | 1         | 0.02    | 90.87   |
| 1     | 1=VERY USEFUL       | 238       | 5.86    | 96.73   |
| 2     | 2=SOMEWHAT USEFUL   | 96        | 2.36    | 99.09   |
| 3     | 3=NOT VERY USEFUL   | 22        | 0.54    | 99.63   |
| 4     | 4=NOT AT ALL USEFUL | 15        | 0.37    | 100.00  |

Min:

Max:

Variable Name: R5 C DURPROVVISIT 03 1 PUB Variable Number: 395 N: 4062 Width: 8 Type: Num DPROV03PUB Format: Label: Duration 2014 Provider Visit in Hours (Type=Mental Health, first provider) (Public) User Note: Indicates duration of provider visits in 2014 from first Mental Health Agency mentioned. If C ProvType2014 03 1=1 and corresponding G39=1, Construct Specs: C\_DURPROVVISIT\_03\_1 =G39min/60. If G39=2, C DURPROVVISIT 03 1=G39hr. If G39=3, C DURPROVVISIT 03 1 =G39day\*8. If G39=4, C DURPROVVISIT 03 1 =888. If G39=d or r, C DURPROVVISIT 03 1 =G39. If G39min, G39hr, or G39day=d, C DURPROVVISIT 03 1 =d. If G39min, G39hr, or G39day=r, and none=d,C DURPROVVISIT 03 1 =r. If G39=.L, C DURPROVVISIT 03 1=0. Eligible: 56 Missing: 3,702 Base N: 360 Mean: 1.163 Standard Deviation: 0.899 Median: 1.00

0.08

4.00

Variable Name: R5\_C\_PROVUSE2014\_04\_1

Variable Number: 396

N: 4062

Width: 8

Type: Num

Format: HOWUSE

Label: Usefulness of Services (Type=Other, first provider)

User Note: Indicates usefulness of services received in 2014 from first welfare, other

state or non-state, or unemployment office mentioned.

Construct Specs: If C\_ProvType2014\_04\_1, C\_PROVUSE2014\_04\_1 = corresponding G40.

| VALUE | VLABEL              | FREQUENCY | PERCENT | CUM_PCT |
|-------|---------------------|-----------|---------|---------|
|       | .=LOGICAL SKIP      | 3,973     | 97.81   | 97.81   |
| .D    | .D=DON'T KNOW       | 1         | 0.02    | 97.83   |
| 1     | 1=VERY USEFUL       | 57        | 1.40    | 99.24   |
| 2     | 2=SOMEWHAT USEFUL   | 21        | 0.52    | 99.75   |
| 3     | 3=NOT VERY USEFUL   | 5         | 0.12    | 99.88   |
| 4     | 4=NOT AT ALL USEFUL | 5         | 0.12    | 100.00  |

Variable Name: R5\_C\_PROVUSE2014\_05\_1

Variable Number: 397

N: 4062

Width: 8

Type: Num

Format: HOWUSE

Label: Usefulness of Services (Type=Private, first provider)

User Note: Indicates usefulness of services received in 2014 from first private business

mentioned.

Construct Specs: If C\_ProvType2014\_05\_1, C\_PROVUSE2014\_05\_1 = corresponding G40.

| VALUE | VLABEL              | FREQUENCY | PERCENT | CUM_PCT |
|-------|---------------------|-----------|---------|---------|
|       | .=LOGICAL SKIP      | 4,006     | 98.62   | 98.62   |
| 1     | 1=VERY USEFUL       | 33        | 0.81    | 99.43   |
| 2     | 2=SOMEWHAT USEFUL   | 15        | 0.37    | 99.80   |
| 3     | 3=NOT VERY USEFUL   | 4         | 0.10    | 99.90   |
| 4     | 4=NOT AT ALL USEFUL | 4         | 0.10    | 100.00  |

Variable Name: R5\_C\_PROVUSE2014\_07\_1

Variable Number: 398

N: 4062

Width: 8

Type: Num

Format: HOWUSE

Label: Usefulness of Services (Type=School, first provider)

User Note: Indicates usefulness of services received in 2014 from first school

mentioned.

Construct Specs: If C\_ProvType2014\_07\_1, C\_PROVUSE2014\_07\_1 = corresponding G40.

| VALUE | VLABEL            | FREQUENCY | PERCENT | CUM_PCT |
|-------|-------------------|-----------|---------|---------|
|       | .=LOGICAL SKIP    | 3,996     | 98.38   | 98.38   |
| 1     | 1=VERY USEFUL     | 44        | 1.08    | 99.46   |
| 2     | 2=SOMEWHAT USEFUL | 19        | 0.47    | 99.93   |
| 3     | 3=NOT VERY USEFUL | 3         | 0.07    | 100.00  |

Variable Name: R5\_C\_NUMPROVCONT\_10\_1\_PUB

Variable Number: 399

N: 4062

Width: 8

Type: Num

Format: NPROV101PUB

Label: Number Provider Contacts per Year in 2014 (Type=Clinic/Hosp/MD, first

provider) (Public)

User Note: Indicates number provider contacts in 2014 from first clinic/hospital/MD

mentioned.

Construct Specs: If C\_ProvType2014\_10\_1=1 and corresponding G37=1, and G37\_T2014 ne

d or r, C\_NUMPROVCONT\_10\_1 =G37\_T2014. If G37=2, and G37\_Tweek ne d or r, C\_NUMPROVCONT\_10\_1 =12\*(G37\_Tweek\*4.35). If G37=3, and G37\_Tmonthsd or r, C\_NUMPROVCONT\_10\_1 =G37\_Tmonth\*12. Else if G37=d or r, C\_NUMPROVCONT\_10\_1 =G37. If G37\_T2014=d or G37\_Tweek=d or G37\_Tmonths=d, C\_NUMPROVCONT\_10\_1 =d. If G37\_T2014=r or G37\_Tweek=r or G37\_Tmonths=r, and none=d,

C NUMPROVCONT 10 1=r.

Eligible: 4062

Missing: 3,215

Base N: 847

Mean: 29.903

Standard Deviation: 43.977

Median: 12.00

Min: 1.00

Max: 180.00

Variable Name: R5\_C\_PROVUSE2014\_10\_1

Variable Number: 400

N: 4062

Width: 8

Type: Num

Format: HOWUSE

Label: Usefulness of Services (Type=Clinic/Hosp/MD, first provider)

User Note: Indicates usefulness of services received in 2014 from first

clinic/hospital/MD mentioned.

Construct Specs: If C\_ProvType2014\_10\_1, C\_PROVUSE2014\_10\_1 = corresponding G40.

| VALUE | VLABEL              | FREQUENCY | PERCENT | CUM_PCT |
|-------|---------------------|-----------|---------|---------|
|       | .=LOGICAL SKIP      | 3,158     | 77.74   | 77.74   |
| .D    | .D=DON'T KNOW       | 7         | 0.17    | 77.92   |
| .R    | .R=REFUSED          | 1         | 0.02    | 77.94   |
| 1     | 1=VERY USEFUL       | 599       | 14.75   | 92.69   |
| 2     | 2=SOMEWHAT USEFUL   | 234       | 5.76    | 98.45   |
| 3     | 3=NOT VERY USEFUL   | 29        | 0.71    | 99.16   |
| 4     | 4=NOT AT ALL USEFUL | 34        | 0.84    | 100.00  |
|       |                     |           |         |         |

Variable Name: R5 C DURPROVVISIT 10 1 PUB Variable Number: 401 N: 4062 Width: 8 Num Type: Format: DURPUB102X Label: Duration 2014 Provider Visit in Hours (Type=Clinic/Hosp/MD, first provider) (Public) User Note: Indicates duration of provider visits in 2014 from first clinic/hospital/MD mentioned. If C ProvType2014 10 1=1 and corresponding G39=1, Construct Specs: C\_DURPROVVISIT\_10\_1 =G39min/60. If G39=2, C DURPROVVISIT 10 1 =G39hr. If G39=3, C DURPROVVISIT 10 1 =G39day\*8. If G39=4, C DURPROVVISIT 10 1 =888. If G39=d or r, C DURPROVVISIT 10 1 =G39. If G39min, G39hr, or G39day=d, C DURPROVVISIT 10 1 =d. If G39min, G39hr, or G39day=r, and none=d,C DURPROVVISIT 10 1 =r. If G39=.L, C DURPROVVISIT 10 1=0. Eligible: 66 Missing: 3,193 Base N: 869

Mean: 3.060

Standard Deviation: 8.605

Median: 1.00

Min: 0.02

Max: 48.00

Variable Name: R5\_C\_NUMPROVCONT\_10\_2\_PUB

Variable Number: 402

N: 4062

Width: 8

Type: Num

Format: DURPUB8X

Label: Number Provider Contacts per Year in 2014 (Type=Clinic/Hosp/MD, second

provider) (Public)

User Note: Indicates number provider contacts in 2014 from second clinic/hospital/MD

mentioned.

Construct Specs: If C\_ProvType2014\_10\_2=1 and corresponding G37=1, and G37\_T2014 ne

d or r, C\_NUMPROVCONT\_10\_2 =G37\_T2014. If G37=2, and G37\_Tweek ne d or r, C\_NUMPROVCONT\_10\_2 =12\*(G37\_Tweek\*4.35). If G37=3, and G37\_Tmonthsd or r, C\_NUMPROVCONT\_10\_2 =G37\_Tmonth\*12. Else if G37=d or r, C\_NUMPROVCONT\_10\_2 =G37\_If G37\_T2014=d or G37\_Tweek=d or G37\_Tmonths=d, C\_NUMPROVCONT\_10\_2 =d. If G37\_T2014=r or G37\_Tweek=r or G37\_Tmonths=r, and none=d,

C NUMPROVCONT 10 2=r.

Eligible: 4062

Missing: 3,836

Base N: 226

Mean: 15.500

Standard Deviation: 16.977

Median: 10.00

Min: 1.00

Max: 52.00

Variable Name: R5\_C\_PROVUSE2014\_10\_2

Variable Number: 403

N: 4062

Width: 8

Type: Num

Format: HOWUSE

Label: Usefulness of Services (Type=Clinic/Hosp/MD, second provider)

User Note: Indicates usefulness of services received in 2014 from second

clinic/hospital/MD mentioned.

Construct Specs: If C\_ProvType2014\_10\_2, C\_PROVUSE2014\_10\_2 = corresponding G40.

| VALUE | VLABEL              | FREQUENCY | PERCENT | CUM_PCT |
|-------|---------------------|-----------|---------|---------|
|       | .=LOGICAL SKIP      | 3,821     | 94.07   | 94.07   |
| .D    | .D=DON'T KNOW       | 5         | 0.12    | 94.19   |
| 1     | 1=VERY USEFUL       | 148       | 3.64    | 97.83   |
| 2     | 2=SOMEWHAT USEFUL   | 71        | 1.75    | 99.58   |
| 3     | 3=NOT VERY USEFUL   | 10        | 0.25    | 99.83   |
| 4     | 4=NOT AT ALL USEFUL | 7         | 0.17    | 100.00  |

Min:

Max:

Variable Name: R5 C DURPROVVISIT 10 2 PUB Variable Number: 404 N: 4062 Width: 8 Num Type: Format: DURPUB6X Label: Duration 2014 Provider Visit in Hours (Type=Clinic/Hosp/MD, second provider) (Public) User Note: Indicates duration of provider visits in 2014 from second clinic/hospital/MD mentioned. If C ProvType2014 10 2=1 and corresponding G39=1, Construct Specs: C\_DURPROVVISIT\_10\_2 =G39min/60. If G39=2, C DURPROVVISIT 10 2 =G39hr. If G39=3, C DURPROVVISIT 10 2 =G39day\*8. If G39=4, C DURPROVVISIT 10 2 =888. If G39=d or r, C DURPROVVISIT 10 2 = G39. If G39min, G39hr, or G39day=d, C DURPROVVISIT 10 2 =d. If G39min, G39hr, or G39day=r, and none=d,C DURPROVVISIT 10 2 =r. If G39=.L, C DURPROVVISIT 10 2=0. Eligible: 904 Missing: 3,828 Base N: 234 Mean: 1.568 Standard Deviation: 1.926 Median: 1.00

0.02

7.00

Variable Name: R5\_C\_PROVUSE2014\_10\_3

Variable Number: 405

N: 4062

Width: 8

Type: Num

Format: HOWUSE

Label: Usefulness of Services (Type=Clinic/Hosp/MD, third provider)

User Note: Indicates usefulness of services received in 2014 from third

clinic/hospital/MD mentioned.

Construct Specs: If C\_ProvType2014\_10\_3, C\_PROVUSE2014\_10\_3 = corresponding G40.

| VALUE | VLABEL              | FREQUENCY | PERCENT | CUM_PCT |
|-------|---------------------|-----------|---------|---------|
|       | .=LOGICAL SKIP      | 3,983     | 98.06   | 98.06   |
| 1     | 1=VERY USEFUL       | 53        | 1.30    | 99.36   |
| 2     | 2=SOMEWHAT USEFUL   | 21        | 0.52    | 99.88   |
| 3     | 3=NOT VERY USEFUL   | 2         | 0.05    | 99.93   |
| 4     | 4=NOT AT ALL USEFUL | 3         | 0.07    | 100.00  |

Variable Name: R5\_C\_PROVUSE2014\_11\_1

Variable Number: 406

N: 4062

Width: 8

Type: Num

Format: HOWUSE

Label: Usefulness of Services (Type=Rehab, first provider)

User Note: Indicates usefulness of services received in 2014 from first rehabilitation

treatment center mentioned.

Construct Specs: If C\_ProvType2014\_11\_1, C\_PROVUSE2014\_11\_1 = corresponding G40.

| VALUE | VLABEL              | FREQUENCY | PERCENT | CUM_PCT |
|-------|---------------------|-----------|---------|---------|
|       | .=LOGICAL SKIP      | 3,997     | 98.40   | 98.40   |
| .D    | .D=DON'T KNOW       | 1         | 0.02    | 98.42   |
| 1     | 1=VERY USEFUL       | 38        | 0.94    | 99.36   |
| 2     | 2=SOMEWHAT USEFUL   | 19        | 0.47    | 99.83   |
| 3     | 3=NOT VERY USEFUL   | 4         | 0.10    | 99.93   |
| 4     | 4=NOT AT ALL USEFUL | 3         | 0.07    | 100.00  |

Variable Name: R5\_C\_NUMPROVCONT\_12\_1\_PUB

Variable Number: 407

N: 4062

Width: 8

Type: Num

Format: NUMPROVPUB

Label: Number Provider Contacts per Year in 2014 (Type=Other Medical, first

provider) (Public)

User Note: Indicates number provider contacts in 2014 from first other medical or mental

health provider mentioned.

Construct Specs: If C ProvType2014 12 1=1 and corresponding G37=1, and G37 T2014 ne

d or r, C\_NUMPROVCONT\_12\_1 =G37\_T2014. If G37=2, and G37\_Tweek ne d or r, C\_NUMPROVCONT\_12\_1 =12\*(G37\_Tweek\*4.35). If G37=3, and G37\_Tmonthsd or r, C\_NUMPROVCONT\_12\_1 =G37\_Tmonth\*12. Else if G37=d or r, C\_NUMPROVCONT\_12\_1 =G37. If G37\_T2014=d or G37\_Tweek=d or G37\_Tmonths=d, C\_NUMPROVCONT\_12\_1 =d. If G37\_T2014=r or G37\_Tweek=r or G37\_Tmonths=r, and none=d,

C NUMPROVCONT 12 1=r.

Eligible: 4062

Missing: 3,901

Base N: 161

Mean: 59.600

Standard Deviation: 61.415

Median: 24.00

Min: 1.00

Max: 156.00

Variable Name: R5\_C\_PROVUSE2014\_12\_1

Variable Number: 408

N: 4062

Width: 8

Type: Num

Format: HOWUSE

Label: Usefulness of Services (Type=Other Medical, first provider)

User Note: Indicates usefulness of services received in 2014 from first other medical or

mental health mentioned.

Construct Specs: If C\_ProvType2014\_12\_1, C\_PROVUSE2014\_12\_1 = corresponding G40.

| VALUE | VLABEL              | FREQUENCY | PERCENT | CUM_PCT |
|-------|---------------------|-----------|---------|---------|
|       | .=LOGICAL SKIP      | 3,892     | 95.81   | 95.81   |
| 1     | 1=VERY USEFUL       | 124       | 3.05    | 98.87   |
| 2     | 2=SOMEWHAT USEFUL   | 35        | 0.86    | 99.73   |
| 3     | 3=NOT VERY USEFUL   | 7         | 0.17    | 99.90   |
| 4     | 4=NOT AT ALL USEFUL | 4         | 0.10    | 100.00  |

Min:

Max:

Variable Name: R5 C DURPROVVISIT 12 1 PUB Variable Number: 409 N: 4062 Width: 8 Num Type: Format: DURPUB5X Label: Duration 2014 Provider Visit in Hours (Type=Other Medical, first provider) (Public) User Note: Indicates duration of provider visits in 2014 from first other medical or mental health provider mentioned. If C ProvType2014 12 1=1 and corresponding G39=1, Construct Specs: C DURPROVVISIT 12 1=G39min/60. If G39=2, C DURPROVVISIT 12 1=G39hr. If G39=3, C DURPROVVISIT 12 1 =G39day\*8. If G39=4, C DURPROVVISIT 12 1 =888. If G39=d or r, C DURPROVVISIT 12 1=G39. If G39min, G39hr, or G39day=d, C DURPROVVISIT 12 1 =d. If G39min, G39hr, or G39day=r, and none=d,C DURPROVVISIT 12 1 =r. If G39=.L, C DURPROVVISIT 12 1=0. Eligible: 904 Missing: 3,902 Base N: 160 Mean: 1.315 Standard Deviation: 1.183 Median: 1.00

0.03

4.00

Variable Number: 410

N: 4062

Width: 8

Type: Num

Format: OVRHLTH

Label: Health During Past 4 Weeks, Imputed

Universe: (All)

| VALUE | VLABEL      | FREQUENCY | PERCENT | CUM_PCT |
|-------|-------------|-----------|---------|---------|
| 1     | 1=EXCELLENT | 304       | 7.48    | 7.48    |
| 2     | 2=VERY GOOD | 400       | 9.85    | 17.33   |
| 3     | 3=GOOD      | 930       | 22.90   | 40.23   |
| 4     | 4=FAIR      | 1,225     | 30.16   | 70.38   |
| 5     | 5=POOR      | 856       | 21.07   | 91.46   |
| 6     | 6=VERY POOR | 347       | 8.54    | 100.00  |

Variable Number: 411

N: 4062

Width: 8

Type: Num

Format: FRWKHLT

Label: How Much Limited by Phy Probs in Past 4 Wks

Universe: (All)

Question Text: During the past 4 weeks, how much did physical health problems limit

{your/NAME's} usual physical activities (such as walking or climbing

stairs)?

| VALUE | VLABEL                  | FREQUENCY | PERCENT | CUM_PCT |
|-------|-------------------------|-----------|---------|---------|
| .D    | .D=DON'T KNOW           | 22        | 0.54    | 0.54    |
| .P    | .P=PARTIAL              | 1         | 0.02    | 0.57    |
| .R    | .R=REFUSED              | 4         | 0.10    | 0.66    |
| 1     | 1=NOT AT ALL            | 1,000     | 24.62   | 25.28   |
| 2     | 2=VERY LITTLE           | 494       | 12.16   | 37.44   |
| 3     | 3=SOMEWHAT              | 930       | 22.90   | 60.34   |
| 4     | 4=QUITE A LOT           | 1,047     | 25.78   | 86.12   |
| 5     | 5=COULD NOT DO PHYSICAL | 564       | 13.88   | 100.00  |
|       | ACTIVITIES              |           |         |         |

Variable Number: 412

N: 4062

Width: 8

Type: Num

Format: FRWKLT2X

Label: Difficulty Doing Daily Work b/c of Health

Universe: (All)

Question Text: During the past 4 weeks, how much difficulty did {you/NAME} have doing

{your/his/her} daily work, both at home and away from home, because of

{your/his/her} physical health?

| VALUE | VLABEL                    | FREQUENCY | PERCENT | CUM_PCT |
|-------|---------------------------|-----------|---------|---------|
| .D    | .D=DON'T KNOW             | 34        | 0.84    | 0.84    |
| .P    | .P=PARTIAL                | 3         | 0.07    | 0.91    |
| .R    | .R=REFUSED                | 7         | 0.17    | 1.08    |
| 1     | 1=NONE AT ALL             | 949       | 23.36   | 24.45   |
| 2     | 2=A LITTLE BIT            | 559       | 13.76   | 38.21   |
| 3     | 3=SOME                    | 825       | 20.31   | 58.52   |
| 4     | 4=QUITE A LOT             | 1,055     | 25.97   | 84.49   |
| 5     | 5=COULD NOT DO DAILY WORK | 630       | 15.51   | 100.00  |

Variable Number: 413

N: 4062

Width: 8

Type: Num

Format: FRWKLT3X

Label: How Much Bodily Pain in Past 4 Weeks

Universe: (All)

Question Text: How much bodily pain {have you/has NAME} had in the past 4 weeks?

| VALUE | VLABEL        | FREQUENCY | PERCENT | CUM_PCT |
|-------|---------------|-----------|---------|---------|
| .D    | .D=DON'T KNOW | 55        | 1.35    | 1.35    |
| .P    | .P=PARTIAL    | 4         | 0.10    | 1.45    |
| .R    | .R=REFUSED    | 2         | 0.05    | 1.50    |
| 1     | 1=NONE        | 795       | 19.57   | 21.07   |
| 2     | 2=VERY MILD   | 237       | 5.83    | 26.91   |
| 3     | 3=MILD        | 650       | 16.00   | 42.91   |
| 4     | 4=MODERATE    | 991       | 24.40   | 67.31   |
| 5     | 5=SEVERE      | 933       | 22.97   | 90.28   |
| 6     | 6=VERY SEVERE | 395       | 9.72    | 100.00  |

Variable Number: 414

N: 4062

Width: 8

Type: Num

Format: FRWKLT4X

Label: How Much Energy Had During Past 4 Weeks

Universe: (All)

Question Text: During the past 4 weeks, how much energy did {you/NAME} have?

| VALUE | VLABEL        | FREQUENCY | PERCENT | CUM_PCT |
|-------|---------------|-----------|---------|---------|
| .D    | .D=DON'T KNOW | 24        | 0.59    | 0.59    |
| .P    | .P=PARTIAL    | 4         | 0.10    | 0.69    |
| .R    | .R=REFUSED    | 1         | 0.02    | 0.71    |
| 1     | 1=VERY MUCH   | 279       | 6.87    | 7.58    |
| 2     | 2=QUITE A LOT | 517       | 12.73   | 20.31   |
| 3     | 3=SOME        | 1,366     | 33.63   | 53.94   |
| 4     | 4=A LITTLE    | 1,366     | 33.63   | 87.57   |
| 5     | 5=NONE        | 505       | 12.43   | 100.00  |

Variable Number: 415

N: 4062

Width: 8

Type: Num

Format: FRWKLT6X

Label: How Much Phy/Emot Prob Limit Social Activities

Universe: (All)

Question Text: During the past 4 weeks, how much did {your/NAME's} physical health or

emotional problems limit {your/his/her} usual social activities with family or

friends?

| VALUE | VLABEL                           | FREQUENCY | PERCENT | CUM_PCT |
|-------|----------------------------------|-----------|---------|---------|
| .D    | .D=DON'T KNOW                    | 33        | 0.81    | 0.81    |
| .P    | .P=PARTIAL                       | 5         | 0.12    | 0.94    |
| .R    | .R=REFUSED                       | 5         | 0.12    | 1.06    |
| 1     | 1=NOT AT ALL                     | 673       | 16.57   | 17.63   |
| 2     | 2=VERY LITTLE                    | 605       | 14.89   | 32.52   |
| 3     | 3=SOMEWHAT                       | 1,134     | 27.92   | 60.44   |
| 4     | 4=QUITE A LOT                    | 1,022     | 25.16   | 85.60   |
| 5     | 5=COULD NOT DO SOCIAL ACTIVITIES | 585       | 14.40   | 100.00  |

Variable Number: 416

N: 4062

Width: 8

Type: Num

Format: FRWKLT5X

Label: How Much Bothered by Emot Probs in Past 4 Weeks

Universe: (All)

Question Text: During the past 4 weeks, how much {have you/has NAME} been bothered by

emotional problems (such as feeling anxious, depressed or irritable)?

| VALUE | VLABEL        | FREQUENCY | PERCENT | CUM_PCT |
|-------|---------------|-----------|---------|---------|
| .D    | .D=DON'T KNOW | 35        | 0.86    | 0.86    |
| .P    | .P=PARTIAL    | 7         | 0.17    | 1.03    |
| .R    | .R=REFUSED    | 4         | 0.10    | 1.13    |
| 1     | 1=NOT AT ALL  | 707       | 17.41   | 18.54   |
| 2     | 2=SLIGHTLY    | 748       | 18.41   | 36.95   |
| 3     | 3=MODERATELY  | 816       | 20.09   | 57.04   |
| 4     | 4=QUITE A LOT | 1,035     | 25.48   | 82.52   |
| 5     | 5=EXTREMELY   | 710       | 17.48   | 100.00  |
|       |               |           |         |         |

Variable Number: 417

N: 4062

Width: 8

Type: Num

Format: FRWKLT7X

Label: How Much Emot Probs Keep From Work

Universe: (All)

| VALUE | VLABEL                          | FREQUENCY | PERCENT | CUM_PCT |
|-------|---------------------------------|-----------|---------|---------|
| .D    | .D=DON'T KNOW                   | 27        | 0.66    | 0.66    |
| .P    | .P=PARTIAL                      | 9         | 0.22    | 0.89    |
| .R    | .R=REFUSED                      | 7         | 0.17    | 1.06    |
| 1     | 1=NOT AT ALL                    | 909       | 22.38   | 23.44   |
| 2     | 2=VERY LITTLE                   | 576       | 14.18   | 37.62   |
| 3     | 3=SOMEWHAT                      | 1,100     | 27.08   | 64.70   |
| 4     | 4=QUITE A LOT                   | 1,017     | 25.04   | 89.73   |
| 5     | 5=COULD NOT DO DAILY ACTIVITIES | 417       | 10.27   | 100.00  |

Variable Number: 418

N: 4062

Width: 8

Type: Num

Format: NOWHLT

Label: Rate Health in General Now, Imputed

Universe: (All)

| VALUE | VLABEL                | FREQUENCY | PERCENT | CUM_PCT |
|-------|-----------------------|-----------|---------|---------|
| 1     | 1=MUCH BETTER NOW     | 285       | 7.02    | 7.02    |
| 2     | 2=SOMEWHAT BETTER NOW | 533       | 13.12   | 20.14   |
| 3     | 3=ABOUT THE SAME      | 1,992     | 49.04   | 69.18   |
| 4     | 4=SOMEWHAT WORSE NOW  | 858       | 21.12   | 90.30   |
| 5     | 5=MUCH WORSE NOW      | 394       | 9.70    | 100.00  |

Variable Number: 419

N: 4062

Width: 8

Type: Num

Format: YESNO

Label: Take Meds for Physical Conditions

Universe: (All)

Question Text: {Do you/Does NAME} take any prescription medications for any ongoing

physical health conditions?

| VALUE | VLABEL        | FREQUENCY | PERCENT | CUM_PCT |
|-------|---------------|-----------|---------|---------|
| .D    | .D=DON'T KNOW | 22        | 0.54    | 0.54    |
| .P    | .P=PARTIAL    | 13        | 0.32    | 0.86    |
| .R    | .R=REFUSED    | 4         | 0.10    | 0.96    |
| 0     | 0=NO          | 1,214     | 29.89   | 30.85   |
| 1     | 1=YES         | 2,809     | 69.15   | 100.00  |

Variable Number: 420

N: 4062

Width: 8

Type: Num

Format: YESNO

Label: Take Meds for Mental Conditions

Universe: (All)

Question Text: {Do you/Does NAME} take any prescription medications for any ongoing

mental or emotional conditions?

| VALUE | VLABEL        | FREQUENCY | PERCENT | CUM_PCT |
|-------|---------------|-----------|---------|---------|
| .D    | .D=DON'T KNOW | 24        | 0.59    | 0.59    |
| .P    | .P=PARTIAL    | 13        | 0.32    | 0.91    |
| .R    | .R=REFUSED    | 6         | 0.15    | 1.06    |
| 0     | 0=NO          | 1,985     | 48.87   | 49.93   |
| 1     | 1=YES         | 2,034     | 50.07   | 100.00  |

Variable Number: 421

N: 4062

Width: 8

Type: Num

Format: YESNO

Label: Recvd Treatment for Health Conds at Dr. Office

Universe: (All)

Question Text: Since this month last year, {have you/has NAME} received any treatment for

a mental or emotional condition at a hospital, clinic, or doctor's office?

| VLABEL        | FREQUENCY                                | PERCENT  | CUM_PCT   |
|---------------|--|--|---|
| .D=DON'T KNOW | 31                                       | 0.76   | 0.76  |
| .P=PARTIAL    | 14                                       | 0.34   | 1.11  |
| .R=REFUSED    | 7  | 0.17   | 1.28  |
| 0=NO          | 2,627                                    | 64.67  | 65.95   |
| 1=YES         | 1,383                                    | 34.05  | 100.00  |
|               | .D=DON'T KNOW .P=PARTIAL .R=REFUSED 0=NO | .D=DON'T KNOW       31         .P=PARTIAL       14         .R=REFUSED       7         0=NO       2,627 | .D=DON'T KNOW       31       0.76         .P=PARTIAL       14       0.34         .R=REFUSED       7       0.17         0=NO       2,627       64.67 |

Variable Name: R5\_I17B\_I

Variable Number: 422

N: 4062

Width: 8

Type: Num

Format: YESNO

Label: Difficulty Seeing with Glasses / Contact Lenses, Imputed

Universe: (All)

| VALUE | VLABEL | FREQUENCY | PERCENT | CUM_PCT |
|-------|--------|-----------|---------|---------|
| 0     | 0=NO   | 3,297     | 81.17   | 81.17   |
| 1     | 1=YES  | 765       | 18.83   | 100.00  |

Variable Number: 423

N: 4062

Width: 8

Type: Num

Format: YESNO

Label: Use Special Equip b/c of Diff Seeing, Imputed

Universe: (I17b=01,d,r and I18=0,1,d,r)

| VALUE | VLABEL         | FREQUENCY | PERCENT | CUM_PCT |
|-------|----------------|-----------|---------|---------|
|       | .=LOGICAL SKIP | 3,297     | 81.17   | 81.17   |
| 0     | 0=NO           | 643       | 15.83   | 97.00   |
| 1     | 1=YES          | 122       | 3.00    | 100.00  |

Variable Number: 424

N: 4062

Width: 8

Type: Num

Format: YESNO

Label: Difficulty Hearing, Imputed

Universe: (All)

| VALUE | VLABEL | FREQUENCY | PERCENT | CUM_PCT |
|-------|--------|-----------|---------|---------|
| 0     | 0=NO   | 3,584     | 88.23   | 88.23   |
| 1     | 1=YES  | 478       | 11.77   | 100.00  |

Variable Name: R5\_I22\_I

Variable Number: 425

N: 4062

Width: 8

Type: Num

Format: YESNO

Label: Able to Hear Normal Conversation, Imputed

Universe: (I21=01, d, or r)

| VALUE | VLABEL         | FREQUENCY | PERCENT | CUM_PCT |
|-------|----------------|-----------|---------|---------|
|       | .=LOGICAL SKIP | 3,584     | 88.23   | 88.23   |
| 0     | 0=NO           | 141       | 3.47    | 91.70   |
| 1     | 1=YES          | 337       | 8.30    | 100.00  |

Variable Name: R5\_I23\_I

Variable Number: 426

N: 4062

Width: 8

Type: Num

Format: YESNO

Label: Use Special Devices b/c of Diff Hearing, Imputed

Universe: (I21=01, d, or r)

| VALUE | VLABEL         | FREQUENCY | PERCENT | CUM_PCT |
|-------|----------------|-----------|---------|---------|
|       | .=LOGICAL SKIP | 3,584     | 88.23   | 88.23   |
| 0     | 0=NO           | 323       | 7.95    | 96.18   |
| 1     | 1=YES          | 155       | 3.82    | 100.00  |

Variable Name: R5\_I25\_I

Variable Number: 427

N: 4062

Width: 8

Type: Num

Format: YESNO

Label: Difficulty Having Speech Understood, Imputed

Universe: (All)

| VALUE | VLABEL | FREQUENCY | PERCENT | CUM_PCT |
|-------|--------|-----------|---------|---------|
| 0     | 0=NO   | 2,899     | 71.37   | 71.37   |
| 1     | 1=YES  | 1,163     | 28.63   | 100.00  |

Variable Name: R5\_I26\_I

Variable Number: 428

N: 4062

Width: 8

Type: Num

Format: YESNO

Label: Able to Have Speech Understood At All, Imputed

Universe: (I25=01, d, or r)

| VALUE | VLABEL         | FREQUENCY | PERCENT | CUM_PCT |
|-------|----------------|-----------|---------|---------|
|       | .=LOGICAL SKIP | 2,899     | 71.37   | 71.37   |
| 0     | 0=NO           | 225       | 5.54    | 76.91   |
| 1     | 1=YES          | 938       | 23.09   | 100.00  |

Variable Name: R5\_I27\_I

Variable Number: 429

N: 4062

Width: 8

Type: Num

Format: YESNO

Label: Use Devices b/c of Difficulty Speaking, Imputed

Universe: (I25=01, d, or r)

| VALUE | VLABEL         | FREQUENCY | PERCENT | CUM_PCT |
|-------|----------------|-----------|---------|---------|
|       | .=LOGICAL SKIP | 2,899     | 71.37   | 71.37   |
| 0     | 0=NO           | 1,134     | 27.92   | 99.29   |
| 1     | 1=YES          | 29        | 0.71    | 100.00  |

Variable Name: R5\_I29\_I

Variable Number: 430

N: 4062

Width: 8

Type: Num

Format: YESNO

Label: Diff Walking Without Assistance, Imputed

Universe: (All)

| VALUE | VLABEL | FREQUENCY | PERCENT | CUM_PCT |
|-------|--------|-----------|---------|---------|
| 0     | 0=NO   | 1,920     | 47.27   | 47.27   |
| 1     | 1=YES  | 2,142     | 52.73   | 100.00  |

Variable Name: R5\_I30\_I

Variable Number: 431

N: 4062

Width: 8

Type: Num

Format: YESNO

Label: Able to Walk Quarter Mile At All, Imputed

Universe: (I29=01, d, or r)

| VALUE | VLABEL         | FREQUENCY | PERCENT | CUM_PCT |
|-------|----------------|-----------|---------|---------|
|       | .=LOGICAL SKIP | 1,920     | 47.27   | 47.27   |
| 0     | 0=NO           | 561       | 13.81   | 61.08   |
| 1     | 1=YES          | 1,581     | 38.92   | 100.00  |

Variable Name: R5\_I31\_I

Variable Number: 432

N: 4062

Width: 8

Type: Num

Format: YESNO

Label: Use Special Equip b/c of Diff Walking, Imputed

Universe: (I29=01, d, or r)

| VALUE | VLABEL         | FREQUENCY | PERCENT | CUM_PCT |
|-------|----------------|-----------|---------|---------|
|       | .=LOGICAL SKIP | 1,920     | 47.27   | 47.27   |
| 0     | 0=NO           | 953       | 23.46   | 70.73   |
| 1     | 1=YES          | 1,189     | 29.27   | 100.00  |

Variable Name: R5\_I32\_1

Variable Number: 433

N: 4062

Width: 8

Type: Num

Format: EQPMNT5X

Label: Use Braces/Crutches b/c of Diff Walking

Universe: (I29=01, d, or r and I31=01)

Question Text: What devices, equipment, or other types of assistance {do you/does NAME}

use? {Do you/Does NAME} use braces, crutches, cane or a walker?

| VALUE | VLABEL                                 | FREQUENCY | PERCENT | CUM_PCT |
|-------|--|-----------|---------|---------|
|       | .=LOGICAL SKIP                         | 2,862     | 70.46   | 70.46   |
| .P    | .P=PARTIAL                             | 17        | 0.42    | 70.88   |
| .R    | .R=REFUSED                             | 1         | 0.02    | 70.90   |
| 0     | 0=NO                                   | 238       | 5.86    | 76.76   |
| 1     | 1=BRACES, CRUTCHES, CANE, OR<br>WALKER | 944       | 23.24   | 100.00  |

Variable Name: R5\_I32\_2

Variable Number: 434

N: 4062

Width: 8

Type: Num

Format: EQPMNT5X

Label: Use Wheelchair b/c of Diff Walking

Universe: (I29=01, d, or r and I31=01)

Question Text: What devices, equipment, or other types of assistance {do you/does NAME}

use? {Do you/Does NAME} use a wheelchair or scooter?

| VALUE | VLABEL                  | FREQUENCY | PERCENT | CUM_PCT |
|-------|-------------------------|-----------|---------|---------|
|       | .=LOGICAL SKIP          | 2,862     | 70.46   | 70.46   |
| .P    | .P=PARTIAL              | 17        | 0.42    | 70.88   |
| .R    | .R=REFUSED              | 1         | 0.02    | 70.90   |
| 0     | 0=NO                    | 770       | 18.96   | 89.86   |
| 2     | 2=WHEELCHAIR OR SCOOTER | 412       | 10.14   | 100.00  |

Variable Name: R5\_I34\_I

Variable Number: 435

N: 4062

Width: 8

Type: Num

Format: YESNO

Label: Able to Climb 10 Steps At All, Imputed

Universe: (I33=01, d, or r)

| VALUE | VLABEL         | FREQUENCY | PERCENT | CUM_PCT |
|-------|----------------|-----------|---------|---------|
|       | .=LOGICAL SKIP | 1,920     | 47.27   | 47.27   |
| 0     | 0=NO           | 627       | 15.44   | 62.70   |
| 1     | 1=YES          | 1,515     | 37.30   | 100.00  |

Variable Name: R5\_I35\_I

Variable Number: 436

N: 4062

Width: 8

Type: Num

Format: YESNO

Label: Difficulty Lifting and Carrying 10 lbs, Imputed

Universe: (All)

| VALUE | VLABEL | FREQUENCY | PERCENT | CUM_PCT |
|-------|--------|-----------|---------|---------|
| 0     | 0=NO   | 2,167     | 53.35   | 53.35   |
| 1     | 1=YES  | 1,895     | 46.65   | 100.00  |

Variable Name: R5\_I36\_I

Variable Number: 437

N: 4062

Width: 8

Type: Num

Format: YESNO

Label: Able to Lift or Carry 10 lbs At All, Imputed

Universe: (I35=01, d, or r)

| VALUE | VLABEL         | FREQUENCY | PERCENT | CUM_PCT |
|-------|----------------|-----------|---------|---------|
|       | .=LOGICAL SKIP | 2,167     | 53.35   | 53.35   |
| 0     | 0=NO           | 1,039     | 25.58   | 78.93   |
| 1     | 1=YES          | 856       | 21.07   | 100.00  |

Variable Name: R5\_I37\_I

Variable Number: 438

N: 4062

Width: 8

Type: Num

Format: YESNO

Label: Difficulty Using Hands or Fingers, Imputed

Universe: (All)

| VALUE | VLABEL | FREQUENCY | PERCENT | CUM_PCT |
|-------|--------|-----------|---------|---------|
| 0     | 0=NO   | 2,972     | 73.17   | 73.17   |
| 1     | 1=YES  | 1,090     | 26.83   | 100.00  |

Variable Name: R5\_I38\_I

Variable Number: 439

N: 4062

Width: 8

Type: Num

Format: YESNO

Label: Able to Use Hands or Fingers At All, Imputed

Universe: (I37=01, d, or r)

| VALUE | VLABEL         | FREQUENCY | PERCENT | CUM_PCT |
|-------|----------------|-----------|---------|---------|
|       | .=LOGICAL SKIP | 2,972     | 73.17   | 73.17   |
| 0     | 0=NO           | 130       | 3.20    | 76.37   |
| 1     | 1=YES          | 960       | 23.63   | 100.00  |

Variable Name: R5\_I39\_I

Variable Number: 440

N: 4062

Width: 8

Type: Num

Format: YESNO

Label: Difficulty Reaching Over Head, Imputed

Universe: (All)

| VALUE | VLABEL | FREQUENCY | PERCENT | CUM_PCT |
|-------|--------|-----------|---------|---------|
| 0     | 0=NO   | 2,924     | 71.98   | 71.98   |
| 1     | 1=YES  | 1,138     | 28.02   | 100.00  |

Variable Name: R5\_I40\_I

Variable Number: 441

N: 4062

Width: 8

Type: Num

Format: YESNO

Label: Able to Reach Over Head At All, Imputed

Universe: (I39=01, d, or r)

| VALUE | VLABEL         | FREQUENCY | PERCENT | CUM_PCT |
|-------|----------------|-----------|---------|---------|
|       | .=LOGICAL SKIP | 2,924     | 71.98   | 71.98   |
| 0     | 0=NO           | 292       | 7.19    | 79.17   |
| 1     | 1=YES          | 846       | 20.83   | 100.00  |

Variable Name: R5\_I41\_I

Variable Number: 442

N: 4062

Width: 8

Type: Num

Format: YESNO

Label: Difficulty Standing, Imputed

Universe: (All)

| VALUE | VLABEL | FREQUENCY | PERCENT | CUM_PCT |
|-------|--------|-----------|---------|---------|
| 0     | 0=NO   | 1,609     | 39.61   | 39.61   |
| 1     | 1=YES  | 2,453     | 60.39   | 100.00  |

Variable Name: R5\_I42\_I

Variable Number: 443

N: 4062

Width: 8

Type: Num

Format: YESNO

Label: Able to Stand At All, Imputed

Universe: (I42=01, d, or r)

| VALUE | VLABEL         | FREQUENCY | PERCENT | CUM_PCT |
|-------|----------------|-----------|---------|---------|
|       | .=LOGICAL SKIP | 1,609     | 39.61   | 39.61   |
| 0     | 0=NO           | 263       | 6.47    | 46.09   |
| 1     | 1=YES          | 2,190     | 53.91   | 100.00  |

Variable Name: R5\_I43\_I

Variable Number: 444

N: 4062

Width: 8

Type: Num

Format: YESNO

Label: Difficulty Stooping, Imputed

Universe: (All)

| VALUE | VLABEL | FREQUENCY | PERCENT | CUM_PCT |
|-------|--------|-----------|---------|---------|
| 0     | 0=NO   | 1,683     | 41.43   | 41.43   |
| 1     | 1=YES  | 2,379     | 58.57   | 100.00  |

Variable Name: R5\_I44\_I

Variable Number: 445

N: 4062

Width: 8

Type: Num

Format: YESNO

Label: Able to Stoop At All, Imputed

Universe: (I43=01, d, or r)

| VALUE | VLABEL         | FREQUENCY | PERCENT | CUM_PCT |
|-------|----------------|-----------|---------|---------|
|       | .=LOGICAL SKIP | 1,683     | 41.43   | 41.43   |
| 0     | 0=NO           | 884       | 21.76   | 63.20   |
| 1     | 1=YES          | 1,495     | 36.80   | 100.00  |

Variable Name: R5\_I45\_I

Variable Number: 446

N: 4062

Width: 8

Type: Num

Format: YESNO

Label: Difficulty Getting Around Inside Home, Imputed

Universe: (All)

| VALUE | VLABEL | FREQUENCY | PERCENT | CUM_PCT |
|-------|--------|-----------|---------|---------|
| 0     | 0=NO   | 3,402     | 83.75   | 83.75   |
| 1     | 1=YES  | 660       | 16.25   | 100.00  |

Variable Name: R5\_I46\_I

Variable Number: 447

N: 4062

Width: 8

Type: Num

Format: YESNO

Label: Need Help To Get Around Inside Home, Imputed

Universe: (I45=01, d, or r)

| VALUE | VLABEL         | FREQUENCY | PERCENT | CUM_PCT |
|-------|----------------|-----------|---------|---------|
|       | .=LOGICAL SKIP | 3,402     | 83.75   | 83.75   |
| 0     | 0=NO           | 314       | 7.73    | 91.48   |
| 1     | 1=YES          | 346       | 8.52    | 100.00  |

Variable Name: R5\_I47\_I

Variable Number: 448

N: 4062

Width: 8

Type: Num

Format: YESNO

Label: Difficulty Getting Around Outside Home, Imputed

Universe: (All)

| VALUE | VLABEL | FREQUENCY | PERCENT | CUM_PCT |
|-------|--------|-----------|---------|---------|
| 0     | 0=NO   | 1,769     | 43.55   | 43.55   |
| 1     | 1=YES  | 2,293     | 56.45   | 100.00  |

Variable Name: R5\_I48\_I

Variable Number: 449

N: 4062

Width: 8

Type: Num

Format: YESNO

Label: Need Help To Get Around Outside Home, Imputed

Universe: (I47=01, d, or r)

| VALUE | VLABEL         | FREQUENCY | PERCENT | CUM_PCT |
|-------|----------------|-----------|---------|---------|
|       | .=LOGICAL SKIP | 1,769     | 43.55   | 43.55   |
| 0     | 0=NO           | 635       | 15.63   | 59.18   |
| 1     | 1=YES          | 1,658     | 40.82   | 100.00  |

Variable Name: R5\_I49\_I

Variable Number: 450

N: 4062

Width: 8

Type: Num

Format: YESNO

Label: Difficulty Getting Into/Out of Bed, Imputed

Universe: (All)

| VALUE | VLABEL | FREQUENCY | PERCENT | CUM_PCT |
|-------|--------|-----------|---------|---------|
| 0     | 0=NO   | 2,950     | 72.62   | 72.62   |
| 1     | 1=YES  | 1,112     | 27.38   | 100.00  |

Variable Name: R5\_I50\_I

Variable Number: 451

N: 4062

Width: 8

Type: Num

Format: YESNO

Label: Need Help Getting Into/Out of Bed, Imputed

Universe: (I49=01, d, or r)

| VALUE | VLABEL         | FREQUENCY | PERCENT | CUM_PCT |
|-------|----------------|-----------|---------|---------|
|       | .=LOGICAL SKIP | 2,950     | 72.62   | 72.62   |
| 0     | 0=NO           | 532       | 13.10   | 85.72   |
| 1     | 1=YES          | 580       | 14.28   | 100.00  |

Variable Name: R5\_I51\_I

Variable Number: 452

N: 4062

Width: 8

Type: Num

Format: YESNO

Label: Difficulty Bathing or Dressing, Imputed

Universe: (All)

| VALUE | VLABEL | FREQUENCY | PERCENT | CUM_PCT |
|-------|--------|-----------|---------|---------|
| 0     | 0=NO   | 2,972     | 73.17   | 73.17   |
| 1     | 1=YES  | 1,090     | 26.83   | 100.00  |

Variable Name: R5\_I52\_I

Variable Number: 453

N: 4062

Width: 8

Type: Num

Format: YESNO

Label: Need Help To Bathe or Dress, Imputed

Universe: (I51=01, d, or r)

| VALUE | VLABEL         | FREQUENCY | PERCENT | CUM_PCT |
|-------|----------------|-----------|---------|---------|
|       | .=LOGICAL SKIP | 2,972     | 73.17   | 73.17   |
| 0     | 0=NO           | 297       | 7.31    | 80.48   |
| 1     | 1=YES          | 793       | 19.52   | 100.00  |

Variable Name: R5\_I53\_I

Variable Number: 454

N: 4062

Width: 8

Type: Num

Format: YESNO

Label: Difficulty Shopping, Imputed

Universe: (All)

| VALUE | VLABEL | FREQUENCY | PERCENT | CUM_PCT |
|-------|--------|-----------|---------|---------|
| 0     | 0=NO   | 2,588     | 63.71   | 63.71   |
| 1     | 1=YES  | 1,474     | 36.29   | 100.00  |

Variable Name: R5\_I54\_I

Variable Number: 455

N: 4062

Width: 8

Type: Num

Format: YESNO

Label: Need Help to Shop, Imputed

Universe: (I53=01, d, or r)

| VALUE | VLABEL         | FREQUENCY | PERCENT | CUM_PCT |
|-------|----------------|-----------|---------|---------|
|       | .=LOGICAL SKIP | 2,588     | 63.71   | 63.71   |
| 0     | 0=NO           | 107       | 2.63    | 66.35   |
| 1     | 1=YES          | 1,367     | 33.65   | 100.00  |

Variable Name: R5\_I55\_I

Variable Number: 456

N: 4062

Width: 8

Type: Num

Format: YESNO

Label: Difficulty Preparing Own Meals, Imputed

Universe: (All)

| VALUE | VLABEL | FREQUENCY | PERCENT | CUM_PCT |
|-------|--------|-----------|---------|---------|
| 0     | 0=NO   | 2,486     | 61.20   | 61.20   |
| 1     | 1=YES  | 1,576     | 38.80   | 100.00  |

Variable Name: R5\_I56\_I

Variable Number: 457

N: 4062

Width: 8

Type: Num

Format: YESNO

Label: Need Help to Prepare Meals, Imputed

Universe: (I55=01, d, or r)

| VALUE | VLABEL         | FREQUENCY | PERCENT | CUM_PCT |
|-------|----------------|-----------|---------|---------|
|       | .=LOGICAL SKIP | 2,486     | 61.20   | 61.20   |
| 0     | 0=NO           | 120       | 2.95    | 64.16   |
| 1     | 1=YES          | 1,456     | 35.84   | 100.00  |

Variable Name: R5\_I57\_I

Variable Number: 458

N: 4062

Width: 8

Type: Num

Format: YESNO

Label: Difficulty Eating, Imputed

Universe: (All)

| VALUE | VLABEL | FREQUENCY | PERCENT | CUM_PCT |
|-------|--------|-----------|---------|---------|
| 0     | 0=NO   | 3,526     | 86.80   | 86.80   |
| 1     | 1=YES  | 536       | 13.20   | 100.00  |

Variable Name: R5\_I58\_I

Variable Number: 459

N: 4062

Width: 8

Type: Num

Format: YESNO

Label: Need Help To Eat, Imputed

Universe: (I57=01, d, or r)

| VALUE | VLABEL         | FREQUENCY | PERCENT | CUM_PCT |
|-------|----------------|-----------|---------|---------|
|       | .=LOGICAL SKIP | 3,526     | 86.80   | 86.80   |
| 0     | 0=NO           | 336       | 8.27    | 95.08   |
| 1     | 1=YES          | 200       | 4.92    | 100.00  |

Variable Name: R5\_I59\_I

Variable Number: 460

N: 4062

Width: 8

Type: Num

Format: YESNO

Label: Trouble Concentrating, Imputed

Universe: (All)

| VALUE | VLABEL | FREQUENCY | PERCENT | CUM_PCT |
|-------|--------|-----------|---------|---------|
| 0     | 0=NO   | 1,182     | 29.10   | 29.10   |
| 1     | 1=YES  | 2,880     | 70.90   | 100.00  |

Variable Name: R5\_I60\_I

Variable Number: 461

N: 4062

Width: 8

Type: Num

Format: YESNO

Label: Trouble Coping with Stress, Imputed

Universe: (All)

| VALUE | VLABEL | FREQUENCY | PERCENT | CUM_PCT |
|-------|--------|-----------|---------|---------|
| 0     | 0=NO   | 1,622     | 39.93   | 39.93   |
| 1     | 1=YES  | 2,440     | 60.07   | 100.00  |

Variable Name: R5\_I61\_I

Variable Number: 462

N: 4062

Width: 8

Type: Num

Format: YESNO

Label: Trouble getting Along With People, Imputed

Universe: (All)

| VALUE | VLABEL | FREQUENCY | PERCENT | CUM_PCT |
|-------|--------|-----------|---------|---------|
| 0     | 0=NO   | 2,588     | 63.71   | 63.71   |
| 1     | 1=YES  | 1,474     | 36.29   | 100.00  |

Variable Name: R5\_C\_EQUIPFUNCLIM\_I

Variable Number: 463

N: 4062

Width: 4

Type: Num

Format: YESNO

Label: Uses Equip/Device for Functional/Sensory Limitation, Imputed

| VALUE | VLABEL | FREQUENCY | PERCENT | CUM_PCT |
|-------|--------|-----------|---------|---------|
| 0     | 0=NO   | 2,695     | 66.35   | 66.35   |
| 1     | 1=YES  | 1,367     | 33.65   | 100.00  |

Variable Name: R5\_C\_PCS8TOT\_I

Variable Number: 464

N: 4062

Width: 8

Type: Num

Format: DR

Label: SF8 Physical Summary Score, Imputed

Eligible: 4062

Missing: 0

Base N: 4,062

Mean: 38.880

Standard Deviation: 12.378

Median: 37.79

Min: 9.46

Max: 68.17

Variable Name: R5\_C\_MCS8TOT\_I

Variable Number: 465

N: 4062

Width: 8

Type: Num

Format: DR

Label: SF8 Mental Summary Score, Imputed

Eligible: 4062

Missing: 0

Base N: 4,062

Mean: 38.508

Standard Deviation: 13.048

Median: 38.58

Min: 6.13

Max: 69.24

Variable Name: R5\_CAGESCORE\_INDICATOR\_I

Variable Number: 466

N: 4062

Width: 8

Type: Num

Format: CAGEIND

Label: CAGE Alcohol Score, Imputed

| VALUE | VLABEL   | FREQUENCY | PERCENT | CUM_PCT |
|-------|--|-----------|---------|---------|
| 0     | 0=No Sign of Alcohol Prob (sum of I62-<br>I65 < or = 1), | 3,888     | 95.72   | 95.72   |
| 1     | 1=Potential Alcohol Prob (sum of I62-I65 > or = 2)       | 174       | 4.28    | 100.00  |

Variable Number: 467

N: 4062

Width: 8

Type: Num

Format: YESNO

Label: No Current Health Insurance

Universe: (J7=00)

Question Text: It appears that {you do/NAME does} not currently have any health insurance

coverage to help pay for services from hospitals, doctors, and other health

professionals. Is that correct?

| VALUE | VLABEL         | FREQUENCY | PERCENT | CUM_PCT |
|-------|----------------|-----------|---------|---------|
|       | .=LOGICAL SKIP | 3,817     | 93.97   | 93.97   |
| .D    | .D=DON'T KNOW  | 12        | 0.30    | 94.26   |
| .Р    | .P=PARTIAL     | 30        | 0.74    | 95.00   |
| .R    | .R=REFUSED     | 1         | 0.02    | 95.03   |
| 0     | 0=NO           | 84        | 2.07    | 97.10   |
| 1     | 1=YES          | 118       | 2.90    | 100.00  |

Variable Number: 468

N: 4062

Width: 8

Type: Num

Format: YESNO

Label: Covered by a Health Insurance in 2014

Universe: (All)

Question Text: Now, I'd like you to think back to 2014. In 2014, {were you/was NAME}

covered by any type of health insurance?

| VALUE | VLABEL        | FREQUENCY | PERCENT | CUM_PCT |
|-------|---------------|-----------|---------|---------|
| .D    | .D=DON'T KNOW | 40        | 0.98    | 0.98    |
| .P    | .P=PARTIAL    | 31        | 0.76    | 1.75    |
| .R    | .R=REFUSED    | 3         | 0.07    | 1.82    |
| 0     | 0=NO          | 405       | 9.97    | 11.79   |
| 1     | 1=YES         | 3,583     | 88.21   | 100.00  |

Variable Number: 469

N: 4062

Width: 8

Type: Num

Format: INSRNC2X

Label: Had Medicaid in 2014

Universe: (J10=01)

Question Text: Did {you/NAME} have Medicaid?

| VALUE | VLABEL         | FREQUENCY | PERCENT | CUM_PCT |
|-------|----------------|-----------|---------|---------|
|       | .=LOGICAL SKIP | 448       | 11.03   | 11.03   |
| .D    | .D=DON'T KNOW  | 55        | 1.35    | 12.38   |
| .P    | .P=PARTIAL     | 31        | 0.76    | 13.15   |
| .R    | .R=REFUSED     | 2         | 0.05    | 13.20   |
| 0     | 0=NO           | 1,263     | 31.09   | 44.29   |
| 1     | 1=MEDICAID     | 2,263     | 55.71   | 100.00  |

Variable Number: 470

N: 4062

Width: 8

Type: Num

Format: INSRNC2X

Label: Had Medicare in 2014

Universe: (J10=01)

Question Text: Did {you/NAME} have Medicare?

| VALUE | VLABEL         | FREQUENCY | PERCENT | CUM_PCT |
|-------|----------------|-----------|---------|---------|
|       | .=LOGICAL SKIP | 448       | 11.03   | 11.03   |
| .D    | .D=DON'T KNOW  | 55        | 1.35    | 12.38   |
| .P    | .P=PARTIAL     | 31        | 0.76    | 13.15   |
| .R    | .R=REFUSED     | 2         | 0.05    | 13.20   |
| 0     | 0=NO           | 1,537     | 37.84   | 51.03   |
| 2     | 2=MEDICARE     | 1,989     | 48.97   | 100.00  |

Variable Number: 471

N: 4062

Width: 8

Type: Num

Format: INSRNC2X

Label: Had Private Insur Thru Employer in 2014

Universe: (J10=01)

Question Text: Did {you/NAME} have private insurance through your own employer?

| VALUE | VLABEL                                      | FREQUENCY | PERCENT | CUM_PCT |
|-------|---|-----------|---------|---------|
|       | .=LOGICAL SKIP                              | 448       | 11.03   | 11.03   |
| .D    | .D=DON'T KNOW                               | 55        | 1.35    | 12.38   |
| .P    | .P=PARTIAL                                  | 31        | 0.76    | 13.15   |
| .R    | .R=REFUSED                                  | 2         | 0.05    | 13.20   |
| 0     | 0=NO  | 3,433     | 84.52   | 97.71   |
| 7     | 7=PRIVATE INSURANCE THROUGH<br>OWN EMPLOYER | 93        | 2.29    | 100.00  |

Variable Number: 472

N: 4062

Width: 8

Type: Num

Format: INSRNC2X

Label: Had Private Insur Thru Spouse/Partner/Parent in 2014

Universe: (J10=01)

Question Text: Did {you/NAME} have private insurance through your

spouse/partner/parent?

| VALUE | VLABEL   | FREQUENCY | PERCENT | CUM_PCT |
|-------|--|-----------|---------|---------|
|       | .=LOGICAL SKIP                                       | 448       | 11.03   | 11.03   |
| .D    | .D=DON'T KNOW  | 55        | 1.35    | 12.38   |
| .P    | .P=PARTIAL   | 31        | 0.76    | 13.15   |
| .R    | .R=REFUSED   | 2         | 0.05    | 13.20   |
| 0     | 0=NO   | 3,144     | 77.40   | 90.60   |
| 8     | 8=PRIVATE INSURANCE THROUGH<br>SPOUSE/PARTNER/PARENT | 382       | 9.40    | 100.00  |

Variable Number: 473

N: 4062

Width: 8

Type: Num

Format: INSRNC2X

Label: Had Insurance Paid by SP/Family in 2014

Universe: (J10=01)

Question Text: Did {you/NAME} have private insurance paid by yourself or your family?

| VALUE | VLABEL                                  | FREQUENCY | PERCENT | CUM_PCT |
|-------|---|-----------|---------|---------|
|       | .=LOGICAL SKIP                          | 448       | 11.03   | 11.03   |
| .D    | .D=DON'T KNOW                           | 55        | 1.35    | 12.38   |
| .P    | .P=PARTIAL                              | 31        | 0.76    | 13.15   |
| .R    | .R=REFUSED                              | 2         | 0.05    | 13.20   |
| 0     | 0=NO                                    | 3,420     | 84.19   | 97.39   |
| 9     | 9=PRIVATE INSURANCE PAID BY SELF/FAMILY | 106       | 2.61    | 100.00  |

Variable Name: R5\_J11\_10\_PUB

Variable Number: 474

N: 4062

Width: 8

Type: Num

Format: INSRNC2X

Label: Had other health coverage in 2014 (Public)

Universe: (J10=01)

Question Text: Did {you/NAME} have some other insurance plan?

User Note: Grouped J11\_3, 4, 5, and 6 with 10 (other) for PUF.

Construct Specs: If J11\_3=3 or J11\_4 = 4 or, J11\_5 = 5 or J11\_6 = 6 or J11\_20 = 10 then

J11\_20\_PUB = 10. Else J11\_20\_PUB = J11\_20.

| VALUE | VLABEL         | FREQUENCY | PERCENT | CUM_PCT |
|-------|----------------|-----------|---------|---------|
|       | .=LOGICAL SKIP | 448       | 11.03   | 11.03   |
| .D    | .D=DON'T KNOW  | 55        | 1.35    | 12.38   |
| .P    | .P=PARTIAL     | 31        | 0.76    | 13.15   |
| .R    | .R=REFUSED     | 2         | 0.05    | 13.20   |
| 0     | 0=NO           | 3,248     | 79.96   | 93.16   |
| 10    | 10=OTHER PLAN  | 278       | 6.84    | 100.00  |

Variable Name: R5\_C\_CURMEDICARE

Variable Number: 475

N: 4062

Width: 4

Type: Num

Format: YESNO

Label: Currently Covered by Medicare

User Note: Currently covered by Medicare. Based on response to J1 or J9\_2.

Construct Specs: If J1=1 or J9\_2=2, C\_CurMedicare=1. If J1=d and J8=1, d, or .L, or J1=0

and J8=0 and J9\_2=d, C\_CurMedicare=d. If J1= r and J8=1 or .L , or J1=0 and J8=0 and J9 2= r, and none of J1, J8, or J9 2=d, C CurMedicare=r. If

J1, J8, and J9\_2=.P, C\_CurMedicare=.P.

| VALUE | VLABEL         | FREQUENCY | PERCENT | CUM_PCT |
|-------|----------------|-----------|---------|---------|
|       | .=LOGICAL SKIP | 3         | 0.07    | 0.07    |
| .D    | .D=DON'T KNOW  | 121       | 2.98    | 3.05    |
| .P    | .P=PARTIAL     | 30        | 0.74    | 3.79    |
| .R    | .R=REFUSED     | 1         | 0.02    | 3.82    |
| 0     | 0=NO           | 1,208     | 29.74   | 33.55   |
| 1     | 1=YES          | 2,699     | 66.45   | 100.00  |

Variable Name: R5\_C\_CURMEDICAID

Variable Number: 476

N: 4062

Width: 4

Type: Num

Format: YESNO

Label: Currently Covered by Medicaid

User Note: Currently covered by Medicaid. Based on response to J2 or J9\_1.

Construct Specs: If J2=1 or J9\_1=1, C\_CurMedicaid=1. If J2=d and J8=1, d, or .L, or J2=0

and J8=0 and J9\_2=d, C\_CurMedicare=d. If J2=r and J8=1, r, or .L , or J2=0 and J8=0 and J9\_2=r, and none of J2, J8, or J9\_2=d, C\_CurMedicare=r. If J2,

J8, and J9\_1=.P, C\_CurMedicaid=.P.

| VALUE | VLABEL         | FREQUENCY | PERCENT | CUM_PCT |
|-------|----------------|-----------|---------|---------|
|       | .=LOGICAL SKIP | 3         | 0.07    | 0.07    |
| .D    | .D=DON'T KNOW  | 154       | 3.79    | 3.87    |
| .P    | .P=PARTIAL     | 30        | 0.74    | 4.60    |
| .R    | .R=REFUSED     | 2         | 0.05    | 4.65    |
| 0     | 0=NO           | 1,279     | 31.49   | 36.14   |
| 1     | 1=YES          | 2,594     | 63.86   | 100.00  |

Variable Name: R5\_C\_CURMILINSUR

Variable Number: 477

N: 4062

Width: 4

Type: Num

Format: YESNO

Label: Currently Covered by Military Insurance

User Note: Currently covered by military insurance. Based on response to J4 or J9\_3.

Construct Specs: If J4=1 or J9\_3=3, then C\_CurMilInsur=1. If both J4=d and J8=1, d, or .L or

J4=0 and J9\_3=d, C\_CurMilInsur=d. If both J4=r and J8=1, r, or .L or J4=0 and J9 3= r, and none of J4, J8, or J9 3=d, C CurMilInsur=r. If J4, J8, and

J9\_3=.P, C\_CurMilInsur=.P.

| VALUE | VLABEL        | FREQUENCY | PERCENT | CUM_PCT |
|-------|---------------|-----------|---------|---------|
| .D    | .D=DON'T KNOW | 31        | 0.76    | 0.76    |
| .P    | .P=PARTIAL    | 30        | 0.74    | 1.50    |
| .R    | .R=REFUSED    | 1         | 0.02    | 1.53    |
| 0     | 0=NO          | 3,850     | 94.78   | 96.31   |
| 1     | 1=YES         | 150       | 3.69    | 100.00  |

Variable Name: R5 C CURPRIVEMP

Variable Number: 478

N: 4062

Width: 4

Type: Num

Format: YESNO

Label: Currently Covered by Priv Insurance Thru Employer

User Note: Currently covered by private insurance through own employer. Based on

response to J6 or J9\_7.

Construct Specs: If J6=1 or J9\_7=7, C\_CurPriv=1. If ((J5=d or J6=d) and J8=.L, 1, or d) or

((J5=0 or J6=d) and J9\_7= d), C\_CurPrivEmp=d. If ((J5=r or J6=r) and J8=.L, 1, or r) or ((J5=0 or J6=r) and J9\_7= r)), and none of J5, J6, J8, or J9\_7=d, C\_CurPrivEmp=r. If J5, J6, or J9\_7=.P, C\_CurPrivEmp=.P.

| VALUE | VLABEL         | FREQUENCY | PERCENT | CUM_PCT |
|-------|----------------|-----------|---------|---------|
| •     | .=LOGICAL SKIP | 10        | 0.25    | 0.25    |
| .D    | .D=DON'T KNOW  | 76        | 1.87    | 2.12    |
| .P    | .P=PARTIAL     | 30        | 0.74    | 2.86    |
| .R    | .R=REFUSED     | 3         | 0.07    | 2.93    |
| 0     | 0=NO           | 3,871     | 95.30   | 98.23   |
| 1     | 1=YES          | 72        | 1.77    | 100.00  |

Variable Name: R5\_C\_CURPRIVSP

Variable Number: 479

N: 4062

Width: 4

Type: Num

Format: YESNO

Label: Currently Covered by Priv Insurance thru Spouse

User Note: Currently covered by private insurance through spouse/partner/parent. Based

on response to J6 or J9\_8.

Construct Specs: If J6=2 or J9 8=8, C CurPrivSp=1. If ((J5=d or J6=d) and J8=.L, 1, or d) or

((J5=0 or J6=d) and J9\_8= d), C\_CurPrivSp=d. If ((J5=r or J6=r) and J8=.L, 1, or r) or ((J5=0 or J6=r) and J9\_8= r), and none of J5, J6, J8, or J9\_8=d,

C\_CurPrivSp=r. If J5, J6, or J9\_8=.P, C\_CurPrivSp=.P.

| VALUE | VLABEL         | FREQUENCY | PERCENT | CUM_PCT |
|-------|----------------|-----------|---------|---------|
| •     | .=LOGICAL SKIP | 9         | 0.22    | 0.22    |
| .D    | .D=DON'T KNOW  | 76        | 1.87    | 2.09    |
| .P    | .P=PARTIAL     | 30        | 0.74    | 2.83    |
| .R    | .R=REFUSED     | 3         | 0.07    | 2.90    |
| 0     | 0=NO           | 3,595     | 88.50   | 91.41   |
| 1     | 1=YES          | 349       | 8.59    | 100.00  |

Variable Name: R5\_C\_CURPRIVSELF

Variable Number: 480

N: 4062

Width: 4

Type: Num

Format: YESNO

Label: Currently Covered by Priv Insurance Thru Self

User Note: Currently covered by private insurance paid for by self/family. Based on

response to J6 or J9 9.

Construct Specs: If J6=3 or J9\_9=9, C\_CurPrivSelf=1. If ((J5=d or J6=d) and J8=.L, 1, or d)

or ((J5=0 or J6=d) and J9\_7=d), C\_CurPrivEmp=d. If ((J5=r or J6=r) and J8=.L, 1, or r) or ((J5=0 or J6=r) and J9\_7=r)), and none of J5, J6, J8, or J9\_7=d, C\_CurPrivSelf=r. If J5, J6, or J9\_7=.P, C\_CurPrivEmp=.P.

| VALUE | VLABEL         | FREQUENCY | PERCENT | CUM_PCT |
|-------|----------------|-----------|---------|---------|
|       | .=LOGICAL SKIP | 9         | 0.22    | 0.22    |
| .D    | .D=DON'T KNOW  | 76        | 1.87    | 2.09    |
| .P    | .P=PARTIAL     | 30        | 0.74    | 2.83    |
| .R    | .R=REFUSED     | 3         | 0.07    | 2.90    |
| 0     | 0=NO           | 3,817     | 93.97   | 96.87   |
| 1     | 1=YES          | 127       | 3.13    | 100.00  |

Variable Name: R5\_C\_CUROTHERINSUR

Variable Number: 481

N: 4062

Width: 4

Type: Num

Format: YESNO

Label: Currently Covered by Other Insurance

User Note: Currently covered by other plan. Coded "yes" if report coverage associated

with Indian Health Service, Medi-Gap, State program, or other plan.

Construct Specs: If J9 4=4 or J9 5=5 or J9 6=6 or J9 10=10, C CurOtherInsur=1. If J9 4=d

or J9\_5=d or J9\_6=d or J9\_10=d, or J8=d, C\_CurOtherInsur=d. If J9\_4=r or J9\_5=r or J9\_6=r or J9\_10=r, or J8=r, and none of J9\_4, J9\_5, J9\_6, J9\_10, or J8=d, C\_CurOtherInsur=r. If J9\_4=.P or J9\_5=.P or J9\_6=.P or J9\_10=.P,

C CurOtherInsur=.P. If J8=1 then C CurOtherInsur=0.

| VALUE | VLABEL         | FREQUENCY | PERCENT | CUM_PCT |
|-------|----------------|-----------|---------|---------|
|       | .=LOGICAL SKIP | 10        | 0.25    | 0.25    |
| .D    | .D=DON'T KNOW  | 27        | 0.66    | 0.91    |
| .P    | .P=PARTIAL     | 30        | 0.74    | 1.65    |
| .R    | .R=REFUSED     | 1         | 0.02    | 1.67    |
| 0     | 0=NO           | 3,964     | 97.59   | 99.26   |
| 1     | 1=YES          | 30        | 0.74    | 100.00  |
|       |                |           |         |         |

Variable Name: R5\_C\_CURNOINSUR

Variable Number: 482

N: 4062

Width: 4

Type: Num

Format: NOINSUR

Label: Currently No Insurance

User Note: Currently not covered by any insurance. Coded "yes" if J8=1 or no insurance

coverage mentioned in J9.

Construct Specs: If J8=1 or (J9 1=0 and J9 2=0 and J9 3=0 and J9 4=0 and J9 5=0 and

J9\_6=0 and J9\_7=0 and J9\_8=0 and J9\_9=0 and J9\_10=0) then

C\_CurNoInsur=1. Else if J9\_1 orJ9\_2 or J9\_3 or J9\_4 or J9\_5 or J9\_6 or J9\_7 or J9\_8 or J9\_9 or J9\_10 or J8=d or r, then C\_CurNoInsur=2; If J8=.P,

C CurNonInsur=.P.

| VALUE | VLABEL         | FREQUENCY | PERCENT | CUM_PCT |
|-------|----------------|-----------|---------|---------|
|       | .=LOGICAL SKIP | 10        | 0.25    | 0.25    |
| .P    | .P=PARTIAL     | 30        | 0.74    | 0.98    |
| 0     | 0=NO           | 3,876     | 95.42   | 96.41   |
| 1     | 1=NO INSURANCE | 118       | 2.90    | 99.31   |
| 2     | 2=UNKNOWN      | 28        | 0.69    | 100.00  |

Variable Name: R5\_INCSOURCE1\_PUB

Variable Number: 483

N: 4062

Width: 8

Type: Num

Format: YESNO

Label: Recvd Inc from Priv Dis, Work Comp, or Unemploy Last Month (Public)

User Note: Indicates sources received income from last month. K4, K6, and K14

grouped for PUF.

Construct Specs: If K6 a=1 or K6 b=1 or K6 e=1 then IncSource1 PUB=1. Else

 $IncSource 1\_PUB = 0.$ 

If  $K6\_c=1$  or  $K6\_d=1$ , then  $IncSource2\_PUB=1$ . Else  $IncSource2\_PUB=0$ .

If K6 f=1, then IncSource3 PUB=1. Else IncSource3 PUB=0.

If K6 g=1 or K6 h=1, then IncSource4 PUB =1. Else IncSource4 PUB = 0.

If K11 = 1, thenIncSource5 PUB = 1. Else IncSource5 PUB = 0.

If K14\_2=1 or K14\_2 =1 or K14\_3=1 or K14\_4 =1, then IncSource6\_PUB = 1. Else IncSource6\_PUB = 0. If K4 =1 then IncSource7\_PUB =1. Else

IncSource7 PUB=0.

| VALUE | VLABEL | FREQUENCY | PERCENT | CUM_PCT |
|-------|--------|-----------|---------|---------|
| 0     | 0=NO   | 3,964     | 97.59   | 97.59   |
| 1     | 1=YES  | 98        | 2.41    | 100.00  |

Variable Name: R5\_INCSOURCE2\_PUB

Variable Number: 484

N: 4062

Width: 8

Type: Num

Format: YESNO

Label: Recvd Inc from Vet Ben or Public Assis Last Month (Public)

User Note: Indicates sources received income from last month. K4, K6, and K14

grouped for PUF.

Construct Specs: See IncSource1\_PUB.

| VALUE | VLABEL | FREQUENCY | PERCENT | CUM_PCT |
|-------|--------|-----------|---------|---------|
| 0     | 0=NO   | 3,846     | 94.68   | 94.68   |
| 1     | 1=YES  | 216       | 5.32    | 100.00  |

Variable Name: R5\_INCSOURCE3\_PUB

Variable Number: 485

N: 4062

Width: 8

Type: Num

Format: YESNO

Label: Recvd Inc from Priv Pension Last Month (Public)

User Note: Indicates sources received income from last month. K4, K6, and K14

grouped for PUF.

Construct Specs: See IncSource1\_PUB.

| VALUE | VLABEL | FREQUENCY | PERCENT | CUM_PCT |
|-------|--------|-----------|---------|---------|
| 0     | 0=NO   | 3,958     | 97.44   | 97.44   |
| 1     | 1=YES  | 104       | 2.56    | 100.00  |

Variable Name: R5\_INCSOURCE4\_PUB

Variable Number: 486

N: 4062

Width: 8

Type: Num

Format: YESNO

Label: Recvd Inc from Other on Reg or Non-Reg Basis Last Month (Public)

User Note: Indicates sources received income from last month. K4, K6, and K14

grouped for PUF.

Construct Specs: See IncSource1\_PUB.

| VALUE | VLABEL | FREQUENCY | PERCENT | CUM_PCT |
|-------|--------|-----------|---------|---------|
| 0     | 0=NO   | 3,942     | 97.05   | 97.05   |
| 1     | 1=YES  | 120       | 2.95    | 100.00  |

Variable Name: R5\_INCSOURCE5\_PUB

Variable Number: 487

N: 4062

Width: 8

Type: Num

Format: YESNO

Label: Recvd Inc from Food Stamps Last Month (Public)

User Note: Indicates sources received income from last month. K4, K6, and K14

grouped for PUF.

Construct Specs: See IncSource1\_PUB.

| VALUE | VLABEL | FREQUENCY | PERCENT | CUM_PCT |
|-------|--------|-----------|---------|---------|
| 0     | 0=NO   | 2,455     | 60.44   | 60.44   |
| 1     | 1=YES  | 1,607     | 39.56   | 100.00  |

Variable Name: R5\_INCSOURCE6\_PUB

Variable Number: 488

N: 4062

Width: 8

Type: Num

Format: YESNO

Label: Recvd Housing, Energy, Food, or Other Gov Assis Last Month (Public)

User Note: Indicates sources received income from last month. K4, K6, and K14

grouped for PUF.

Construct Specs: See IncSource1\_PUB.

| VALUE | VLABEL | FREQUENCY | PERCENT | CUM_PCT |
|-------|--------|-----------|---------|---------|
| 0     | 0=NO   | 3,845     | 94.66   | 94.66   |
| 1     | 1=YES  | 217       | 5.34    | 100.00  |

Variable Name: R5\_INCSOURCE7\_PUB

Variable Number: 489

N: 4062

Width: 8

Type: Num

Format: YESNO

Label: Recvd Inc From Social Security Last Month (Public)

User Note: Indicates sources received income from last month. K4, K6, and K14

grouped for PUF.

Construct Specs: See IncSource1\_PUB.

| VALUE | VLABEL | FREQUENCY | PERCENT | CUM_PCT |
|-------|--------|-----------|---------|---------|
| 0     | 0=NO   | 258       | 6.35    | 6.35    |
| 1     | 1=YES  | 3,804     | 93.65   | 100.00  |

Variable Name: R5\_C\_LSTMNTHPAY\_PUB

Variable Number: 490

N: 4062

Width: 8

Type: Num

Format: NUM2003X

Label: Last Month Pay, Pre-Tax (Public)

User Note: Last month pay (pre-tax). Based on K3 (logical zero coded if K3=.L). Top

coded at 1,800 for PUF. Average top coded value is 2,936.

Construct Specs: If K3=.P, C\_LstmnthPay=P. If K3=.L, C\_LstmnthPay=0. Else,

C LstMnthPay=k3.

Eligible: 4062

Missing: 122

Base N: 3,940

Mean: 69.709

Standard Deviation: 310.536

Median: 0.00

Min: 0.00

Max: 2,936.00

| Variable Name: | R5_C_TOTGOVCASHBEN_PUB |
|----------------|------------------------|
|                |                        |

Variable Number: 491

N: 4062

Width: 8

Type: Num

Format: TOP17CD

Label: Total Government Cash Benefits Recvd (Public)

User Note: Top coded at 4,200 for PUF. Average top coded value is 5,140. From SSA

administrative records.

Construct Specs: TotGovCashBen=C\_AmtVetBen\_i+C\_AmtPubAssis\_i+N\_TotSSbenLastMnt

h.

Eligible: 445

Missing: 0

Base N: 4,062

Mean: 960.953

Standard Deviation: 625.240

Median: 750.00

Min: 0.00

Max: 5,140.00

| Variable Name: | R5 C TOTNONO | CASHBEN PUB |
|----------------|--------------|-------------|
|                |              | <u>-</u>    |

Variable Number: 492

N: 4062

Width: 8

Type: Num

Format: TOP18CD

Label: Total Non-Cash Benefits Recvd (Public)

User Note: Top coded at 230 for PUF.

Construct Specs: C\_TotNonCashBen=C\_AmtFoodStamp+C\_AmtOthGov. If

C\_AmtFoodStamp or C\_AmtOthGov=d, C\_TotNonCashBen=d. If

C AmtFoodStamp or C AmtOthGov=r, and neither=d,

C\_TotNonCashBen=r. If C\_AmtFoodStamp or C\_AmtOthGov=.P,

 $C_{-}$ TotNonCashBen= .P.

Eligible: 4062

Missing: 250

Base N: 3,812

Mean: 60.160

Standard Deviation: 87.235

Median: 0.00

Min: 0.00

Max: 230.00

Variable Number: 493

N: 4062

Width: 8

Type: Num

Format: ETHNCTY

Label: Ethnic Background, Imputed

| VALUE | VLABEL                   | FREQUENCY | PERCENT | CUM_PCT |
|-------|--------------------------|-----------|---------|---------|
| 1     | 1=HISPANIC OR LATINO     | 458       | 11.28   | 11.28   |
| 2     | 2=NOT HISPANIC OR LATINO | 3,604     | 88.72   | 100.00  |

Variable Name: R5\_L3\_I\_PUB

Variable Number: 494

N: 4062

Width: 8

Type: Num

Format: GRADEP

Label: Highest Year/Grade Finished in School (Public)

Universe: (All)

Question Text: What is the highest year or grade {you/NAME} finished in school?

User Note: Grouped as: 1=Did not complete HS or GED; 2=HS or equivalent; 3=Some

college (1-3 years); 4=4-year degree or higher; 5=Other for PUF.

Construct Specs: if L3 i=1 then L3 i PUB = 1. Else if L3 i=2,3, or 4 then L3 i PUB = 2.

Else if  $L3_i=5$  or 6, then  $L3_i_PUB = 3$ . Else if  $L3_i=7.8$ , or 9, then

 $L3_i_PUB = 4$ . Else if  $L3_i_PUB = 5$ .

| VALUE | VLABEL                       | FREQUENCY | PERCENT | CUM_PCT |
|-------|------------------------------|-----------|---------|---------|
| 1     | 1=Did not complete HS or GED | 959       | 23.61   | 23.61   |
| 2     | 2=HS or equivalent           | 1,937     | 47.69   | 71.29   |
| 3     | 3=Some college (1-3 years)   | 771       | 18.98   | 90.28   |
| 4     | 4=4-year degree or higher    | 223       | 5.49    | 95.77   |
| 5     | 5=Other                      | 172       | 4.23    | 100.00  |

Variable Name: R5 L4 PUB

Variable Number: 495

N: 4062

Width: 8

Type: Num

Format: GRADEP

Label: Highest Year/Grade Finished in School, Father (Public)

Universe: (All)

Question Text: What is the highest year or grade {your/NAME s} father finished in school?

User Note: Grouped as: 1=Did not complete HS or GED; 2=HS or equivalent; 3=Some

college (1-3 years); 4=4-year degree or higher; 5=Other for PUF.

Construct Specs: if L4=1 then L4 PUB = 1. Else if L4 = 2,3, or 4 then L4 PUB = 2. Else if

L4=5 or 6, then  $L4\_PUB=3$ . Else if L4=7.8, or 9, then  $L4\_PUB=4$ . Else

if L4 = 10 or 11, then  $L4_PUB = 5$ .

| VALUE | VLABEL                       | FREQUENCY | PERCENT | CUM_PCT |
|-------|------------------------------|-----------|---------|---------|
| .D    | .D=DON'T KNOW                | 1,445     | 35.57   | 35.57   |
| .P    | .P=PARTIAL                   | 37        | 0.91    | 36.48   |
| .R    | .R=REFUSED                   | 9         | 0.22    | 36.71   |
| 1     | 1=Did not complete HS or GED | 749       | 18.44   | 55.15   |
| 2     | 2=HS or equivalent           | 1,065     | 26.22   | 81.36   |
| 3     | 3=Some college (1-3 years)   | 305       | 7.51    | 88.87   |
| 4     | 4=4-year degree or higher    | 418       | 10.29   | 99.16   |
| 5     | 5=Other                      | 34        | 0.84    | 100.00  |

Variable Name: R5 L5 PUB

Variable Number: 496

N: 4062

Width: 8

Type: Num

Format: GRADEP

Label: Highest Year/Grade Finished in School, Mother (Public)

Universe: (All)

Question Text: What is the highest year or grade {your/NAME s} mother finished in school?

User Note: Grouped as: 1=Did not complete HS or GED; 2=HS or equivalent; 3=Some

college (1-3 years); 4=4-year degree or higher; 5=Other for PUF.

Construct Specs: if L5=1 then L5 PUB = 1. Else if L5 = 2,3, or 4 then L5 PUB = 2. Else if

L5=5 or 6, then  $L5\_PUB=3$ . Else if L5=7,8, or 9, then  $L5\_PUB=4$ . Else if

 $L5 = 10 \text{ or } 11, \text{ then } L5\_PUB = 5.$ 

| VALUE | VLABEL                       | FREQUENCY | PERCENT | CUM_PCT |
|-------|------------------------------|-----------|---------|---------|
| .D    | .D=DON'T KNOW                | 873       | 21.49   | 21.49   |
| .P    | .P=PARTIAL                   | 37        | 0.91    | 22.40   |
| .R    | .R=REFUSED                   | 11        | 0.27    | 22.67   |
| 1     | 1=Did not complete HS or GED | 791       | 19.47   | 42.15   |
| 2     | 2=HS or equivalent           | 1,420     | 34.96   | 77.10   |
| 3     | 3=Some college (1-3 years)   | 476       | 11.72   | 88.82   |
| 4     | 4=4-year degree or higher    | 432       | 10.64   | 99.46   |
| 5     | 5=Other                      | 22        | 0.54    | 100.00  |

Variable Name: R5\_L8\_I\_PUB

Variable Number: 497

N: 4062

Width: 8

Type: Num

Format: L8PUB

Label: Marital Status (Public)

Universe: (All)

Question Text: {Are you/Is NAME} now married, widowed, divorced, separated or {have

you/has (he/she)} never been married?

User Note: Grouped as: 1=Married; 2=Other for PUF.

Construct Specs: If L8\_i = 1 then L8\_i\_PUB = 1. If L8\_i gt or = 2 then L8\_i\_PUB = 2.

| VALUE | VLABEL    | FREQUENCY | PERCENT | CUM_PCT |
|-------|-----------|-----------|---------|---------|
| 1     | 1=Married | 778       | 19.15   | 19.15   |
| 2     | 2=Other   | 3,284     | 80.85   | 100.00  |

Variable Name: R5\_L11\_I\_PUB

Variable Number: 498

N: 4062

Width: 8

Type: Num

Format: L11PB

Label: Living Situation (Public)

Universe: (All)

Question Text: Which of the following best describes {your/NAME s} living situation?

User Note: Grouped as 1=Live with parents/spouse/partner, 6=Other for PUF.

Construct Specs: If L11\_i = 2, then L11\_i\_PUB = 2. Else L11\_i\_PUB = 6.

| VALUE | VLABEL                                 | FREQUENCY | PERCENT | CUM_PCT |
|-------|--|-----------|---------|---------|
| 2     | 2=You live with parents/spouse/partner | 2,839     | 69.89   | 69.89   |
| 6     | 6=Other                                | 1,223     | 30.11   | 100.00  |

Variable Name: R5\_L12\_PUB

Variable Number: 499

N: 4062

Width: 8

Type: Num

Format: L12PB

Label: Type of Place Live (Public)

Universe: (All)

Question Text: The next question is about the place {you live/NAME lives}. Is this place a . .

.

User Note: Grouped as 1= Single family home/Mobile home/Regular apartment,

13=Other for PUF.

Construct Specs: If L12 = lt or = 3 then L12\_PUB = 1. Else L12\_PUB = 13.

| VALUE | VLABEL               | FREQUENCY | PERCENT | CUM_PCT |
|-------|----------------------|-----------|---------|---------|
| .D    | .D=DON'T KNOW        | 7         | 0.17    | 0.17    |
| .P    | .P=PARTIAL           | 38        | 0.94    | 1.11    |
| .R    | .R=REFUSED           | 5         | 0.12    | 1.23    |
| 1     | 1=Single family home | 3,711     | 91.36   | 92.59   |
| 13    | 13=Other             | 301       | 7.41    | 100.00  |

Variable Name: R5\_L15

Variable Number: 500

N: 4062

Width: 8

Type: Num

Format: YESNO

Label: Live in Place for People With Disabilities

Universe: (L13=01)

Question Text: Is this place primarily for people with hearing or vision impairments, mental

illness, intellectual disabilities, or developmental disabilities?

| VALUE | VLABEL         | FREQUENCY | PERCENT | CUM_PCT |
|-------|----------------|-----------|---------|---------|
|       | .=LOGICAL SKIP | 3,682     | 90.65   | 90.65   |
| .D    | .D=DON'T KNOW  | 7         | 0.17    | 90.82   |
| .P    | .P=PARTIAL     | 38        | 0.94    | 91.75   |
| 0     | 0=NO           | 136       | 3.35    | 95.10   |
| 1     | 1=YES          | 199       | 4.90    | 100.00  |

Variable Name: R5\_C\_COHAB\_I

Variable Number: 501

N: 4062

Width: 8

Type: Num

Format: YESNO

Label: Cohabitation Status, Imputed

User Note: Indicates that sample member lives with spouse or partner. Based on L8, L9,

and L10.

Construct Specs: If L8 ne .L, C\_Cohab = L10. If L10=.L and L8=1 and L9=0 then

 $C_Cohab=0$ . If L10=.L and L8=1 and L9=1 then  $C_Cohab=1$ .

| VALUE | VLABEL | FREQUENCY | PERCENT | CUM_PCT |
|-------|--------|-----------|---------|---------|
| 0     | 0=NO   | 3,009     | 74.08   | 74.08   |
| 1     | 1=YES  | 1,053     | 25.92   | 100.00  |

Variable Name: R5\_C\_RACE\_I\_PUB

Variable Number: 502

N: 4062

Width: 8

Type: Num

Format: RACEPB

Label: Race, Imputed (Public)

User Note: Grouped as 5=White, 7=Other for PUF.

Construct Specs: If C\_Race\_I = 1, 2, 4, or 6, then C\_Race\_I\_PUB = 7. Else C\_Race\_I\_PUB =

C\_Race\_I.

| VALUE | VLABEL  | FREQUENCY | PERCENT | CUM_PCT |
|-------|---------|-----------|---------|---------|
| 5     | 5=WHITE | 2,635     | 64.87   | 64.87   |
| 7     | 7=OTHER | 1,427     | 35.13   | 100.00  |

Variable Name: R5\_C\_BMI\_CAT\_I

Variable Number: 503

N: 4062

Width: 8

Type: Num

Format: BMICAT

Label: Body Mass Index Categories, Imputation Flag

User Note: Body Mass Index categories. Based on C\_BMI..

Construct Specs: If C\_BMI<18.5, C\_BMIcat=1. If C\_BMI=>18.5 and <25.0, C\_BMIcat=2.

If  $C_BMI = >25.0$  and <30.0,  $C_BMIcat = 3$ . If  $C_BMI = > or = 30.0$ ,

C\_BMIcat=4. If C\_BMI=d or r, C\_BMIcat=C\_BMI.

| VALUE | VLABEL          | FREQUENCY | PERCENT | CUM_PCT |
|-------|-----------------|-----------|---------|---------|
| 1     | 1=Underweight   | 131       | 3.23    | 3.23    |
| 2     | 2=Normal Weight | 1,057     | 26.02   | 29.25   |
| 3     | 3=Overweight    | 1,065     | 26.22   | 55.47   |
| 4     | 4=Obese         | 1,809     | 44.53   | 100.00  |

Variable Name: R5\_C\_HHSIZE\_PUB

Variable Number: 504

N: 4062

Width: 8

Type: Num

Format: HH6SIZE

Label: Household Size (Public)

User Note: Top coded at 6 for PUF.

Construct Specs: If L11\_i=1, C\_Hhsize\_PUB=1. If L11\_i=d, r, or 2, and L16 d or r and L17 d

or r then C\_Hhsize\_PUB=L16+L17. If L11\_i=3, 4, or 5, and L12 < 4,

C\_Hhsize\_PUB=L16+L17. If L11\_i=2, 3, 4, or 5 and L12 > 3,

C\_Hhsize\_PUB=1. If L16=d or L17=d, C\_Hhsize\_PUB=d. Else if L16=r or

L17=r, and none of L16 or L17=d, C\_Hhsize\_PUB=r. If L11\_i=.P,

Hhsize\_PUB=.P. Top code at 6.

Eligible: 4062

Missing: 43

Base N: 4,019

Mean: 2.726

Standard Deviation: 1.529

Median: 2.00

Min: 1.00

Max: 6.00

Max:

Variable Name: R5\_C\_NUMCHILDHH\_PUB Variable Number: 505 N: 4062 Width: 8 Type: Num Format: TOP29P Label: Number of Children in Household (Public) User Note: Top coded at 1 for PUF. Construct Specs: If L17 gt 0, C\_NumOwnChildHH=L19. If L17= .D or .R, C\_NumOwnChildHH=L17. Else, C NumOwnChildHH=0. Top code at 1. Eligible: 4062 Missing: 45 Base N: 4,017 Mean: 0.301 Standard Deviation: 0.459 Median: 0.00 Min: 0.00

1.00

Min:

Max:

Variable Name: R5\_C\_NUMOWNCHILDHH\_PUB Variable Number: 506 N: 4062 Width: 8 Type: Num Format: TOP29P Label: Number of Own Children in Household (Public) User Note: Top coded at 1 for PUF. Construct Specs: If L17 gt 0, C\_NumOwnChildHH\_PUB=L19. If L17= .D or .R, C\_NumOwnChildHH\_PUB=L17. Else, C\_NumOwnChildHH\_PUB=0. Top coded at 1 for PUF. Eligible: 4062 Missing: 84 Base N: 3,978 Mean: 0.183 Standard Deviation: 0.386 Median: 0.00

0.00

1.00

Variable Name: R5\_C\_NUMNONOWNCHILDHH\_PUB

Variable Number: 507

N: 4062

Width: 8

Type: Num

Format: TOP3CD

Label: Number of Non-Own Children in Household (Public)

User Note: Top coded at 3 for PUF.

Construct Specs: C\_NumNonOwnChildHH\_PUB=C\_NumOwnchildhHH\_PUB-

C\_NumChildHH\_PUB. Top coded at 3 for PUF.

Eligible: 4062

Missing: 84

Base N: 3,978

Mean: 0.213

Standard Deviation: 0.622

Median: 0.00

Min: 0.00

Max: 3.00

Min:

Max:

Variable Name: R5\_C\_NUMOWNCHILDOHH\_PUB Variable Number: 508 N: 4062 Width: 8 Type: Num Format: TOP3CD Label: Number of Own Children Outside of Household (Public) User Note: Top coded at 3 for PUF. Construct Specs: If L20=0, C\_NumOwnChildOHH\_PUB=0. If L20=d or r, C\_NumOwnChildOHH\_PUB=L20. If L20=1, C\_NumOwnChildOHH=L21. Top coded at 3 for PUF. Eligible: 4062 Missing: 16 Base N: 4,046 Mean: 0.207 Standard Deviation: 0.631 Median: 0.00

0.00

3.00

Variable Name: R5\_C\_NUMOWNCHILD\_PUB

Variable Number: 509

N: 4062

Width: 8

Type: Num

Format: TOP3CD

Label: Number of Own Children (Public)

User Note: Top coded at 3 for PUF.

Construct Specs: C\_NumOwnChild\_PUB=C\_NumOwnChildhh\_PUB+C\_NumOwnChildOhh

\_PUB.

Eligible: 4062

Missing: 96

Base N: 3,966

Mean: 0.487

Standard Deviation: 0.901

Median: 0.00

Min: 0.00

Max: 3.00

Min:

Max:

Variable Name: R5\_C\_NUMADULTHH\_PUB Variable Number: 510 N: 4062 Width: 8 Type: Num Format: **HHPUB** Label: Number of Adults in Household (Public) User Note: Top coded at 2 for PUF. Construct Specs: If L11\_i=1, C\_Numadulthh\_PUB=1. If L11 gt 01 and L12 lt 4, C\_Numadulthh\_PUB=L16. Else C\_NumadulthhPUB=1. If C\_NumadulthhPUB gt 5,C\_NumadulthhPUB=5. Eligible: 4062 Missing: 35 Base N: 4,027 Mean: 1.683 Standard Deviation: 0.466 Median: 2.00

1.00

2.00

Variable Name: R5 C FEDPOVERTYLEVEL CAT1

Variable Number: 511

N: 4062

Width: 8

Type: Num

Format: POVCAT

Label: Federal Poverty Level Categories, Imputed

User Note: Percent of federal poverty threshold relative to number of people in

household for 2014. Based on Census Bureau 2014 thresholds.

Construct Specs: If C\_HhInc2014, C\_Hhsize, C\_NumChildhh, or C\_Intage= d then

 $C_FedPorvertyLevel = d.$ 

If C\_HhInc2014, C\_Hhsize, C\_NumChildhh, or C\_Intage= r, and none of

C\_HhInc2014, C\_Hhsize,C\_NumChildhh=d, then C\_FedPorvertyLevel = r.

If C\_HhInc2014, C\_Hhsize, or C\_NumChildhh, =.P,

C\_FedPovertyLevel=.P. Else, if C\_Hhsize=1 and OrgSampInfo\_age >= 65

C\_FedPovertyLevel=C\_HhInc2014/9367.

If C\_Hhsize=1 and OrgSampInfo\_age < 65,

C\_FedPovertyLevel=C\_HhInc2014/10160. Else if C\_Hhsize=2 and

C numchildhh pov=0, and OrgSampInfo age >= 65,

C FedPovertyLevel=C HhInc2014/11805. If C Hhsize=2 and

C\_numchildhh\_pov=0, and OrgSampInfo\_age < 65,

C\_FedPovertyLevel=C\_HhInc2014/13078. Else if C\_Hhsize=2

and C\_numchildhh\_pov=1, and OrgSampInfo\_age >= 65,

C FedPovertyLevel=C HhInc2014/13410. If C Hhsize=2

and C numchildhh pov=1, and OrgSampInfo age < 65,

C FedPovertyLevel=C HhInc2014/13461. Else if

C\_Hhsize=3 and C\_numchildhh\_pov=0,

C FedPovertyLevel=C HhInc2014/15277. If C Hhsize=3 and

C numchildhh pov=1, C FedPovertyLevel=C HhInc2014/15720. If

C Hhsize=3 and C numchildhh pov=2,

C FedPovertyLevel=C HhInc2014/15735. Else if C Hhsize=4 and

C numchildhh pov=0,

C FedPovertyLevel=C HhInc2014/20144. If C Hhsize=4 and

C\_numchildhh\_pov=1,

C\_FedPovertyLevel=C\_HhInc2014/20474. If C\_Hhsize=4 and

C numchildhh pov=2,

C FedPovertyLevel=C HhInc2014/19806. If C Hhsize=4 and

C numchildhh pov=3,

C FedPovertyLevel=C HhInc2014/19874. Else if C Hhsize=5 and

C numchildhh pov=0,

- C\_FedPovertyLevel=C\_HhInc2014/24293. If C\_Hhsize=5 and C numchildhh pov=1,
- C FedPovertyLevel=C HhInc2014/24646. If C Hhsize=5 and
- C numchildhh pov=2,
- $C\_FedPovertyLevel = C\_HhInc2014/23891. \ If \ C\_Hhsize = 5 \ and$
- C\_numchildhh\_pov=3,
- C\_FedPovertyLevel=C\_HhInc2014/23307. If C\_Hhsize=5 and
- C numchildhh pov=4,
- C FedPovertyLevel=C HhInc2014/22951. Else if C Hhsize=6 and
- C\_numchildhh\_pov=0,
- C FedPovertyLevel=C\_HhInc2014/27941. If C\_Hhsize=6 and
- C\_numchildhh\_pov=1,
- C FedPovertyLevel=C HhInc2014/28052. If C Hhsize=6 and
- C numchildhh pov=2,
- C\_FedPovertyLevel=C\_HhInc2014/27474. If C\_Hhsize=6 and
- C\_numchildhh\_pov=3,
- C\_FedPovertyLevel=C\_HhInc2014/26920. If C\_Hhsize=6 and
- C numchildhh pov=4,
- C\_FedPovertyLevel=C\_HhInc2014/26096. If C\_Hhsize=6 and
- C numchildhh pov=5,
- C\_FedPovertyLevel=C\_HhInc2014/25608. Else if C\_Hhsize=7 and
- C\_numchildhh\_pov=0,
- C\_FedPovertyLevel=C\_HhInc2014/32150. If C\_Hhsize=7 and
- C\_numchildhh\_pov=1,
- C\_FedPovertyLevel=C\_HhInc2014/32350. If C\_Hhsize=7 and
- C numchildhh pov=2,
- C FedPovertyLevel=C HhInc2014/31658. If C Hhsize=7 and
- C numchildhh pov=3,
- C FedPovertyLevel=C HhInc2014/31176. If C Hhsize=7 and
- C numchildhh pov=4,
- C\_FedPovertyLevel=C\_HhInc2014/30277. If C\_Hhsize=7 and
- C numchildhh\_pov=5,
- C FedPovertyLevel=C HhInc2014/29229. If C Hhsize=7 and
- C numchildhh pov=6,
- C FedPovertyLevel=C HhInc2014/28079. Else if C Hhsize=8 and
- C\_numchildhh\_pov=0,
- C\_FedPovertyLevel=C\_HhInc2014/35957. If C\_Hhsize=8 and
- C\_numchildhh\_pov=1,
- C FedPovertyLevel=C HhInc2014/36274. If C Hhsize=8 and
- C numchildhh pov=2,
- C FedPovertyLevel=C HhInc2014/35621. If C Hhsize=8 and
- C numchildhh pov=3,
- C FedPovertyLevel=C HhInc2014/35049. If C Hhsize=8 and
- C numchildhh pov=4,

C\_FedPovertyLevel=C\_HhInc2014/34237. If C\_Hhsize=8 and C numchildhh pov=5,

C FedPovertyLevel=C HhInc2014/33207. If C Hhsize=8 and

C numchildhh pov=6,

 $C_FedPovertyLevel=C_HhInc2014/32135.$  If  $C_Hhsize=8$  and

C\_numchildhh\_pov=7,

C FedPovertyLevel=C HhInc2014/31862. Else if C Hhsize>=9 and

C\_numchildhh\_pov=0,

C FedPovertyLevel=C HhInc2014/43254. If C Hhsize=>9 and

C numchildhh pov=1,

C FedPovertyLevel=C HhInc2014/43463. If C Hhsize>=9 and

C\_numchildhh\_pov=2,

C FedPovertyLevel=C HhInc2014/42885. If C Hhsize>=9 and

C numchildhh pov=3,

C\_FedPovertyLevel=C\_HhInc2014/42400. If C\_Hhsize>=9 and

C\_numchildhh\_pov=4,

C FedPovertyLevel=C HhInc2014/41603. If C Hhsize>=9 and

C numchildhh pov=5,

C\_FedPovertyLevel=C\_HhInc2014/40507. If C\_Hhsize>=9 and

C numchildhh pov=6,

C FedPovertyLevel=C HhInc2014/39515. If C Hhsize>=9 and

C\_numchildhh\_pov

| VALUE | VLABEL         | FREQUENCY | PERCENT | CUM_PCT |
|-------|----------------|-----------|---------|---------|
| 1     | 1=0-49%        | 750       | 18.46   | 18.46   |
| 2     | 2=50-99%       | 1,481     | 36.46   | 54.92   |
| 3     | 3=100-149%     | 737       | 18.14   | 73.07   |
| 4     | 4=150-199%     | 357       | 8.79    | 81.86   |
| 5     | 5=200-249%     | 184       | 4.53    | 86.39   |
| 6     | 6=250-299%     | 134       | 3.30    | 89.68   |
| 7     | 7=300-399%     | 195       | 4.80    | 94.49   |
| 8     | 8=400-499%     | 115       | 2.83    | 97.32   |
| 9     | 9=500-599%     | 54        | 1.33    | 98.65   |
| 10    | 10=600% and up | 55        | 1.35    | 100.00  |

Variable Name: R5\_C\_HHINC2014\_PUB

Variable Number: 512

N: 4062

Width: 8

Type: Num

Format: HH2003X

Label: 2014 Household Income (Public)

User Note: Top coded at 145,000 for PUF. Average of top coded values is 171,619.

Construct Specs: If L23Ahop=1, C\_HhInc2014=L23Aamt. If L23Ahop=2,

C\_HhInc2014=L23Aamt\*L23b. If L23Ahop=3, and L23Aamt ne d or r, C\_HhInc2014=L23Aamt\*2\*L23b. If L23Ahop=4, and L23Aamt ne d or r, C\_HhInc2014=L23Aamt\*L23b. If L23Ahop=5, and L23Aamt ne d or r,

C HhInc2014=L.

Eligible: 2605

Missing: 1,457

Base N: 2,605

Mean: 25,465.769

Standard Deviation: 26,375.887

Median: 15,900.00

Min: 100.00

Max: 171,619.00

Max:

| Variable Name:      | R5_N_TOTSSBENLASTMNTH_PUB  |
|---------------------|--|
| Variable Number:    | 513  |
| N:                  | 4062   |
| Width:              | 8  |
| Гуре:               | Num  |
| Format:             | TOP28CD  |
| Label:              | Total SSI and SSDI payment last month (Public)   |
| User Note:          | Top coded at 2,900 for PUF. Mean of top coded values is 3,249. From SSA administrative records.  |
| Construct Specs:    | Total SSI and SSDI payments made in the month before interview; includes SSDI dependent benefits. Missing values (representing individuals ineligible for payments) are set to zero. |
| Eligible:           | 4062   |
| Missing:            | 0  |
| Base N:             | 4,062  |
| Mean:               | 912.184  |
| Standard Deviation: | 487.889  |
| Median:             | 750.00   |
| Min:                | 0.00   |

3,249.00

Variable Name: R5\_N\_BENSTATATINT2

Variable Number: 514

N: 4062

Width: 8

Type: Num

Format: BSTATUS

Label: Beneficiary status at Interview, if missing then at samp info used

User Note: From SSA administrative records.

Construct Specs: Beneficiary status at interview equals: 1 (SSI-only) if in SSI current pay or

suspense status and not in SSDI current pay or suspense status; 2 (SSDI only)

if in SSDI current pay or suspense status and not in SSI current pay or suspense status; 3 (concurrent) if in both SSI and SSDI current pay or

suspense status; and 4 (nonbeneficiary) if in neither SSI nor SSDI current pay

or suspense status during the month of interview.

| VALUE | VLABEL                | FREQUENCY | PERCENT | CUM_PCT |
|-------|-----------------------|-----------|---------|---------|
| 1     | 1=SSI ONLY BENEFITS   | 1,445     | 35.57   | 35.57   |
| 2     | 2=SSDI ONLY BENEFITS  | 1,738     | 42.79   | 78.36   |
| 3     | 3=CONCURRENT BENEFITS | 775       | 19.08   | 97.44   |
| 4     | 4=NONBENEFICIARY      | 104       | 2.56    | 100.00  |

| Variable Name:      | R5_N_DEPENLASTMNTH_PUB  |
|---------------------|---|
| Variable Number:    | 515   |
| N:                  | 4062  |
| Width:              | 8   |
| Гуре:               | Num   |
| Format:             | TOP20CD   |
| Label:              | SSDI dependent benefit payment amount last month (Public)   |
| User Note:          | Top coded at 1,000. Mean of topcoded values is 1,235. From SSA administrative records.  |
| Construct Specs:    | Equal to the SSDI dependent benefit paid in the month before interview; missing values (representing individuals ineligible for SSDI dependent payments) are set to zero. |
| Eligible:           | 4062  |
| Missing:            | 0   |
| Base N:             | 4,062   |
| Mean:               | 54.088  |
| Standard Deviation: | 184.225   |
| Median:             | 0.00  |
| Min:                | 0.00  |

1,235.00

Max:

Variable Name: R5\_N\_MTHSEARLENT\_PUB

Variable Number: 516
N: 4062
Width: 8
Type: Num

Format: MNTHG

Label: Months Since Earliest SSI or SSDI Entitlement Date (Public)

User Note: Top coded at 480 for PUF. Average value of top coded values is 504. From SSA administrative

records.

Construct Specs: The number of months from the earliest recorded date of SSI or SSDI eligibility to the interview month. If the earliest date of eligibility is missing or the date available is after the sampling month (June 2014) then the value is set to missing.

Eligible: 4052 Missing: 10 Base N: 4052 Mean: 159.211 Standard Deviation: 108.032 Median: 134.00 Min: 9.00 Max: 504.00

Variable Name: R5\_N\_MTHSRECENT\_PUB

Variable Number: 517
N: 4062
Width: 8
Type: Num

Format: MN2THG

Label: Months Since Start of Most Recent SSI and/or SSDI Spell of Eligibility (Public)

User Note: Bottom coded at 9 and top coded at 460 for PUF. Mean of all top coded values is 480. From

SSA administrative records.

Construct Specs: The number of months from the most recent recorded date of SSI or SSDI eligibility to the interview month. For concurrent beneficiaries, the most recent spell of eligibility is determined by the earlier of the SSI and SSDI eligibility dates. If the most recent date of eligibility is missing or the date available is after the sampling month (June 2014) then the value is set to missing.

Eligible: 3910 Missing: 152 Base N: 3910 Mean: 129.353 Standard Deviation: 93.497 Median: 102.00 Min: 9.00 Max: 480.00

Variable Name: **R5\_N\_PIAATINT\_PUB** 

Variable Number: 518
N: 4062
Width: 8

Type: Num

Format: TOP24CD

Label: Primary Insurance Amount (PIA) (Public)

User Note: Top coded at 2,400 for PUF. Mean of all top coded values is 2,527. From SSA administrative

records.

Construct Specs: SSDI primary insurance amount as of the interview month; missing values are set to zero.

Eligible: 4062

Missing: 0

Base N: 4062

Mean: 689.815

Standard Deviation: 642.950

Median: 730.00

Min: 0.00

Max: 2,527.00

Variable Name: R5\_N\_SSDILASTMNTH\_PUB

Variable Number: 519
N: 4062
Width: 8
Type: Num

Format: YESNO

Label: SSDI payment last month (Public)

User Note: Top coded at 2,200. Mean of all top coded values is 2,362. From SSA administrative records. Construct Specs: SSDI payment in the month before interview; excludes SSDI dependent benefits and suspected retroactive lump sum payments. Missing values (representing individuals ineligible for SSDI payments) are set to zero.

Eligible: 4062
Missing: 0
Base N: 4062
Mean: 580.802

Standard Deviation: 581.035 Median: 560.00

Min: 0.00

Max: 2,362.00

Variable Name: R5\_N\_SSDINOMCR\_ATINT

Variable Number: 520
N: 4062
Width: 8
Type: Num

Label: SSDI no Medicare at Interview
User Note: From SSA administrative records.

YESNO

Construct Specs: Equals 1 if individual is eligible for SSDI but not yet entitled to Medicare at interview; equals

0 otherwise.

Format:

| VALUE | VLABEL | FREQUENCY | PERCENT | CUM_PCT |
|-------|--------|-----------|---------|---------|
| 0     | 0=NO   | 3960      | 97.49   | 97.49   |
| 1     | 1=YES  | 102       | 2.51    | 100     |

Variable Name: R5\_N\_SSILASTMNTH\_PUB

Variable Number: 521
N: 4062
Width: 8
Type: Num

Format: TOP26CD

Label: State and federal SSI payment last month (Public)

User Note: Top coded at 890 for PUF. Mean of all top coded values is 1,023. From SSA administrative

records.

Construct Specs: SSI payment in the month before interview; excludes suspected retroactive lump sum payments.

Missing values (representing individuals ineligible for SSI payments) are set to zero.

Eligible: 4062

Missing: 0

Base N: 4062

Mean: 279.936

Standard Deviation: 335.348

Median: 0.00

Min: 0.00

Max: 1,023.00

Variable Name: R5\_N\_TTWPARTEVER

Variable Number: 522
N: 4062
Width: 8
Type: Num

Format: YESNO

Label: TTW participant ever

User Note: From SSA administrative records.

Construct Specs: Equals 1 if the individual ever participated in the Ticket to Work program as of the interview

 $month; \ equals \ 0 \ otherwise.$ 

| VALUE | VLABEL | FREQUENCY | PERCENT | CUM_PCT |
|-------|--------|-----------|---------|---------|
| 0     | 0=NO   | 3565      | 87.76   | 87.76   |
| 1     | 1=YES  | 497       | 12.24   | 100     |

Variable Name: **R5\_N\_DAC** 

Variable Number: 523
N: 4062
Width: 8
Type: Num

Format: YESNO

Label: Disabled Adult Child

User Note: From SSA administrative records.

Construct Specs: Equals 1 if the individual is eligible for SSDI as a disabled adult child; equals 0 otherwise.

| VALUE | VLABEL | FREQUENCY | PERCENT | CUM_PCT |
|-------|--------|-----------|---------|---------|
| 0     | 0=NO   | 3572      | 87.94   | 87.94   |
| 1     | 1=YES  | 490       | 12.06   | 100     |

Variable Name: **R5\_N\_REPPAYEE** 

Variable Number: 524
N: 4062
Width: 8
Type: Num
Format: YESNO

Label: Representative Payee

User Note: From SSA administrative records.

Construct Specs: Equals 1 if the individual has a representative payee on record; equals 0 otherwise.

| VALUE | VLABEL | FREQUENCY | PERCENT | CUM_PCT |
|-------|--------|-----------|---------|---------|
| 0     | 0=NO   | 2282      | 56.18   | 56.18   |
| 1     | 1=YES  | 1780      | 43.82   | 100     |

Variable Name: R5\_N\_IMP\_PSYCH

Variable Number: 525
N: 4062
Width: 8
Type: Num

Format:

Label: Psychiatric impairment

User Note: From SSA administrative records.

YESNO

Construct Specs: Equals 1 if the individual has a primary or secondary SSA impairment code representing a

psychiatric condition; equals 0 otherwise.

| VALUE | VLABEL | FREQUENCY | PERCENT | CUM_PCT |
|-------|--------|-----------|---------|---------|
| 0     | 0=NO   | 2130      | 52.44   | 52.44   |
| 1     | 1=YES  | 1932      | 47.56   | 100     |

Variable Name: **R5\_N\_IMP\_MUSC** 

Variable Number: 526
N: 4062
Width: 8
Type: Num

Format:

Label: Musculoskeletal impairment

YESNO

User Note: From SSA administrative records.

Construct Specs: Equals 1 if the individual has a primary or secondary SSA impairment code representing a

musculoskeletal condition; equals 0 otherwise.

| VALUE | VLABEL | FREQUENCY | PERCENT | CUM_PCT |
|-------|--------|-----------|---------|---------|
| 0     | 0=NO   | 3340      | 82.23   | 82.23   |
| 1     | 1=YES  | 722       | 17.77   | 100     |

Variable Name: R5\_N\_IMP\_CIRC

Variable Number: 527
N: 4062
Width: 8
Type: Num

Format: YESNO

Label: Circulatory impairment

User Note: From SSA administrative records.

Construct Specs: Equals 1 if the individual has a primary or secondary SSA impairment code representing a

circulatory condition; equals 0 otherwise.

| VALUE | VLABEL | FREQUENCY | PERCENT | CUM_PCT |
|-------|--------|-----------|---------|---------|
| 0     | 0=NO   | 3831      | 94.31   | 94.31   |
| 1     | 1=YES  | 231       | 5.69    | 100     |

Variable Name: **R5\_N\_IMP\_ENDO** 

Variable Number: 528
N: 4062
Width: 8
Type: Num

Format:

Label: Endocrine impairment

User Note: From SSA administrative records.

YESNO

Construct Specs: Equals 1 if the individual has a primary or secondary SSA impairment code representing an

endocrine condition; equals 0 otherwise.

| VALUE | VLABEL | FREQUENCY | PERCENT | CUM_PCT |
|-------|--------|-----------|---------|---------|
| 0     | 0=NO   | 3832      | 94.34   | 94.34   |
| 1     | 1=YES  | 230       | 5.66    | 100     |

Variable Name: **R5\_N\_IMP\_ID** 

Variable Number: 529
N: 4062
Width: 8
Type: Num

Format:

Label: Intellectual disability

User Note: From SSA administrative records.

YESNO

Construct Specs: Equals 1 if the individual has a primary or secondary SSA impairment code representing

intellectual disability; equals 0 otherwise.

| VALUE | VLABEL | FREQUENCY | PERCENT | CUM_PCT |
|-------|--------|-----------|---------|---------|
| 0     | 0=NO   | 3228      | 79.47   | 79.47   |
| 1     | 1=YES  | 834       | 20.53   | 100     |

Variable Name: **R5\_N\_IMP\_NEO** 

Variable Number: 530
N: 4062
Width: 8
Type: Num
Format: YESNO
Label: Neoplasm

User Note: From SSA administrative records.

Construct Specs: Equals 1 if the individual has a primary or secondary SSA impairment code representing a

neoplasm; equals 0 otherwise.

| VALUE | VLABEL | FREQUENCY | PERCENT | CUM_PCT |
|-------|--------|-----------|---------|---------|
| 0     | 0=NO   | 3990      | 98.23   | 98.23   |
| 1     | 1=YES  | 72        | 1.77    | 100     |

Variable Name: R5\_N\_IMP\_NERV

Variable Number: 531
N: 4062
Width: 8
Type: Num

Format: YESNO

Label: Nervous system impairment

User Note: From SSA administrative records.

Construct Specs: Equals 1 if the individual has a primary or secondary SSA impairment code representing a

nervous system condition; equals 0 otherwise.

| VALUE | VLABEL | FREQUENCY | PERCENT | CUM_PCT |
|-------|--------|-----------|---------|---------|
| 0     | 0=NO   | 3646      | 89.76   | 89.76   |
| 1     | 1=YES  | 416       | 10.24   | 100     |

Variable Name: R5\_N\_IMP\_RESP

Variable Number: 532
N: 4062
Width: 8
Type: Num
Format: YESNO

Label: Respiratory impairment

User Note: From SSA administrative records.

Construct Specs: Equals 1 if the individual has a primary or secondary SSA impairment code representing a

respiratory condition; equals 0 otherwise.

| VALUE | VLABEL | FREQUENCY | PERCENT | CUM_PCT |
|-------|--------|-----------|---------|---------|
| 0     | 0=NO   | 3958      | 97.44   | 97.44   |
| 1     | 1=YES  | 104       | 2.56    | 100     |

Variable Name: R5\_N\_IMP\_SENS

Variable Number: 533 N: 4062 Width: 8 Type: Num

Format: YESNO

Label: Sensory impairment

From SSA administrative records. Equals 1 if the individual has a primary or secondary SSA impairment code representing a Construct Specs:

sensory (visual, hearing, or speech) condition; equals 0 otherwise.

Eligible: 4062

User Note:

| VALUE | VLABEL | FREQUENCY | PERCENT | CUM_PCT |
|-------|--------|-----------|---------|---------|
| 0     | 0=NO   | 3873      | 95.35   | 95.35   |
| 1     | 1=YES  | 189       | 4.65    | 100     |

Variable Name: **R5\_N\_IMP\_INJ** 

Variable Number: 534
N: 4062
Width: 8
Type: Num

Format: YESNO

Label: Injury or poisoning

User Note: From SSA administrative records.

Construct Specs: Equals 1 if the individual has a primary or secondary SSA impairment code representing injury

or poisoning; equals 0 otherwise.

| VALUE | VLABEL | FREQUENCY | PERCENT | CUM_PCT |
|-------|--------|-----------|---------|---------|
| 0     | 0=NO   | 3904      | 96.11   | 96.11   |
| 1     | 1=YES  | 158       | 3.89    | 100     |

Variable Name: **R5\_N\_IMP\_OTHER** 

Variable Number: 535
N: 4062
Width: 8
Type: Num
Format: YESNO

Label: Other impairment

User Note: From SSA administrative records.

Construct Specs: Equals 1 if the individual has a primary or secondary SSA impairment code representing a condition other than those encompassed by the other impairment indicator variables (that is, other than circulatory, endocrine, intellectual disability, musculoskeletal, neoplasm, nervous system, psychiatric, respiratory, and sensory); equals 0 otherwise.

| VALUE | VLABEL | FREQUENCY | PERCENT | CUM_PCT |
|-------|--------|-----------|---------|---------|
| 0     | 0=NO   | 3767      | 92.74   | 92.74   |
| 1     | 1=YES  | 295       | 7.26    | 100     |

Variable Name: R5\_N\_IMP\_MISSING

Variable Number: 536
N: 4062
Width: 8
Type: Num

Label: Missing impairment

User Note: From SSA administrative records.


YESNO


Construct Specs: Equals 1 if the individual has no primary or secondary SSA impairment code recorded; equals

0 otherwise.

Format:

| VALUE | VLABEL | FREQUENCY | PERCENT | CUM_PCT |
|-------|--------|-----------|---------|---------|
| 0     | 0=NO   | 3789      | 93.28   | 93.28   |
| 1     | 1=YES  | 273       | 6.72    | 100     |





www.mathematica-mpr.com

Improving public well-being by conducting high quality, objective research and data collection

PRINCETON, NJ = ANN ARBOR, MI = CAMBRIDGE, MA = CHICAGO, IL = OAKLAND, CA = SEATTLE, WA = TUCSON, AZ = WASHINGTON, DC = WOODLAWN, MD

