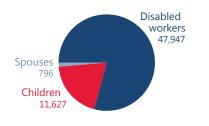


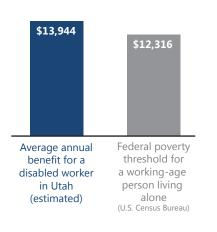
Congressional Statistics: Disability Insurance for December 2014

Utah


Most DI beneficiaries in Utah are disabled workers



Average annual benefits compared to the poverty threshold



Total annual benefits



While Social Security is best known for providing retirement benefits, the program also provides Disability Insurance (DI) protection to workers and their families (spouses, minor children, and disabled adult children).

Number of Disability Insurance beneficiaries in current-payment status, average monthly benefit,

and total monthly benefits, December 2014								
	Number of beneficiaries				Average monthly benefit (dollars)			Total monthly benefits
Congressional district	Total	Disabled workers	Children	Spouses	Disabled workers	Children	Spouses	(millions of dollars)
Utah	60,370	47,947	11,627	796	1,162	330	323	59.8
1 2 3 4	15,602 17,151 12,356 15,261	12,320 13,942 9,508 12,177	3,102 2,980 2,668 2,877	180 229 180 207	1,147 1,144 1,182 1,181	329 318 349 325	313 305 347 332	15.2 17.0 12.2 15.4
All areas ^a	10,931,092	8,954,518	1,827,619	148,955	1,165	349	315	11,120.2

SOURCES: Social Security Administration, Master Beneficiary Record, 100 percent data; and U.S. Postal Service geographic data.

a. Includes beneficiaries in the 50 states, District of Columbia, American Samoa, Guam, Northern Mariana Islands, Puerto Rico, U.S. Virgin Islands, and foreign countries.